

# 2013-2015

Massachusetts Joint Statewide Three-Year Electric and Gas Energy Efficiency Plan September 19, 2012 Submission to EEAC

# nationalgrid



A NiSource Company









Western Massachusetts Electric

The Northeast Utilities System



A UIL HOLDINGS COMPANY



BL CKSTONE GAS COMPANY

Prolog	gue:	1
I. E	EXECUTIVE SUMMARY	6
Α.	Introduction	6
в.	Core Goals for 2013-2015	6
C.	A Retrospective – Past and Current Achievements	8
D.	The Future – Achievements to Come	
1.		
2.		
E.	Significant Updates & Highlights	14
<b>L.</b> 1.		
2.		
3.		
4.	· · · · · · · · · · · · ·	
5.		
6.		
7.		
8.	0 , 0	
9.	. Incorporating RCS in Three-Year Plan	19
10	0. Updates Since July 2, 2012 Draft Plan	20
F.	Overview of the Key Aspects of the Plan	20
1.	. Savings and Core Benefits	20
2.	. Program Budgets	23
3.	. Cost Effectiveness	25
4.	- B	
5.	-0	
6.		
7.		
8.		
9.		
10	0. Conclusion	29
G.	Council Priorities, Sense of the Council, Council Action Plans and Individual Councilor	
	nments	
1.		
2.		
3.		
4. 5.		
_		
II. P	PROCEDURAL BACKGROUND	54
Α.	The Green Communities Act	54
В.	D.P.U. 08-50-A	55
C.	D.P.U. 08-50-В	55
D.	D.P.U. 08-50-C	56
Ε.	D.P.U. 09-116 to D.P.U. 09-128	56

F.	.	D.P.U. 10-106	57
G		D.P.U. 11-120	57
н	•	2010 Annual Reports, D.P.U. 11-63 through D.P.U. 11-73, D.P.U. 11-126;	59
١.		2011 Annual Reports, D.P.U. 12-52 through D.P.U. 12-61, D.P.U. 11-126;	60
J.		2011 Energy Efficiency Mid-Term Modifications, D.P.U. 10-140 through 10-150	61
K		2012 Energy Efficiency Mid-Term Modifications, D.P.U. 11-106 through D.P.U. 11-12	
к. Ш.		IE THREE-YEAR PLAN	
Α		Core Benefits and Cost-Effectiveness	
	1.	Energy and Demand Savings	
	2.	Environmental Benefits	
	3.	Net Benefits and Cost-Effectiveness	
	4.	Gas and Electric Program Integration and Coordinationa. Focus on Seamless Delivery	
	5.	<ul> <li>Ongoing Work of Management Committees</li> <li>Additional Benefits</li> </ul>	
	-		
		<ul> <li>Reduction in Peak Load</li> <li>Economic Development and Job Growth/Retention</li> </ul>	
		i. New England Clean Energy Foundation Study	
		ii. Contribution to Clean Energy Economy	
		Progress towards Green Communities Act Requirements and Goals	
	2.	<ul> <li>a. Experience in Field</li> <li>b. Point 380 Market Characterization</li></ul>	
	6.	Demand Response	
С	_	Funding Sources & Financing Initiatives	
	. 1.	System Benefit Charge (electric only)	
	2.	Forward Capacity Market ("FCM") Proceeds (electric only)	
	3.	Regional Greenhouse Gas Initiative Proceeds (electric only)	
	4.	Energy Efficiency Reconciliation Factor ("EERF") (electric only)	
	5.	Carryover Information	
	6.	Outside Funding Levels	
	7.	Financing Initiatives	
D	. :	Summary of Budgets, Savings, and Benefits	86

1.	. Cost Drivers	87
2.		-
3.		
4.		
5.		
6.	. Gas Statewide Budget, Annual Savings, Lifetime Savings, and Benefits	98
Ε.	Bill Impacts	99
F.	Statewide Programs	99
1.	Strategic Overview of Residential, Low-Income, and C&I Programs and Program Consolidation	99
2.		
3.		
4.		
5.		
6.		
	a. Residential Program & Core Initiative Descriptions b. Residential General Initiatives	
	i. Efficient Neighborhoods+	
	c. Low-Income Program Descriptions	
	d. C&I Program Descriptions	
	e. Codes and Standards	
-		
G.	Pilots & Hard-to-Measure Efforts	
1.		
2.		
Н.	Public Education and Marketing Activities	
1.		
	M&V Results from Massachusetts Umbrella Marketing Evaluation Report (June 19, 2012)	
	1arketing for 2013-2015	
2.	,	
3.	. Schools/Education Program	223
Ι.	Evaluation, Monitoring & Verification	224
1.	. Introduction	224
2.	. EM&V Enhancements	225
3.		-
4.		
5.		
6.		
7.		
8.	. Specific Evaluation and Monitoring Activities for 2013-2015	231
J.	Technical Reference Manual	237
к.	Performance Incentives	238
L.	Cost Recovery	247
1.	Overview	247
	a. Mechanisms Specific to Electric Program Administrators	247
	b. Mechanisms Specific to Gas Program Administrators	247 248
2. 3.	b. Mechanisms Specific to Gas Program Administrators Calculation of EERF	247 248 249

М.	Mid-Term Modifications249
N.	Database Issues
<b>O.</b> 4. 5.	a. CO2 Compliance Costs
<b>P.</b> 1. 2. 3.	All Cost-Effective Energy Efficiency and GHG Emissions Reductions
Q.	On The Horizon: Next Steps Between Now and October 31, 2012259
R.	An Integrated NSTAR Electric /WMECo Three-Year Energy Efficiency Plan
IV.	APPENDICES
Α.	D.P.U. 08-50 Tables
В.	Traditional Bill Impacts for each Program Administrator264
с.	State by State Comparison of Energy Efficiency Savings Requirements
D.	Counselor Comment Matrix266
Ε.	Report on Appreciative Inquiry Summit
F.	Glossary
G.	Maps of Service Areas
н.	Unique Service Area Presentations273
١.	Sample Marketing Materials274
J.	Performance Incentive Models275
к.	Database Materials276
L.	Next Steps and Dates
м.	Participant Definitions
N.	Council Resolution (for 10-31-12 filing)
О.	TRM (for 10-31-12 filing)

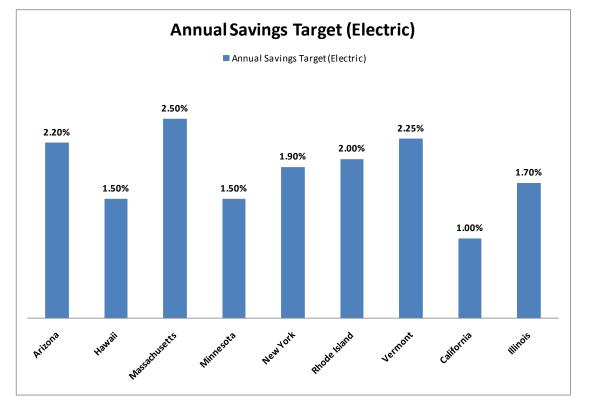
## 2013-2015 MASSACHUSETTS JOINT STATEWIDE THREE-YEAR ELECTRIC & GAS ENERGY EFFICIENCY PLAN

## **Prologue:**

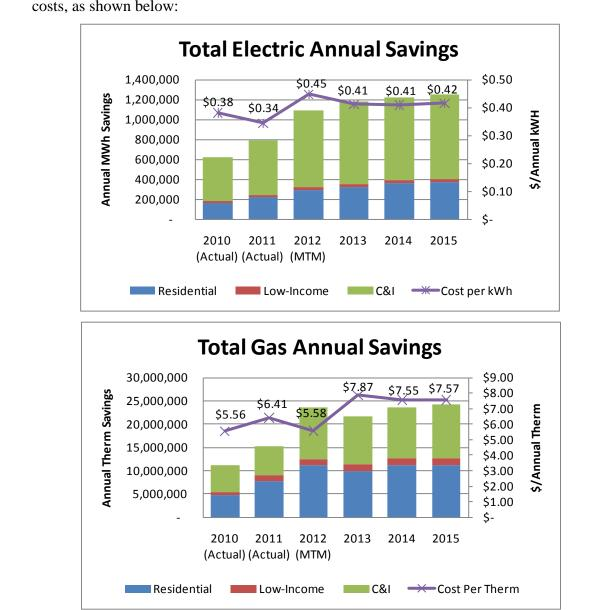
# THE BIG PICTURE: AGGRESSIVE SAVINGS, STREAMLINED COSTS, AND INNOVATION

> The PAs are proposing the most aggressive savings goals for an integrated gas and electric statewide energy efficiency program anywhere in the nation.

Escalating electric target of 2.5 percent, 2.55 percent, and 2.6 percent of retail sales compares with California target of approximately 1 percent.



NSTAR, Western Massachusetts Electric Company, and National Grid electric savings levels each **exceed** 2.5 percent. Escalating gas target is 1.10 percent, 1.12 percent, and 1.15 percent of retail sales. National Grid Gas and NSTAR Gas have adopted savings targets that meet or exceed this level on a three-year basis. All gas PAs have significantly **increased** savings goals from July 2, 2012 proposals, even with the challenges of new evaluation results.



Annual savings set at consistently high levels over the three years of the Plan, with level costs, as shown below:

- ➤ To achieve these challenging savings levels in light of: (1) new codes and standards requirements for more efficient equipment, and (2) evaluation results, the Program Administrators will ramp up production and reach more customers, with more equipment installed and services provided.
- These savings targets and costs factor in CHP project availability and EM&V studies showing decreased net savings in certain programs (in particular on the gas side), and challenges posed by increasing efficiency baselines (especially EISA lighting standards). To maintain savings, PAs must consistently do more.
- Results to date demonstrate that the PAs have prudently expended customer funds and have been able to deliver savings at historic levels below projected costs; this commitment to cost-efficiency will continue in 2013-2015.

# NEW BREAKOUT INNOVATIONS FOR 2013-2015

- Efficient Neighborhoods+: The PAs are proposing this bold new initiative to serve lower income and working-class communities that incorporates extensive public feedback and targets economically challenged neighborhoods and will explore target communities such as the Commonwealth's "Gateway Cities" and Green Communities.
- The PAs will drive the <u>lighting revolution</u> they have led: new technologies, more savings, better lighting quality, more satisfied customers.
- State-of-the-art <u>new approaches</u> target the healthcare sector, office space and municipalities: multi-year MOUs, new technologies, Office of the Future efforts, a new approach across the Commonwealth to serve and proactively engage with cities and towns, including Green Communities, and an effort that is focused on wastewater and drinking water treatment facilities in collaboration with DEP.
- Public education: a new commitment to schools, developing curricula and driving a culture of sustainability based upon suggestions from stakeholders.
- Enhanced use of <u>market segmentation studies</u> and sector-focused "Go-to-Market" approaches.

# CONTINUATION OF AREAS OF EXCELLENCE

- A commitment to Massachusetts' outstanding EM&V: continuation of the successful EMC, ensuring confidence in results, learning from experience.
- Sharing of best practices and adoption of new technologies: the C&IMC, RMC, Low-Income Best Practices Group, Statewide Marketing Committee, and MTAC; each group integrated across gas and electric PAs – <u>no state matches the effort and cooperation of the</u> <u>Massachusetts Program Administrators</u>.
- Cohesive and extensive marketing and outreach efforts including extensive community engagement and creative new campaigns.
- > Continued sensitivity to customer bill impacts and sustainability.

# **BENEFITS ACROSS THE BOARD**

- > Over \$8.79 Billion in economic benefits for customers.
- Environmental benefits, as a legacy for future generations, comparable to taking approximately 405,300 cars off the road or eliminating the output of a 460 MW power plant for one year.
- Important job creation benefits- ongoing research is indicating that each million dollars spent on residential weatherization supports 12 direct in-the-field full time jobs and, according to the 2012 Massachusetts Clean Energy Industry Report, energy efficiency has been adding jobs to the Commonwealth at a 10 percent growth rate since 2011.
- ▶ Robust BCRs of 3.62 (electric) and 1.70 (gas).
- > Improved quality of life for our most vulnerable low-income customers as a result of the

historic partnership between LEAN and the PAs.

# **UPDATES SINCE JULY 2, 2012 DRAFT PLAN**

- > All PAs have increased savings in response to the Council's requests.
- Each PA has focused on increasing savings and reducing costs, with the understanding the budgets, savings, and performance incentives are interlinked.
- The PAs and the Council Consultants have engaged in good faith negotiations on goals and costs, sharing detailed analytics both statewide and PA-specific and have materially reduced previous gaps.
- Statewide electric increases savings by 55,000 MWh and decreases costs over \$60 million notwithstanding the significantly increased savings. The costs savings are even higher, <u>\$85 million</u>, if July costs are applied to the increased savings levels presented today.
- Statewide gas increases savings over 4% in both lifetime and annual savings as compared with the July 2 filing.
- Gas costs have increased somewhat as compared with July 2, but the PAs and Council Consultants have had fewer differences on gas costs to achieve and these September gas costs reflect cost drivers, such as new EMV results, that the PAs and consulting team are reviewing in good faith discussions.
- Cost drivers and variances tables (electric and gas) indicate <u>decreasing expenditures on</u> <u>PP&A</u> (proportionate), and that increased budget dollars are flowing <u>to customers</u> in the form of incentives and technical assistance, as well as increased expenditures (proportionate) for EM&V
- While differences in BCRs remain at the initiative level, there has been much increased convergence. When BCRs are analyzed at the portfolio level, particularly on the gas side, they are notably in alignment:

2013 BCRs	CMA	NGRID	NSTAR	UNITIL	NEG	BERKSHIRE
<b>GRAND TOTAL</b>	1.74	1.68	1.58	1.86	1.85	1.82

- > PAs have reinforced commitment to deep savings and comprehensiveness.
- PAs have focused on streamlining the participation experience in all sectors and making efforts more customer-focused:
  - ✤ PAs are seeking to address unique needs by segments of customer base
  - Emphasis has remained on gas/electric integration.
- > Proposed savings targets are on favorable trajectory to support CECP objectives.
- Program design enhancements detailed below in response to Council and stakeholder suggestions.

# THANKS: MANY HANDS PULLING ON THE OARS

- The PAs have received constructive input from Councilors, government officials, stakeholders, energy experts and consultants, and participants in the groundbreaking Appreciative Inquiry Summit and Energy Expos. This Plan has benefited from extensive input.
- The PAs appreciate their team: every PA contributes, every PA leads, and every PA learns.
- > The PAs are committed to continuous improvement. Even the best efforts can be improved over time.

#### I. EXECUTIVE SUMMARY

#### A. <u>Introduction</u>

The gas and electric distribution companies and municipal aggregator ("Program Administrators" or "PAs")<sup>1</sup> are pleased to submit this 2013-2015 three-year energy efficiency plan (the "Plan") in accordance with Green Communities Act ("GCA").<sup>2</sup> The objective of the Program Administrators is to set aggressive, sustainable goals for the next three years through a sustained and integrated statewide energy efficiency effort that (1) captures all available cost-effective energy efficiency, (2) maximizes net economic benefits, (3) achieves energy, capacity, climate and environmental goals, and (4) considers both short-term customer bill impacts and longer-term benefits expected from proposed efforts. The Plan is intended to be viewed as an integrated and interrelated whole, whose various and interconnected parts will work together as a package over the next three years to provide innovative energy efficiency services, deliver on PAs' savings goals, maintain the Commonwealth's first-in-the-nation energy efficiency status and advance the Commonwealth's energy efficiency policy objectives and clean energy and climate plan goals.

Based on the goals set forth in this Plan, the Program Administrators expect that the net present economic value of the benefits to be achieved under the Plan is greater than **\$8.79 billion** statewide over the three years. The Plan marks the most aggressive integrated gas and electric savings effort undertaken in the nation and keeps Massachusetts at the forefront of leadership in energy efficiency. Importantly, today the Program Administrators are filing one, single integrated gas and electric Plan, as opposed to two separate three-year Plans as was done with the initial Plan for effect in 2010-2012. This achievement reflects the remarkable working relationship among Program Administrators, which includes sharing of ideas and best practices and is a critical component of the Program Administrators' successful delivery of energy efficiency to date.

#### B. <u>Core Goals for 2013-2015</u>

In the 2013-2015 Plan, the Program Administrators seek to build on the lessons learned from the initial Three-Year Plan, including both its successes and challenges, and are refining the Plan to best achieve the Commonwealth's energy efficiency goals. The 2010-2012 Three-Year Plan laid the foundation for continuing growth in energy efficiency efforts in the Commonwealth, and the PAs propose to continue to build on these efforts in 2013-2015. The Program Administrators will pursue all available cost-effective energy efficiency, subject to reasonable short-term customer bill impacts, as mandated by the Green Communities Act, and will seek to maximize benefits to the Commonwealth and its citizens.

<sup>&</sup>lt;sup>1</sup> Bay State Gas Company d/b/a Columbia Gas of Massachusetts, The Berkshire Gas Company, Blackstone Gas Company, Boston Gas Company and Colonial Gas Company each d/b/a National Grid, Cape Light Compact, Fitchburg Gas & Electric Light Company d/b/a Unitil, Massachusetts Electric Company and Nantucket Electric Company each d/b/a National Grid, New England Gas Company, NSTAR Electric Company and NSTAR Gas Company, and Western Massachusetts Electric Company.

<sup>&</sup>lt;sup>2</sup> An Act Relative to Green Communities, Acts of 2008, chapter 169, section 11.

The 2013-2015 Plan is focused on both short-term and longer-term goals that include creating greater awareness of available energy efficiency services, improving the customer experience for program participants, focusing on education-based initiatives in schools as a way to help to create a culture of sustainability in the state, training for trade allies in support of infrastructure development, and continuing to ensure that efforts remain dynamic, incorporating evolving measures and services and responding to findings from program evaluation efforts. Proposed efforts are anticipated to result in historic levels of savings, while taking into account the challenges of achieving these results at a time when incremental savings for many actions are reduced due to improved codes and standards. For example, NSTAR Electric estimates that if savings in the third year of this plan (2015) were calculated consistent with how savings are calculated in 2012, the anticipated savings would be approximately 2.9% of its sales in 2015. In addition, the Plan also takes into account the impact of low energy costs, particularly low natural gas costs, which create longer payback periods for consumers considering energy efficiency investments.

Another key goal of the 2013-2015 Plan is to address the Council Priorities set forth in the Council's Resolution of February 14, 2012 (see Section I.G of this Plan). The PAs are setting aggressive but sustainable goals that will capture all available cost-effective energy efficiency over the next three years. The PAs are also combining multiple core initiatives into fewer programs in order to allow for fluidity of resources, to reduce customer confusion, and to seek deeper savings in all sectors. Consistent with the GCA and their public service obligation, the PAs will seek to improve the cost efficiency of program delivery and pursue available funding and financing options to maximize benefits. The PAs are also committed to consistently addressing market barriers, including accessibility and affordability, as well as any tenantlandlord or unique service territory barriers, through their programs, pilots, community engagement efforts, and hard-to-measure programs. Specifically, the PAs are currently implementing an initiative to study possible solutions to pre-weatherization barriers, and will apply these lessons learned to 2013-2015. For reporting purposes, PAs will continue to explore data management and analytics that provide benefits to the PAs and multiple stakeholders; active, continuing discussions on data matters are ongoing, as is discussed in more detail in Section III.N.

The PAs have made significant progress integrating gas and electric energy efficiency services and commit in this Plan to further progress in both the residential and non-residential sectors. In addition, customer outreach efforts continue to rely on consistent messaging and seamless delivery in all sectors.

An additional PA objective for the 2013-2015 Plan is to implement the Plan as one threeyear plan rather than three one-year plans where practicable, which will provide greater flexibility and allow the PAs to build upon lessons learned and best practices developed throughout the course of the Plan. This will also allow for a better, more efficient use of resources for PAs, regulators, and other stakeholders. The PAs remain committed to coordination and cooperation with each other and with other stakeholders in order to identify and share best practices, including seeking out information on the customer experience for both planning and implementation purposes.

# C. <u>A Retrospective – Past and Current Achievements</u>

In the proposed Plan, the PAs build on the detailed 2010-2012 three-year plan by continuing elements that worked, discontinuing elements that did not, moving forward with the lessons learned, and implementing new innovations and strategies to seek even greater levels of success in 2013-2015. There is a solid foundation of programs from which to build, informed by sharing best practices, a commitment to efforts that evolve dynamically in response to market changes, evaluation findings, and the introduction of new measures and services within programs. These leading efforts have been recognized both within the Commonwealth and nationally, including the receipt of awards and honors, such as the following:

Year	Award	Reason	Awarded to
			Joint Management
	US Environmental	ENERGY STAR <sup>®</sup> Homes	Committee ("JMC") (New
2010	Protection Agency	Leadership in Housing Award	Homes working group)
		ENERGY STAR <sup>®</sup> Award for	
	US Environmental	Sustained Excellence for Energy	
2010	Protection Agency	Efficiency Program Delivery	National Grid
2010	Flotection Agency		Northeast Energy
		ENERGY STAR <sup>®</sup> Award for	Efficiency Partnerships
	US Environmental	Sustained Excellence for Energy	("NEEP") (with electric
2010	Protection Agency	Efficiency Program Delivery	PAs recognized)
2010	National Energy		Sandwich High School and
	Education Development	National and State Senior Level	Cape Light Compact
2010	Project (NEED)	School of the Year	("CLC")
2010	3	School of the Fear	
	National Energy	National and State Elementary	Fasthern Flomentery
2010	Education Development Project (NEED)	National and State Elementary Level School of the Year Finalist	Eastham Elementary School and CLC
2010	National Energy	Level School of the Teal Finalist	
	Education Development		Cana Cad Lighthouse
2010	Project (NEED)	State Middle School of the Year	Cape Cod Lighthouse Charter School and CLC
2010	National Energy	State Wildule School of the Tear	Charter School and CLC
	Education Development		Nauset Regional High
2010	Project (NEED)	State Senior Level School Finalist	School and CLC
2010	Publicity Club of New	State Senior Lever School Finalist	
	England Bell Ringer	Publicity Club of New England	
2010	Awards	Bell Ringer Awards	National Grid
2010	Awalus	Bell Kliger Awards	National Ollu
		Energy Efficiency Program of the	
	Platts 2010 Global	Year Energy Supplier, Finalist for	
2010	Energy Awards	Home Energy Reports Program	National Grid
			City of New Bedford (New
	Mayors Climate	Honorable Mention - Best	Bedford Community
2011 Protection Center Practices 2011 Clim		Practices 2011 Climate Award	Retrofit Program)
	US Environmental	ENERGY STAR <sup>®</sup> for Homes	
		Leadership in Housing Award	JMC
2011		· · · · · ·	
0011	Association of Energy	Outstanding Achievement in	
2011	Services Professionals	Marketing and Communications	Mass Save Statewide

Year	Award	Reason	Awarded to
	American Council for an		
	Energy-Efficient	Massachusetts ranked number one	
2011	Economy	in the nation for energy efficiency	Massachusetts PAs
		ENERGY STAR <sup>®</sup> Award for	
	US Environmental	Excellence in ENERGY STAR <sup>®</sup>	
2011	Protection Agency	Promotion	National Grid
		ENERGY STAR <sup>®</sup> Award for	
	US Environmental	Sustained Excellence for Energy	NEEP (with electric PAs
2011			recognized)
2011	Protection Agency	Efficiency Program Delivery	recognized)
		Best Energy Efficiency/Demand	
	PowerGrid International	Response Project of the Year,	
2011	Award	Home Energy Reports Program	National Grid
2011	ESource	Best Business Ad	Mass Save Statewide
	National Energy		
	Education Development	National and State Special Project	Harwich Community
2011	Project (NEED)	of the Year	Learning Center and CLC
	National Energy		
	Education Development	National Senior Level Rookie	
2011	Project (NEED)	School of the Year	Boston Latin and NSTAR
	National Energy		
	Education Development	State Elementary School of the	Eastham Elementary
2011	Project (NEED)	Year and National Finalist	School and CLC
	National Energy		
	Education Development		Cape Cod Academy and
2011	Project (NEED)		
	National Energy		
		Nauset Regional High	
<b>J</b> ( <i>j</i>		School and CLC	
		CLC Energy Education	
2011	Energy Council	Award	Programs
	MA Association of	Science Educator of the Year-	
2011	Science Teachers	Barnstable County	CLC Education Staff
		ENERGY STAR <sup>®</sup> Award for	
0010	US Environmental	Sustained Excellence for Energy	Northeast Retail Products
2012	Protection Agency	Efficiency Program Delivery	Initiative
	US Environmental	ENERGY STAR <sup>®</sup> for Homes	
2012	Protection Agency	Leadership in Housing Award	JMC
		ENERGY STAR <sup>®</sup> Award for	
	US Environmental Sustained Excellence in Energy		
2012	Protection Agency	Efficiency Program Delivery	JMC
2012		Outstanding Achievement in	51410
		Residential Program Design &	NSTAR's Community
2012	AESP	Implementation Based Outreach Ini	
2012		<b>^</b>	
0010	National Energy	Award for Partnership with Smith	Columbia Gas of
2012	Solutions Center	College	Massachusetts

Year	Award	Reason	Awarded to
		Award for partnership with Mary	
	National Energy	Immaculate Nursing and	Columbia Gas of
2012	Solutions Center	Restorative Center	Massachusetts
		ENERGY STAR <sup>®</sup> Award for	
	US Environmental	Excellence in ENERGY STAR <sup>®</sup>	
2012	Protection Agency	Promotion	National Grid
			NSTAR Electric -
2012	"e" inc.	2012 Planet Protector Award	Residential Education
	National Energy		
0010	Education Development	Senior Level Rookie of the Year	Acton Boxborough High
2012	(NEED)	National and State	School & NSTAR
	National Energy Education Development	Senior Level Finalist - National &	Boston Latin School &
2012	(NEED)	Senior Level Finanst - National & State	NSTAR
2012	National Energy	State	INSTAR
	Education Development	National and State Special Projects	Harwich Community
2012	(NEED)	of the Year	Learning Center and CLC
-	National Energy		8
	Education Development		Sandwich High School and
2012	(NEED)	State Senior Finalist	CLC
	National Energy		
	Education Development		Bourne Middle School and
2012	(NEED)	State Junior School of the Year	CLC
	National Energy		
0010	Education Development	State and National Elementary	Eastham Elementary
2012	(NEED)	School of the Year	School and CLC
	National Energy	Ctata Elamantama Dastas a Cti	
2012	Education Development (NEED)	State Elementary Rookie of the Year	Forestdale School and CLC
2012	(INEED)	Smart Home Energy Monitoring	
	Tools of Change peer	Pilot Designated a Landmark Case	
2012	selection panel	Study	Cape Light Compact
2012	serverion puner	Study	Cupe Light Compact

# D. <u>The Future – Achievements to Come</u>

In this section, the Program Administrators are pleased to provide statewide summaries of certain key aspects of the targets for their three-year energy efficiency plan for 2013-2015.<sup>3</sup> The first summary table addresses statewide electric savings and budget targets, and the second summary table addresses statewide gas savings and budget targets.

The Program Administrators have worked collaboratively together and with the Council, the Council's consultants ("Consultants"), and other multiple and diverse stakeholders, to develop these statewide targets and their individual PA-specific proposals. The proposals reflect feedback and suggestions on the Program Administrators' short form 2013-2015 submission of

3

Note that the PAs utilized the same single-page summary format adopted by the Energy Efficiency Advisory Council (the "Council") with respect to their initial 2010-2012 gas and electric plans.

April 30, 2012 and detailed Plan filing of July 2, 2012, as well as ideas brought forward in the Program Administrators' ground-breaking Appreciative Inquiry process, suggestions presented by various stakeholders at Council meetings, and in informal discussions with stakeholders.

As a result of stakeholder input, today's Plan calls for, among other things, a bold new initiative: Efficient Neighborhoods+. This core initiative targets economically challenged neighborhoods throughout the Commonwealth, and will explore target communities such as the City of Boston and the Commonwealth's "Gateway Cities"<sup>4</sup> and Green Communities. The Plan also sets forth creative new approaches to working with municipalities, a new focus on the healthcare sector, and plans to tailor available services to the unique needs of other key sectors where significant savings are likely including but not limited to drinking water and wastewater treatment facilities and grocery stores.

The Plan maintains and enhances the Program Administrators' nationally recognized commercial and industrial ("C&I") and residential efforts, and the enormously successful and pioneering partnership with the Commonwealth's Low-Income Service Provider/Weatherization Assistance Program ("WAP") Network. The proposals to be implemented benefit all customer sectors over the three-year period 2013-2015, resulting in long term economic and environmental benefits for Massachusetts residents and businesses, and should result in the Commonwealth continuing its nation-leading energy efficiency programming.

<sup>4</sup> 

The following communities have been designated as Gateway Cities: Barnstable, Brockton, Chelsea, Chicopee, Everett, Fall River, Fitchburg, Haverhill, Holyoke, Lawrence, Leominster, Lowell, Lynn, Malden, Methuen, New Bedford, Pittsfield, Quincy, Revere, Salem, Springfield, Taunton, Westfield, and Worcester.

# 1. <u>Statewide Electric Targets Summary:</u>

	2013	2014	2015	Total 2013-2015
Statewide Savings Target as % of Retail Energy Sales	2.5%	2.55%	2.6%	2.55%
PA Proposed Savings as % of Retail Energy Sales	2.48%	2.51%	2.56%	2.52%
Target Annual Energy Savings in GWh	1,194	1,235	1,273	3,702
PA Proposed Annual Energy Savings in GWh	1,184	1,218	1,255	3,658
Performance Incentive (\$ million)	28.0	28.9	29.9	86.9
Threshold to Begin Earning Incentives	75%	75%	75%	75%
Performance Incentive Cap	125%	125%	125%	125%
Program Costs (\$ million)	\$488	\$499	\$522	\$1,508
Cost Per Annual kWh Saved	\$.41	\$.41	\$.42	\$.412
Cost Per Lifetime kWh	\$.037	\$.038	\$.038	\$.0377

PA proposals provide flexibility for one or more individual PA's savings goals to be reasonably lower or higher than the savings target (with detailed justification), but with the statewide savings targets (set forth in GWh above) remaining the same. Cape Light Compact and Unitil have appropriate variances from the statewide targets because of the unique characteristics of their service areas as has been historically recognized by the Council. National Grid, NSTAR, and Western Massachusetts Electric Company are proposing savings goals in excess of the escalating 2.5 percent target.

Incentive pool is allocated to individual PAs based on the dollar benefits and dollar net benefits target each year.

Incentive mechanism provides higher incentives for the higher savings targets.

Incentive pool of \$86.9 million is the maximum pool at the target savings level for the three years.

Performance Incentives approach is based upon current approach, with caveat that performance metrics component (whether to have metrics, and, if so, the substance of the metrics) is under active discussion.

Program cost to achieve is materially less than 2012 MTM costs and July 2 Plan filings.

Program consolidation per Residential Management Committee and C&I Management Committee recommendation.

For cost-effectiveness, the PAs used the 2011 Avoided Energy Supply Cost and current Non-Energy Impacts studies, with updates on certain NEIs based upon best current information. Any new carbon compliance cost issues would be decided on a separate track as determined through the Department of Public Utilities' investigation in D.P.U. 11-120, Phase I with any new values applied prospectively.

PAs to perform defined follow-up study on 2011 Avoided Energy Supply Cost Study (*e.g.*, confirming DRIPE) based upon Attorney General comments.

As indicated, not all PAs propose to achieve these stretch, statewide targets because of their unique service area characteristics. Targets and proposals may require adjustments in the event of new legislation, opt-out pilot participation by largest customers, material new EM&V results, or any material regulatory changes.

# 2. <u>Statewide Gas Targets Summary:</u>

	2013	2014	2015	Total 2013-2015
Statewide Savings Target as % of Retail Energy Sales	1.10%	1.12%	1.15%	1.12%
PA Proposed Savings as % of Retail Energy Sales	1.01%	1.10%	1.12%	1.08%
Target Annual Energy Savings in therms	23,648,856	24,079,899	24,827,527	72,556,283
PA Proposed Annual Energy Savings (therms)	21,745,121	23,666,821	24,282,828	69,694,770
Performance Incentive (\$ million)	5.4	5.9	6.1	17.4
Threshold to Begin Earning Incentives	75%	75%	75%	75%
Performance Incentive Cap	125%	125%	125%	125%
Program Costs (\$ million)	\$171	\$179	\$184	\$533
Cost Per Annual Therm Saved	\$7.87	\$7.55	\$7.57	\$7.57
Cost Per Lifetime Therm	\$.59	\$.59	\$.59	\$.59

PA proposals provide flexibility for one or more individual PA's savings goals to be reasonably lower or higher than the savings target (with detailed justification), but with the statewide savings targets (set forth in therms above) remaining the same. All gas PAs have significantly <u>increased</u> savings goals from the July 2 Plan levels.

Goals reflect savings reductions based upon most recent EM&V findings.

Incentive pool is allocated to individual PAs based on the dollar benefits and dollar net benefits target each year.

Incentive mechanism provides higher incentives for the higher savings targets.

Incentive pool of \$17.4 million is the maximum pool at the target savings level for the three years.

Performance Incentives approach is based upon current approach, with caveat that performance metrics component (whether to have metrics, and, if so, the substance of the metrics) is under active discussion.

Program cost to achieve assumes continued low gas costs in 2013-2015, requiring some increased incentives to meet aggressive savings targets, as well as reduced savings levels based upon most recent EM&V results.

Program consolidation per Residential Management Committee and C&I Management Committee recommendation.

For cost-effectiveness, the PAs used the 2011 Avoided Energy Supply Cost and current NEIs studies, with updates on certain NEIs based upon best current information. Any new carbon compliance cost issues would be decided on a separate track as determined through the Department investigation in D.P.U. 11-120, Phase I with any new values applied prospectively.

As indicated, not all PAs propose to achieve these stretch, statewide targets because of their unique service area characteristics. Targets and proposals may require adjustments in the event of new legislation, opt-out pilot participation by largest customers, material new EM&V results, or any material regulatory changes.

## E. <u>Significant Updates & Highlights</u>

### 1. <u>Bold New Initiative Targeting Economically Challenged Neighborhoods</u>

The Program Administrators are proposing a bold new initiative targeting economically challenged neighborhoods in cities throughout Massachusetts, and will explore target communities such as Boston and cities identified as "Gateway Cities" by the Commonwealth and Green Communities. This new initiative, Efficient Neighborhoods+ is described in further detail in Section III.F.6.b.i below. The Program Administrators have developed this initiative based on feedback and suggestions at Council meetings, including the Council meeting of January 10, 2012, and at the Appreciative Inquiry Summit, as well as informal discussions with members of the Council ("Councilors") and stakeholders, especially those Councilors who have raised particular concerns with respect to low to moderate income customers. The initiative, which will be refined over a review period as described in Section III.F.6.b.i, is aimed at providing energy efficiency services in neighborhoods that contain high portions of economically challenged customers, including lower income and lower middle class families. The initiative calls for neighborhood-focused outreach, including special incentive structures, and engagement with community representatives and local government agencies. By utilizing a neighborhood approach that is developed based upon the Commonwealth's Gateway Cities program, the PAs will be able to target economically-challenged customers that have been a core priority for the Council and stakeholders. It is also expected that these targeted neighborhoods will include lowincome qualified/eligible consumers. Thus, the Program Administrators plan to include LEAN in the initiative design and implementation phases to ensure a fully integrated cross-sector approach.

#### 2. Continuing Focus on Segmentation

The PAs will continue to refine their go-to-market approach that is based on segmenting their non-residential customer base by industry type, identifying common messaging, barriers, opportunities, decision making processes and other unique attributes, thereby allowing for greater penetration into the market. These efforts continue to be actively tested and refined across the spectrum of C&I customers. For example:

• As set forth in section III.F.6.d below, as part of their C&I effort, the Program Administrators have a customized approach to the healthcare sector, which is one of the core economic drivers in Massachusetts. The PAs have had a great deal of success in tailoring efforts to this important sector, along with multi-year agreements focused on both electric and gas energy efficiency opportunities with some of the largest hospitals in the Commonwealth. Building on this success, the PAs will continue to focus on this important sector in 2013-2015. Of special importance is the PAs' new engagement with the Fraunhofer Center for Sustainable Energy Systems CSE, located in Cambridge, Massachusetts. Fraunhofer will be supporting the effort to identify and address opportunities for efficient equipment specific to the healthcare industry. The expected results from this effort include equipment selection criteria and operating opportunities, as well as engagement with manufacturers to provide additional focus on energy in this key sector.

- While engaging with customers from the commercial real estate sector, the PAs have found several factors affecting efficiency investments. These factors include some of the unique characteristics of the tenant/landlord relationship, primarily through varying lease structures as well as differences in owner operated or third party operated buildings. In addition, the owner's long or short term philosophy for the asset also impacts these decisions. The PAs continue to engage with several large property managers and are actively testing various structures to address some of these barriers. Results from these efforts will be available by the second quarter of 2013 and will be used to further refine the PAs' go to market strategies for engaging with this important sector.
- The municipal sector also has unique attributes affecting its decisions on efficiency investments. Cities and towns are generally resource constrained, requiring financial assistance to both identify energy efficiency opportunities and to deploy identified measures and practices that lead to energy savings. In addition, the plan/specification process for municipal decision making can be challenging to the design/build nature of efficiency. The PAs address these challenges by engaging communities at the highest levels and providing assistance on several fronts, including technical assistance and turn-key implementation services. There have been significant successes with large cities leveraging the Memorandum of Understanding ("MOU")/ Strategic Energy Management Plan ("SEMP") process. The PAs have also engaged a number of communities to develop a streamlined approach more appropriate and scalable for smaller towns. Specifically, National Grid and NSTAR will implement a dedicated track for municipal customers within the C&I Retrofit Program in 2013 and will share experiences with other PAs for review for potential broader implementation.

#### 3. <u>Public Education</u>

The PAs have been at the forefront of creating a "culture of sustainability" in Massachusetts. The Program Administrators have hosted, after extensive planning, two major forums: the Appreciative Inquiry Summit at Gillette Stadium of May 15-16, and the Energy Expo at the Intercontinental Hotel on June 2, 2012. Over 600 stakeholders and efficiency experts participated in these events. At these events, the PAs were able to obtain notable, highprofile speakers, including Governor Patrick, John Fernandez, Massachusetts Eye and Ear Infirmary CEO and president, and two of the top 10 "Most Influential Bostonians" as recognized in Boston Magazine: John Fish, chairman and CEO of Suffolk Construction and Anne M. Finucane, Global Strategy and Marketing officer at Bank of America. All of these influential speakers emphasized the importance of energy efficiency and attention to issues of sustainability, and the PAs are grateful for their participation. Energy efficiency is closer to the forefront of the public's consciousness and as a result, it has become clear, based upon comments from multiple stakeholders in events such as the Appreciative Inquiry Summit, that an enhanced public education initiative regarding energy efficiency enjoys broad support. In today's filing, in Section III.H.3, the Program Administrators outline their approach to exploring and developing state-of-the-art energy efficiency curricula and training, not only for school-aged children, but also in community colleges, vocational schools, and other educational opportunities. Such a commitment to public education is squarely consistent with G.L. c. 25, § 21(b)(2), which endorses public education efforts.

# 4. <u>Enhanced Integration of Gas and Electric Energy Efficiency Services Plan</u>

The Program Administrators continue to refine their program designs to reflect the enhanced integration of gas and electric efforts. Regular communication and interaction with each other allows the Program Administrators to share best practices and lessons learned, and the ability to provide gas and electric information to customers in an integrated manner in order to promote comprehensive installations. The PAs have developed effective strategies and made significant progress in integrated program delivery during the initial three-year plan of 2010-2013. Based upon anecdotal information from Councilors and some of the findings in the Synapse study presented to the Council on April 10, 2012, the Program Administrators are continuing to analyze ways in which to streamline further the customer experience and make it more seamless. The PAs are committed to seeking further synergies to provide customers with a streamlined experience, where electric and gas opportunities are provided to customers simultaneously. The filing of one integrated joint electric and gas statewide Plan for 2013-2015 reflects the commitment and success of the Program Administrators in embracing seamless program delivery for customers. One specific area for particular focus of integrated efforts will be wastewater facilities, which the Program Administrators are already targeting with the assistance of the Department of Environmental Protection ("DEP"), which has identified several potential facilities that can benefit from efficiency measures. The Program Administrators note their appreciation of the active engagement of DEP and DOER on wastewater facilities efforts.

# 5. <u>Program Consolidation</u>

In their 2012 MTM filings, the Program Administrators proposed to consolidate the Low-Income Single Family Retrofit and Low-Income Multi-Family Retrofit Programs into a single Low-Income Retrofit Program, noting the expected benefits of increasing flexibility to meet customer needs.<sup>5</sup> The Program Administrators plan to further consolidate efforts in both the residential and C&I sectors.<sup>6</sup> Residential sector programs will be consolidated into two primary categories: Whole House and Products. Similarly, the Program Administrators also plan to consolidate the C&I sector programs into two primary categories: New Construction and Retrofit. The primary purpose and benefit of this consolidation is greater implementation flexibility to address shifts in market conditions and consumer demand and reduced customer confusion. For purposes of transparency, and to satisfy the priority placed by the Council on more discrete data, the Program Administrators will continue to track and report spending and savings associated with each core initiative within each program, but overall program level reporting will be done in the aggregate.

# 6. <u>Budget/Savings Goals: Comparison to 2010-2012</u>

<sup>&</sup>lt;sup>5</sup> Throughout the 2013-2015 Plan, the residential low-income sector will remain a separate budget sector and retain the consolidated program categories the Program Administrators proposed in their 2012 Mid-Term Modification filings.

<sup>&</sup>lt;sup>6</sup> Pilot programs will retain individual budget line item status and specific names throughout the 2013-2015 Plan.

For electric Program Administrators, the proposed three-year annual savings for the period 2013-2015 is more than 1.1 million megawatt hours ("MWh") greater than the combined 2010-2012 levels.<sup>7</sup> As compared to 2010-2012, this Plan includes a budget increase of approximately \$511 million in order to increase savings and reach the Commonwealth's energy efficiency goals. Electric budgets in 2013 include a \$2.3 million decrease compared to 2012. These changes are expected to lead to an additional <u>\$2.67 billion</u> in projected benefits in 2013-2015 as compared to 2010-2012.

For gas Program Administrators, the proposed three-year annual savings for the period 2013-2015 is almost 19.6 million therms greater than the combined 2010-2012 levels. The 2013 planned savings relates closely to 2012 MTM savings levels to account for the setting of challenging but achievable goals. As compared to 2010-2012, this Plan will include a budget increase of nearly \$242 million in order to increase savings and reach the Commonwealth's energy efficiency goals. Gas budgets in 2013 include a \$39.5 million increase over 2012. These changes equal an additional \$329 million in projected benefits in 2013-2015 as compared to 2010-2012.

The total projected additional benefits in this 2013-2015 Plan are over \$3 billion greater than the benefits in 2010-2012. The Program Administrators sought to set goals that seek all available cost-effective energy efficiency. Therefore, the goals are aggressive and challenging, but also sustainable and cognizant of bill impacts, all in accordance with the Council's priorities.

#### 7. Innovation and Best Practices

In 2013-2015, the Program Administrators are committed to seeking even greater levels of innovation, and new mechanisms with which to serve customers and promote deeper energy efficiency savings. The Program Administrators seek to implement best practices at all times, and the list of awards noted in Section I.C above is testament to their success. The Program Administrators strongly support continuing education programs for their staff, and members of the Massachusetts Program Administrator team are frequent speakers at national and regional energy efficiency events. The PAs will continue active participation in the Massachusetts Technical Assessment Committee ("MTAC"), which is a forum created, organized, and implemented by the Program Administrators in order to systematically and, at a statewide level, review and discuss new technologies and innovations in the field of energy efficiency. Technologies and innovations that pass MTAC screening are eligible for implementation on a common basis throughout the Commonwealth. As described in more detail in Section III.F.4 below, the MTAC is an outstanding example of the approaches employed by the Program Administrators to foster innovation, embrace new technologies and provide consistency in program offerings across Program Administrators and service areas. The PAs coordinate to ensure that any innovative strategies spearheaded by one PA are shared with others, including the level of success of such ventures. The PAs also learn from various assessments, including the Point 380 study, and will take into account the information gleaned from participants at the

<sup>7</sup> The figures in this section are based upon statewide "rolled-up" Program Administrator proposals for 2013-2015, as set forth in the Excel spreadsheets included with this Plan. 2010-2012 levels are equal to 2010 Energy Efficiency Annual Report values, 2011 Energy Efficiency Annual Report Values, and 2012 Mid-Term Modification values. Appreciative Inquiry held in May 2012, and any reports, consolidated comments and ideas generated at the Appreciative Inquiry Summit. Other customer feedback, including daily interactions with customers and public comments at Council meetings, contractor best practices meetings facilitated by the PAs, feedback at training sessions, and other direct customer feedback are all taken into account by the PAs when reviewing innovating strategies and determining best practices. The Program Administrators will continue to collaboratively look for innovative ways to secure all available cost-effective energy efficiency in a manner that is sustainable and takes bill impacts into account.

To achieve the GCA's mandate for a sustained and integrated statewide energy efficiency effort, the Program Administrators will continue to engage in the unprecedented levels of integration, coordination and cooperation that have been the hallmark of the initial three-year plan, including working together on all levels of programming, implementation, and regulation. The Program Administrators currently work together in formal groups, in regularly scheduled and recurring meetings, and through *ad hoc* discussions. Examples of PA groups organized to plan together and share experiences and ideas include: the Residential Management Committee, the C&I Management Committee, the Evaluation Management Committee, Low-Income Best Practices (convened in conjunction with LEAN), and the Statewide Marketing Committee, all of which meet regularly with representatives from all PAs, in person, and for extended time periods, and cover all elements of planning, implementation, and evaluation, including discussions related to best practices for reaching goals. In order to support innovation and new technologies, the PAs all participate in the MTAC where they determine best practices with respect to new technologies collaboratively. The PAs also participate in various topical groups related to different programs, initiatives, and technologies.

The PAs also prepare materials for Council meetings jointly, including programming and implementation presentations, data dashboards, and quarterly reports. Many regulatory requirements are also met by the Program Administrators, who coordinate regulatory filings including, without limitation, three-year plan filings and related draft submissions, annual reports, mid-term modifications, comments and presentations related to investigations by the Department of Public Utilities ("Department"), and RCS compliance filings. Efforts such as energy efficiency bill impact model creation, preparation and quality control of PA-specific and statewide "rolled-up" D.P.U. 08-50 tables, and formation of the EM&V plan have been accomplished through a group effort of the Program Administrators. A common statewide website (MassSave.com) devoted to energy efficiency, coordinated training sessions, marketing materials, and presentations to interested stakeholders, and special events, including the Appreciative Inquiry Summit, are other examples of work that has been accomplished through coordination across all Program Administrators, with many people working together to share ideas, develop best practices, coordinate messaging, and accomplish common goals. The Program Administrators meet in-person monthly, and participate in frequent discussions and subject matter group meetings. The PAs provide appropriate flexibility for individual PAs to try a unique initiative, with the understanding that any results are shared and that successful initiatives and strategies can be adopted by other PAs.

The Program Administrators discuss all aspects of the three-year plan and energy efficiency programming on frequent topical group calls, as well as on one-to-one calls and

emails, in which each PA regularly reaches out to others to share and analyze planning and implementation successes and challenges, and benefit from shared knowledge and PA expertise.

#### 8. <u>Reducing Administrative Burdens/Streamlining Processes</u>

Council meetings have been an important tool in planning for and implementing the initial three-year plan. As the second Three-Year Plan begins, the Program Administrators will have (1) three years of GCA-related energy efficiency experience with more mature programs, which will inform future efforts to achieve energy efficiency cost effectively; (2) a better understanding of the concerns and interests of the Councilors and an effective means of continuing dialogue with them (through Council resolutions and other Council documents, Council Executive Committee meetings and individual communications as well as Consultant communications); (3) an established means of reporting data to the Council (through monthly, quarterly and annual reports). Given the success and experience with this construct, the Program Administrators will seek ways to streamline processes in 2013-2015, including ways to spend more time with customers seeking savings. The PAs appreciate and recognize the work and time invested by Councilors in preparing for Council meetings to ensure the mandates of the GCA are being achieved. The Program Administrators devote time and attention to being as well prepared as possible for each meeting, and respond to Councilors' concerns during and after Council meetings. The Program Administrators continue to support the role of the Council established in the Green Communities Act and recognize that their energy efficiency programs have benefitted from the many excellent suggestions of Councilors. The PAs will seek Councilor input on ways to streamline processes and reduce meetings, while maintaining transparency and providing the optimal amount of information to the Councilors. The Program Administrators are seeking to leverage collective experience, identify possible efficiencies and optimize all stakeholders' time given the experience gained through the initial three-year plan. The Program Administrators believe that the ongoing proceedings in the Department's investigation in D.P.U. 11-120 will also serve as a useful forum for exploring improved efficiencies.

#### 9. Incorporating RCS in Three-Year Plan

In accordance with Section 32 of An Act Relative to Competitively Priced Electricity in the Commonwealth, Chapter 209 of the Acts of 2012 ("Energy Act of 2012"), the Program Administrators included their proposed operating budgets for the Residential Conservation Services ("RCS") program in the Plan to meet the requirements of subsection (b) of Section 7 of chapter 465 of the Acts of 1980. The RCS budgets have been combined with the Home Energy Services core initiative in the Whole House program. Further, the PAs propose that the Department allow recovery of RCS funds through each PA's respective energy efficiency surcharge, in accordance with the Energy Act of 2012. The gas Program Administrators will not only incorporate RCS into the energy efficiency surcharge but will also change their tariffs to cancel the separate gas RCS surcharge. Additionally, the Program Administrators propose that this Three-Year Plan shall be the Coalition Action Plan for 2013-2015, as described in 225 C.M.R. 4.00 et seq.

#### 10. Updates Since July 2, 2012 Draft Plan

Following the submission of the July 2, 2012 draft of this Plan, the Program Administrators have made significant updates based on stakeholder input and additional PA review. Each PA has reviewed its budget and savings goals, and has increased savings over the three years of the Plan. For electric PAs, budgets have reduced by approximately \$85 million based upon the increased savings goals and decreased costs proposed in this Plan when compared on a proportionate basis with the July 2, 2012 draft. This demonstrates the PAs' careful consideration of, and responsiveness to, the Council's resolution of July 23, 2012. While working to increase savings, the PAs have continued to be mindful of commensurate budget increases and bill impacts and note the budgets, and savings interlink with performance The PAs have retained their commitment to going deeper, and to providing incentives. comprehensive energy efficiency services. In their efforts to go deeper, the PAs have sought to utilize segmentation in order to address the unique needs of specific customer types, including those within the healthcare and property management industries, as well as municipalities. In addition, the PAs have also emphasized gas and electric integration, which provides a seamless experience for customers and an environment promoting deeper energy efficiency measures.

Within the residential and low-income sectors, the PAs have focused on hard-to-reach and hard-to-serve markets, particularly in developing the Efficient Neighborhoods+ initiative. PAs have also been investigating tenant/landlord split incentives barriers, and assessing preweatherization incentives, as informed by 2012 evaluation findings. Other areas of recent focus include assessing packaging incentives into the Home Energy Services core initiative, developing an integrated HVAC / Heating equipment early retirement incentive by Q2 2013, and providing enhanced incentives for Top Ten appliances. The PAs have also been updating efforts for condominiums, including expanded availability of the HEAT loan.

In the C&I sector, PAs have been developing segmentation efforts, as described above, and preparing targeted outreach to assist municipalities, including promoting Green Communities. Working with DEP, the PAs are emphasizing their commitment to build on success and implement more energy efficiency at the 120 municipal/district wastewater treatment plants and 250 municipal/district drinking water treatment plants in the Commonwealth.

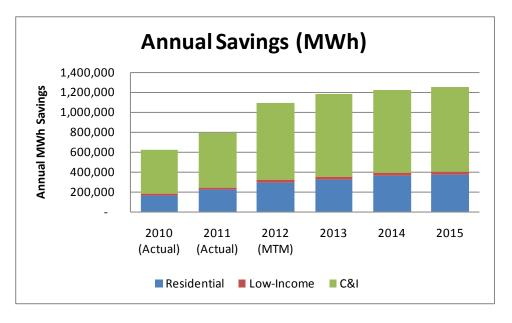
See Section I.G.5 below for a matrix of actions taken in response to the Council's resolution of July 23, 2012, which demonstrates the PAs' diligence in considering Council recommendations.

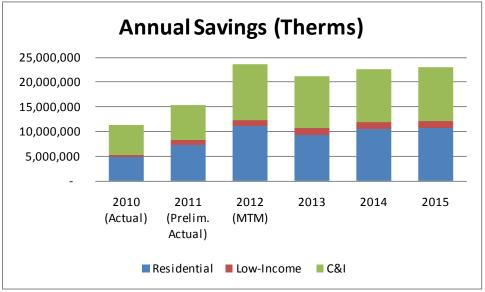
#### F. Overview of the Key Aspects of the Plan

#### 1. Savings and Core Benefits

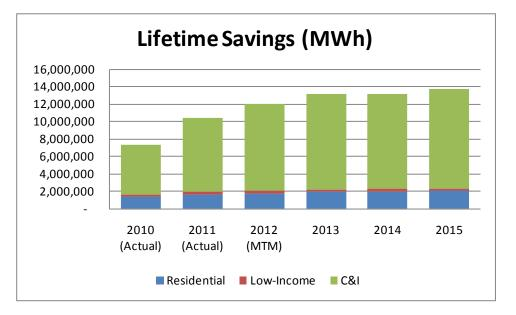
The Program Administrators are proposing to obtain all available cost-effective energy efficiency through an aggressive and sustainable level of savings for their energy efficiency activities. The PAs' savings goals are consistent with the Department's orders and the Council's priorities, both of which emphasize setting challenging goals that take into account bill impacts and sustainability of efforts over an extended period. Based upon the statewide targets representing the aggregation of each Program Administrator's proposals for 2013-2015 (set forth in the tables provided with this Plan), the 2013-2015 Plan calls for electric savings on an overall statewide basis of 3,658,204 annual MWh over the three-year period and 40,023,848 lifetime MWh savings. This Plan also calls for gas savings on an overall statewide basis of 69,694,770 annual therms over the three-year period and 907,495,813 lifetime therm savings. As a direct result of these savings, GHG emissions will be reduced by approximately 25,787,850 short tons over the life of those savings. This achievement, over the three years of the plan, is comparable to the environmental benefits achieved of taking approximately 405,300 cars off the road or eliminating the output of a 460 MW power plant for one year.

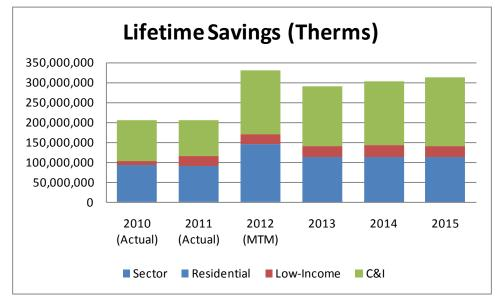
Please see the following tables for a graphical comparison of annual savings from 2010 through 2015.





Please see the following tables for a graphical comparison of lifetime savings from 2010 through 2015.



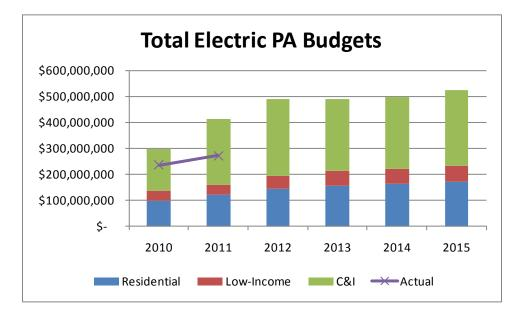


The Program Administrators developed these goals based on their review of the Council's priorities, including sustainability, cost drivers and bill impacts, as well as the mandates of the Green Communities Act. Following the adoption of the "Sense of the Council," prepared by the Council on June 12, 2012 and the Department's resolution of July 23, 2012, the PAs re-assessed their savings goals and the manner in which they were determined, and established the figures set forth herein. In formulating these goals, the PAs reviewed the types of projects, customers already served, those markets that have potential to be served as informed by the PAs' market assessment, historical performance (taking into account any outliers), EM&V results, preliminary results, and bill impacts. These savings goals are designed to achieve all available cost-effective energy efficiency with due consideration of bill impacts. As set forth in

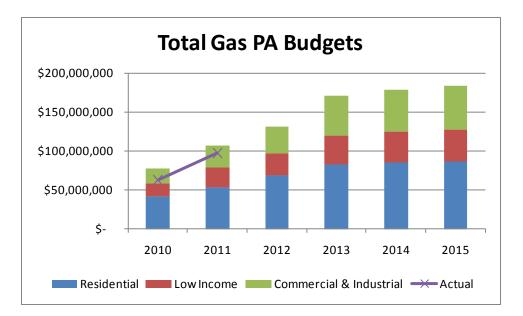
Appendix C, based upon the PAs' research to date, the level of savings set forth herein exceeds the saving goals of any other state on a proportionate basis. Section III.D of this Plan and Appendix A provide more detail on savings and benefits of the Plan, including cost-drivers and unique drivers of savings goals in specific territories.

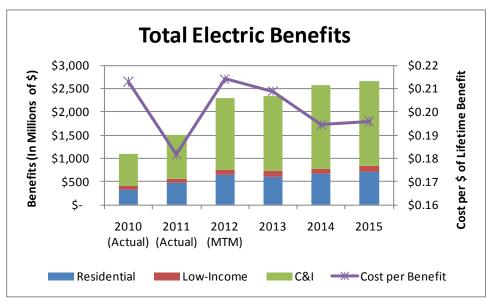
# 2. <u>Program Budgets</u>

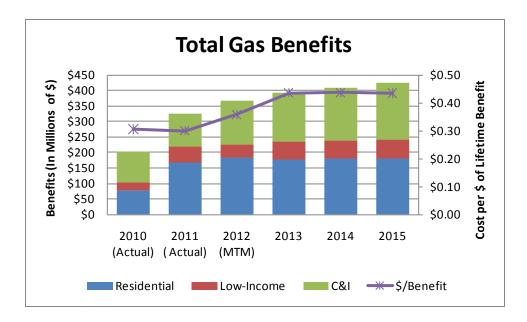
The Program Administrators' proposed energy efficiency budgets for the period 2013-2015 are provided in this Plan at the program level, and reflect the cost of achieving all available cost-effective energy efficiency and the aggressive stretch savings goals detailed above. These budgets allow for continued progress on identified Council priorities, all while remaining mindful of bill impacts (highlighted in Section III.E of the Plan).<sup>8</sup> The proposed budgets reflect economies realized through prior efforts in 2010-2012. As graphically illustrated below, based upon "rolled-up" Program Administrator proposals for 2013-2015, the Plan calls for cumulative electric expenditures on an overall statewide basis of \$1,508,526,758 over the three-year period, and cumulative gas expenditures on an overall statewide basis of \$533,523,049 over the three-year period. While the planned expenditures on energy efficiency under the Plan are significant, the net present economic value of the benefits to be achieved under the Plan greatly outweighs expected costs. The magnitude of these expected benefits, with a statewide electric and gas value of \$8,789,954,619, demonstrates the exceptional value of the increased energy efficiency expenditures called for in the Plan. Please see the graphical comparison of the 2010-2015 budgets and benefits below.



<sup>8</sup> The PAs have included \$500,000 of funding for a statewide database in each annual budget for the next three years. For additional details, see Section III.N.







The Program Administrators determined the costs and benefits of the energy efficiency plan for 2013-2015 following an extensive review of Plan objectives, cost drivers, as well as savings goals and the cost to achieve savings (including deeper savings), the costs of new and innovative strategies, methods of cost reduction and cost efficiency, and historical data. Proposed budgets also take into account new initiatives and other efforts that have been included in the Plan in response to stakeholder input.

Section III.D of this Plan and Appendix A provide more detail on budgets and benefits of the Plan, including cost drivers.

#### 3. Cost Effectiveness

Consistent with the statutory mandate that the Plans "provide for the acquisition of all available energy efficiency and demand reduction resources that are cost-effective or less expensive than supply" (G.L. c. 25, § 21(b)(1)), the Program Administrators have conducted cost-effectiveness screening associated with the energy efficiency programs and services they plan to administer in 2013-2015 using the Total Resource Cost ("TRC") test, consistent with Department's directive in D.P.U. 08-50-A at 14 and as reaffirmed by the Department. <u>Electric Order</u> at 48; <u>Gas Order</u> at 47.

In addition to individual, PA-specific cost-effectiveness screening, the Program Administrators have undertaken a statewide-level screening of the cost-effectiveness of the implementation of the 2013-2015 Plan using the Department's TRC test at the sector level. The results of this testing indicate that, at a statewide level, the proposed Plan is projected to be cost-effective.

The PAs note that the Department is considering changes to the avoided costs that have been used in the current analysis of cost-effectiveness. If the Department directs the PAs to make changes to these avoided costs, then proposed efforts may need to be re-evaluated for costeffectiveness. Section III.A.3 of this Plan provides more detail on cost-effectiveness for 2013-2015.

#### 4. <u>Progress Toward Green Communities Act Requirements and Goals</u>

The PAs are committed to meeting in the 2013-2015 Plan all of the requirements and achieving the goals set forth in the Green Communities Act, including the attainment of all available cost-effective energy efficiency, and the mandate that electric and natural gas resource needs shall first be met through all available energy efficiency and demand reduction resources that are cost effective or less expensive than supply. G.L. c. 25, § 21(b)(1). In determining the level of savings to achieve in order to satisfy these mandates and to provide the optimal value for their customers and the Commonwealth, the Program Administrators took into account the considerations set out in Department Orders (including the need to consider bill impacts), various assessments and other evaluation studies. As noted in Section III.B.1.h below, the PAs also reassessed all savings goals originally filed on April 30, 2012, consistent with the Council's request at its June 12, 2012 meeting. The PAs again assessed savings following the Council's July 23, 2012 resolution, and have increased savings goals even further, to levels that are unmatched for any comprehensive, integrated, statewide effort anywhere in the United States. In this Plan, the PAs also discuss certain key factors, challenges and market barriers that have factored into their assessment of the achievable level of energy efficiency set forth in the Plan. The PAs also seek to meet requirements and goals related to coordination and integration of efforts, low-income funding, minimizing administrative costs, competitive procurement processes, and demand response.

In order to achieve the nation-leading savings targets proposed in this Plan, in light of more rigorous codes and standards and EM&V results, the PAs are proposing to deliver more products and services to customers over the next three years.

#### 5. <u>Programs</u>

The Plan sets forth general program descriptions as well as detailed strategies for coordinated program implementation in the residential, low-income, and C&I sectors. The program descriptions represent the results of collaboration and cooperation among the Program Administrators, Council members, Consultants, and other interested parties. The program designs reflect comprehensive proven strategies that provide for: (1) greater consistency in offerings throughout the Commonwealth; (2) an enhanced customer experience, including seamless delivery strategies that integrate gas and electric efforts; (3) an expanded, diverse, and well-trained workforce; and (4) the delivery of new state-of-the-art technologies and services. In addition, the PAs have incorporated numerous new and innovative strategies into planned efforts in response to stakeholder input, including input following the filing of the July 2, 2012 version of this Plan.

Section III.F of this Plan provides more detail on statewide electric and gas programs for 2013-2015.

6. Evaluation, Monitoring and Verification

The proposed EM&V framework in this 2013-2015 Plan is designed to build on the extensive EM&V achievements accomplished in 2010-2012, and reflects both the core principles of the Council Resolution on Evaluation, Measurement, and Verification approved on September 8, 2009 ("EM&V Resolution") and key lessons learned over the last three years. For the 2013-2015 Plan, the Program Administrators, after discussion with the Council's independent expert EM&V consultant, are proposing several enhancements to the current EM&V framework, including the reduction of research areas from six to three and the continuation of the Evaluation Management Committee ("EMC") that was created in 2012. These enhancements are intended to improve the EM&V framework based upon actual experience in order to make evaluation efforts more streamlined and transparent, with the goal of improving the precision and usefulness of the studies. The EMC provides a forum for statewide evaluation issues, and provides guidance, planning and direction to each of the evaluation research areas. As tellingly demonstrated during the EM&V webinar of June 25, 2012, the EM&V framework and EMC are high functioning and marked by excellence and commitment to nation-leading EM&V practices that ensure confidence in energy efficiency efforts.

Section III.I of this Plan provides more detail on the enhancements to the current evaluation framework that are being proposed.

# 7. <u>Cost Recovery and Performance Incentives</u>

Cost recovery, including the recovery of lost base revenues ("LBR") for those PAs without a Department-approved revenue decoupling mechanism, as well as the ability to recover performance incentives, are critical elements of the Plan. The Plan sets forth proposals on cost recovery that seek to utilize existing recovery mechanisms that have worked over time and that are well understood by most customers.<sup>9</sup> The Plan seeks to ensure that, prior to the collection of funds from customers, the Program Administrators have fully accessed other potential available sources of funding, such as funds available from the Regional Greenhouse Gas Initiative ("RGGI"), the Forward Capacity Market ("FCM") (which are available to electric PAs), and other sources as available.

The Plan allows the Program Administrators the opportunity to recover their costs and be made economically whole for aggressively pursuing sales-reducing energy efficiency efforts, as well as to earn a modest return associated with these efforts based upon their actual performance compared to approved goals. In this regard, patterned on the approach reviewed and approved by the Department in the Orders for the 2010-2012 Plan, the Program Administrators have set savings targets that provide for an incentive pool of nearly \$86.9 million for electric PAs, and \$17.4 million for gas PAs, for a total three-year electric and gas incentive pool of \$104.3 million statewide. The Program Administrators propose to substantially maintain the performance incentive models applicable to their initial three-year plans as a basis for the 2013-2015 performance incentive model and allocations, with the possibility of the elimination of performance metrics, which decision will be made with consideration of the positions of the

<sup>9</sup> The PAs will seek approval to recover Plan related costs from the Department of Public Utilities as a part of Plan approval. Specific cost-recovery details will be the subject of separate proceedings. The requirements for those cost-recovery proceedings may be affected by Department decisions anticipated in DPU 11-120. Council and the Department. While the inclusion of performance metrics is still under review, the currently proposed model maintains the Savings Mechanism, the Value Mechanism, and Performance Metrics with uniform payout rates for all electric PAs (excluding Cape Light Compact), and for all gas PAs, in the Savings and Value Mechanisms. Overall, the performance incentive mechanism currently in place has functioned well and has been retained for 2013-2015.

Sections III.K and III.L of this Plan provide more detail on performance incentives and cost recovery.

#### 8. <u>Mid-Term Modifications</u>

In D.P.U. 08-50-A and the D.P.U. 08-50-B Guidelines, the Department directed the Program Administrators to seek Department approval for certain specified Mid-Term Modifications, including adding or terminating a program, and changes in a program budget, savings goals, or performance incentives of greater than 20 percent. D.P.U. 08-50-A at 64; D.P.U. 08-50-B Guidelines at § 3.8.2.

Subsequent to D.P.U. 08-50-A and B, the Department provided further guidance regarding the need for Department approval of proposed mid-term program modifications. Specifically, in <u>Cape Light Compact</u>, D.P.U. 10-106 (2011), the Department clarified that Program Administrators are required to seek Department approval only for a program budget modification that is 20 percent greater than the program's three-year budget. Subject to the outcome in D.P.U. 11-120, Phase II, the Program Administrators propose to apply the D.P.U. 08-50-B Guidelines, as clarified by the Department in D.P.U. 10-106, *supra*, to program modifications that lead to savings adjustments during the three years of the Plan. This will allow Program Administrators continued flexibility to make adjustments to programs that are necessary to promote innovation and efficiency without unduly burdening the administrative process for the Department as well as the PAs and other stakeholders.

As discussed in Sections II.G and III.O, the Department issued an order on May 25, 2012, opening an investigation into the mid-term modifications process in order to potentially simplify the process based upon lessons learned over the last three years. The Department called for comments on or before July 12, 2012, on its straw proposal streamlining the MTM process. The results of this ongoing process may result in Program Administrators adjusting their approach to mid-term modifications for 2013-2015. The Program Administrators appreciate the Department's development of a straw proposal and its concerns discussed in the accompanying order, as well as the Department's efforts for the technical conferences convened and facilitated by the Department on June 19, 2012 and August 16, 2012.

Section III.M of this Plan provides more detail on the mid-term modifications process currently anticipated for 2013-2015.

#### 9. Economic Development and Job Growth

An important element of the Plan is the economic impact of energy efficiency on the Commonwealth and its citizens, including job creation and retention stemming from energy efficiency programs. One way that energy efficiency affects consumers and businesses is by reducing energy costs, thereby allowing the money saved to be spent elsewhere, thus stimulating the economy. Additionally, energy efficiency programs create a wide variety of jobs, many of them tied to local communities. According to the 2012 Massachusetts Clean Energy Industry Report, energy efficiency has been adding jobs to the Commonwealth at a 10% growth rate since 2011. To quantify the job creation impacts of its energy efficiency programs, the Program Administrators engaged the New England Clean Energy Foundation ("NECEF") to update NECEF's analysis of workforce requirements and impacts associated with Program Administrator energy efficiency programs.

The Program Administrators are committed to job training for emerging clean energy industries, as well as sustainable funding of energy efficiency programs in order to maintain a consistent workforce.

Section III.A.5.b of this Plan provides preliminary results of NECEF's research.

# 10. <u>Conclusion</u>

The Plan represents the ongoing results of an unprecedented collaboration among all the Program Administrators in Massachusetts, both gas and electric, as well as diverse interested parties, and fully complies with the bold initiatives required under the Green Communities Act. The Program Administrators thank the Council, its Consultants, and other stakeholders for participating in the Plan development process and for all their efforts, analysis, and suggestions to date. The Program Administrators look forward to working cooperatively with the Council and other interested parties in reviewing this Plan and ensuring that Massachusetts customers are provided with programs that are marked by excellence and innovation, and that produce economic and environmental benefits throughout the Commonwealth.

# G. <u>Council Priorities, Sense of the Council, Council Action Plans and Individual</u> <u>Councilor Comments</u>

For ease of reference, the PAs provide the following charts detailing various activities and outcomes that were identified as Council priorities along with the location in this document where the Program Administrators discuss strategies to focus explicitly on these activities and outcomes.

# 1. <u>Council Priorities</u>

In its February 14, 2012 Resolution Concerning Its Priorities for 2012, the Council articulated its priorities for program planning, analysis, implementation, and evaluation. The PAs are committed to these priorities, including building on the initial plan, achieving all available cost-effective energy efficiency, maximizing net economic benefits through a sustained and integrated statewide energy efficiency effort, setting aggressive, achievable goals, while staying focused on bill impacts, cost efficiency and integrated program delivery. The PAs are also committed to seeking outside financing and funding and addressing any barriers to energy efficiency, where possible.

Council Priority	PA Summary Discussion
	(Details in Section III)
Support the achievement of the savings	Intense in-the-field efforts are ongoing, as documented in periodic reports to the
goals set in the 2010-2012 program plans	Council.
and the maximization of benefits.	For details, see Section II.C.
Set Aggressive and Achievable Targets for	Most aggressive savings goals for any integrated electric and gas effort ever
2013-2015 plans.	undertaken in the United States. Goal of \$8.79 billion in benefits is aggressive and
	layered on top of historic goals and achievements in the 2010-2012 period. Goals
	reflect experience-based knowledge from the initial Three-Year Plan, as well as
	available market intelligence. Goals have incrased since July 2 draft Plan.
	Eardetelle and Carting ID ID IE 1 HIA HID HID HIE
	For details, see Sections I.B, I.D, I.F.1, III.A, III.B, III.D, III.E
Continue to Improve the Cost Efficiency of	The Program Administrators meet regularly in the Residential Management
Program Delivery	Committee, the C&I Management Committee, the Evaluation Management Committee and the Low-Income Best Practices Group to review and share best
	practices, go to market strategies, <sup>10</sup> and discuss MTAC findings about new
	technologies in order to enhance cost-effectiveness. The evaluation effort which
	includes joint procurement practices demonstrates where efficiencies can be gained.
	Also, upstream initiatives are a good example of efforts to enhance cost-
	effectiveness. In addition, planning and reporting requirements are shared by the
	Program Administrators, who coordinate filings and presentations to the
	Department and Council, thus avoiding some duplication of costs and resources.
	For details, see Sections I.B., I.F.4, III.A, III.B, and III.D
Provide Support on Key Program	The sections cited below describe integration successes and plans. Bold new
Development and Implementation Needs	initiatives targeting economically challenged neighborhoods, municipalities, health
	care sector and public education. Broadly supported pre-weatherization approach
	is underway and will guide final 2013-2015 approach. Tenant-landlord barriers

<sup>&</sup>lt;sup>10</sup> "Go to market" strategies include the tactics employed by a PA to bring program services to a customer that frames the opportunities in a way that will resonate with the customer and that helps the PA to leverage both its internal and external resources.

Council Priority	PA Summary Discussion	
	(Details in Section III)	
	and hard-to-reach customers are also being targeted in community engagement strategies described in Section II.H.2. In addition, the PAs meet consistently with the Council, its Consultants, and efficiency experts to focus on continuous improvement of energy efficiency efforts.	
	For details, see Sections III.F, III.G and III.H.	
Define and Encourage Better Data Analytics and Access	The PAs are currently reporting statewide data in a consistent and timely manner. An enormous amount of data is being successfully and consistently provided in a public and transparent manner by the PAs, including DOER's PARIS database, which requires substantial PA time and resources to populate. The PAs have been working collaboratively and proactively with DOER for over eight months to discuss the purpose, challenges and strategies for developing a new, enhanced database that would provide value both to the PAs and to the Commonwealth generally. The PAs remain committed to working with DOER and other stakeholders to develop a database solution that is efficient, reliable, and useful. The PAs have identified core issues, concerns and questions and suggested next steps that they believe should be addressed before a potentially costly, new database development initiative is launched. The PAs remain committed to determining if there is a workable database solution that will provide cost-effective benefits to both the PAs and the Commonwealth in general. The PAs have included budget resources for possible new database initiatives in this Plan. Additionally, the PAs have developed and are providing new statewide data analysis tables with this Plan, which provide key statewide and PA-specific data in a user friendly format.	
	For details, see Section III.N. See also Appendix K.	
Identify Best Practices	Intense commitment to sharing of ideas and to cooperation, professional development and participation in seminars/industry groups/continuing education and innovation, such as the creation of the MTAC, are all hallmarks of the PAs' commitment to drive and embrace best practices. Hosting of Appreciative Inquiry	

Council Priority	PA Summary Discussion	
	(Details in Section III)	
	Summit and Energy Expos to drive best thinking and cross pollination of ideas - even when critical of aspects of PA efforts. Active and coordinated engagement in regulatory proceedings, such as D.P.U. 11-120, which are probing best practices in multiple areas, from planning to logistics, such as MTMs. Ongoing work of Residential Management Committee and C&I Management Committee, Evaluation Management Committee, and Low Income Best Practices Working Group. PAs are fully and intensely engaged in diverse public processes seeking out best energy efficiency practices.	
	For details, see Sections I.E, III.A.4, III.F, III.G., III.H., III.I, III.J, III.N	

## 2. <u>Sense of the Council Regarding the Three-Year Plans (2013-2015)</u>

In its June 12, 2012 Summary of EEAC Discussion – Sense of the Council Regarding the Three-Year Plans (2013-2015), the Council discussed its expectations on what the PAs should include and specifically address in the July 2, 2012 draft Gas and Electric Energy Efficiency Plan. The PAs addressed these expectations in the July 2, 2012 draft Plan, including reassessment of savings goals, costs and cost drivers, innovation in pursuing aggressive and sustainable savings goals and best practices, and have continued to review these areas of interest and update the Plan accordingly for this September draft of the Plan. The PAs are also including action plan summaries for the Council's convenience in Section I.G.3 below

Sense of the Council	PA Summary Discussion
Reassessment of Savings Goals	The PAs have adjusted proposed savings goals to take into account comments
Reassessment of Savings Goals-where	received from the Council, Council consultants, and other stakeholders. Findings
appropriate, considering all-cost-effective	from recently completed evaluation studies and other market intelligence has also
mandate, the Council's priorities, including	been factored into proposed savings goals. National Grid, NSTAR, and Western
sustainability, cost drivers and bill impacts,	Massachusetts Electric Company ("WMECO") have increased electric savings
determine whether the PAs can increase	goals over the nation-leading 2.5 percent level. On the gas side, notwithstanding
savings goals for both gas and electric program	serious challenges from EM&V results, Berkshire, Columbia Gas, New England
portfolios, supported with scenario analysis	Gas, and Unitil have all increased savings goals above April 30 <sup>th</sup> levels. Where
where helpful. This should include a detailed	PAs did not increase goals, such action was taken only after review of EM&V

Sense of the Council	PA Summary Discussion
explanation as to how the ultimate determination was made.	results and/or unique service area challenges. Following the July 23, 2012 Council resolution, all PAs have further increased savings.
	For details, see Section III.B.1.h.
<i>Costs and Cost Drivers</i> Include the complete analysis, methodologies used, assumptions, background, data sources, market uncertainties, etc. used to analyze the cost drivers and build the budgets. Connect the cost drivers to initiatives contained within the programs and indicate their effect—both positive and negative. Factor past actual costs into estimates for the 2013-2015 gas and	The PAs have carefully examined cost drivers, including sector cost trends, the impact of CHP in 2011 and 2010, C&I cost drivers, upcoming changes in federal codes and standards and resulting changes to program impacts, residential sector cost and increasing reliance on savings to be obtained in that sector in the next three-year plan, production and savings, and gas costs and evaluation impacts. Detailed discussion is provided in this Plan. As a key milestone, the PAs made presentations on these issues to the Council in July and September 2012. For a detailed discussion, including multiple tables, see Section III.D.
electric plans. <i>Innovation</i> Innovation in pursuing aggressive and sustainable savings goals—provide specific and detailed information as to how Point 380, the January 10, 2012 Public Comments, the Appreciative Inquiry and the Synapse economic study were reviewed and used to inform, enhance and deliver the gas and electric plans.	New initiatives targeting economically challenged neighborhoods, the healthcare sector, municipalities and public education have been directly informed by January 10, 2012 public comments, Appreciative Inquiry and Council comments. The Point 380 Study has informed the market segments that should be targeted in this Plan and continues to be used as a tool to inform "go to market" strategies. The Synapse study confirmed the PAs' expectations with respect to the economy for 2013 -2015, and provided customer interviews reviewed by the C&I Management Committee to help develop enhanced integration strategies for 2013-2015. Synapse did not project a major economic boom or major recession in 2013 -2015, and PA goals similarly are not predicated on extreme economic swings as compared with current conditions.
	For additional, more detailed discussion, see Sections I.E, III.A.4, III.B, III.F, III.G, III.H., III.I, III.J
Action Plans For each sector and key related programs or initiatives (i.e., those that have a major impact on savings/benefits or that are associated with	The PAs strongly emphasize that this Plan is an integrated document with multiple parts interrelating. In order to fully appreciate and understand the PAs' approach to addressing key sectors, the provisions of the entire Plan need to be considered. In particular, the most detailed descriptions of program plans and action strategies,

Sense of the Council	PA Summary Discussion
a major driver of costs), provide an action plan with defined goals, deliverables, timelines and methods of evaluation (working within the	including key goals and dates, are within the program descriptions or other applicable sections within this Plan.
EM&V framework).	For additional, more detailed discussion, see Sections I.G.3, III.F, III.G., III.H, III.I.
<i>Best Practices</i> For each sector and related programs, explain how best practices were reviewed and modeled across PAs, and then used to develop and implement best practices across all PAs' gas and electric plans.	The sharing of best practices is an activity that occurs consistently within the C&I Management Committee, Residential Management Committee, Low Income Best Practices Working Group, and the Evaluation Management Committee. The sharing of these best practices results in dynamic program efforts that evolve over time. The program designs in each sector are the cumulative result of distilling best practices in the field and from the industry. These designs were developed through the C&I Management Committee, Residential Management Committee, and Low Income Best Practices Working Group and were developed only after sharing early drafts with the Council's Consultants and considering the Consultants' comments. Early draft designs were also shared with individual Councilors in order to allow them to weigh in with suggestions and recommended best practices. The PAs also developed checklists of all Councilor comments on the April 30 short form draft plan as well as a report on suggestions coming out of the Appreciative Inquiry Summit in order to help systematically review recommended best practices. The PAs have proactively and aggressively sought out the best thinking on energy efficiency, both critical and supportive, to better inform this Plan – no other state has embraced the open Appreciative Inquiry Summit process with respect to energy efficiency, nor the level of PA cooperation and collaboration. For additional and more detailed discussion, see Sections I.E, III.A.4, III.F, III.G., III.H., III.I, III.J, and III.N.

## 3. Action Plans for the Three-Year Plans

On June 18, 2012, the Council voting members circulated an Action Plans document for the next three year plan. The Council explained that it is an extension of the Sense of the Council prepared on June 12, 2012, and represents the specific requests of voting Council members. The Council further explained that it does not supersede the Council priorities, but requests more planning on the most significant programmatic and market sector issues to the voting Council.

In the following stand-alone section, the PAs provide Action Plans with respect to each of the 12 topics requested by the Council. The PAs strongly emphasize that this Plan is an integrated document with multiple parts interrelating. In order to fully appreciate and understand the PAs' approach to addressing each of these 12 items highlighted by the Council, the provisions of the entire Plan need to be considered. In particular, the most detailed descriptions of program plans and action strategies are within the program descriptions or other applicable sections within this Plan. The PAs recognize, however, that having a separate section highlighting action items and key milestones is useful and directly responsive to Council requests. Accordingly, the PAs have summarized their action plans with respect to the 12 items noted by the Council below.

Council Request	PA Action Plan	Applicable EM&V Studies
1. Enhanced fuel integration through program delivery in the C&I sector	The PAs have made significant progress integrating electric and gas service delivery in the C&I sector. There has been significant progress in providing customers with a uniform message about energy efficiency. Examples of current efforts that have contributed to integration include but are not limited to cross training for PAs and vendors, consistent requirements and post inspection verification for contracted vendors, continued support of the MTAC process, and the combined screening tool. Additional efforts focused on fuel integration will continue in 2013.	Large C&I - Process Evaluation of the Large Commercial and Industrial Energy Efficiency Programs included in the 2011 Annual Report.
	<ol> <li>For 2013, additional gas measures will be evaluated for inclusion in the C&amp;I Direct Install initiative.</li> <li>Although PAs encourage comprehensive Technical Assistance ("TA") studies, these efforts are supported and therefore directed by both the PA and the customer. To encourage customers to consider comprehensive gas and</li> </ol>	

Council Request	PA Action Plan	Applicable EM&V Studies
	electric opportunities, the PAs will require the consideration of combined gas and electric opportunities in order to be eligible for TA funds.	
	3. In those service areas which have separate gas and electric PAs, opportunities may exist for more formal strategies including cross-sales support and combined MOUs. NSTAR and National Grid will develop and test these concepts in the cities of Boston and Worcester. Although initial efforts are with two large PAs, lessons learned and best practices will be shared with the other PAs. Results reviewed at the end of 2 <sup>nd</sup> quarter of 2013 and best practices expanded to all PAs/communities.	
	4. The PAs will also provide continued formal statewide gas and electric integration training to staff with the purpose of: (1) Increasing networking among the PAs so the electric and gas PAs can meet with their counterparts increasing the ability to share knowledge; (2) Training electric staff on how they may identify gas measures and training gas staff on how they may identify electric measures (and potential leads) for the partner PA when at customer site visits; (3) Developing a closer partnership between the Cool Smart/GasNetworks' rebate initiatives; and (4) Development of an Integrated Gas & Electric Working Group.	
	For details, see Sections I.E.4, III.F.3, and III.F.6.d.	
2. Community mobilization models	Community-based pilots developed during the last three-year plan provided valuable lessons and were instrumental in identifying outreach challenges and barriers to participation that exist in certain communities. Over the course of the next three years, the PAs plan to continue working closely with community organizations and	Community-Based Partnerships 2011 Evaluation Final Report included in the 2011 Annual Report. A study to review the
	advocates to enhance the engagement process as a means to increase	Northampton and Pittsfield

Council Request	PA Action Plan	Applicable EM&V Studies
	program participation levels.While the PAs acknowledge there are varying scopes for community-based engagement efforts, there is also acknowledgement that having an established framework to serve as a common delivery model across PAs may be beneficial for achieving and measuring success. The PAs also recognize the frame work needs to be flexible enough to adjust for size and scope, yet common core elements will be designed to yield measurable energy savings and benefits to the community participants. Examples of core components include, but are not limited to:	commercial outreach efforts is planned for 2012.
	creating a formalized application process, establishing engagement specific saving goals and reporting process, and developing a performance-based incentive mechanism. Projected Milestones:	
	<ul> <li>PAs will develop a statewide framework which incorporates an application process, establishing a community specific saving goals and reporting process, and developing a performance-based incentive mechanism by the end of Q3 2013.</li> </ul>	
	Each PA will work with their internal staff, implementation vendors, and community organizations (where applicable) to introduce and incorporate the formalized process to planned engagement activities by Q4 2013.	
	For details, see Sections III.H.2.	
	See also the details and dates with respect to the new Efficient Neighborhoods+ initiative in Section III.F.6.b.i.	
3. Hard to reach and lower	Building on the successful community engagement efforts and low-	Potential study to review the

Council Request	PA Action Plan	Applicable EM&V Studies
income strategies, including understanding and addressing the 60-120% of state median income customer segment	income programs, the PAs plan to develop a new initiative called Efficient Neighborhoods+. This initiative will target lower to moderate-income consumers in designated communities and neighborhoods. As an extension of the Home Energy Services ("HES") core initiative, Efficient Neighborhoods+ is intended to provide significant energy saving benefits to customers who live in urban neighborhoods with older housing stock and are often financially constrained from making energy efficiency investments. In addition to the benefits provided by the HES core initiative, Efficient Neighborhoods+ will include an enhanced incentive structure designed to make energy efficient improvements more affordable for consumers living in these sometimes harder to reach neighborhoods.	2013 enhanced strategies to increase penetration into hard to reach markets to be launched in late 2013.
	<ul> <li>Projected Milestones: <ol> <li>PAs intend to define target neighborhoods and finalize initiative design (including incentive structure) by the end of Q1 2013.</li> <li>PAs plan to test this initiative in May-August, 2013. This timeline will serve the secondary goal of maintaining a steady work flow for IICs and HPCs.</li> <li>Monthly reporting of the uptake will be submitted by the lead vendors to the PAs.</li> <li>PAs will assess results and report to Council in Q1 2014.</li> </ol> PAs plan to include LEAN in the initiative design and implementation phases to ensure a fully integrated cross-sector approach. For details, see Section III.F.6.b.i. <i>See also</i> III.H.2.</li></ul>	
4. Enhancements to the multi-family program,	The PAs will continue integration efforts in multi-family facilities to provide consistent messaging and seamless delivery to customers	Potential study to review the initiative to streamline

Council Request	PA Action Plan	Applicable EM&V Studies
including integration of commercial and residential services that result in increased penetration with renters	<ul> <li>within this unique sector. The PAs have developed effective strategies and made great strides toward integration of program delivery services during the 2010-2012 three-year plan. For example, the PAs discovered that condominium owners within this initiative view themselves and act similar to the single family homeowner. In an effort to meet the condo customers' expectations, the PAs expanded the HEAT Loan eligibility and allowed for single unit assessments where warranted. In 2013, all PAs plan to offer a coordinated facility assessment, regardless of meter type, and a packaged offer to a facility, based on the positive experiences seen by some PAs that previously implemented this approach. To further increase penetration with renters, PAs will enhance efforts to target landlords, property management firms, building management, building operator trade associations, and design professionals. See Section III.H. PAs will also consider stakeholder comments and ideas generated at the Appreciative Inquiry Summit in May 2012.</li> <li>Milestones</li> <li>PAs will develop a statewide template which incorporates measures and incentives into a packaged portfolio for presentation to the facility owner by the end of Q2 2013.</li> <li>Each PA will work with their internal staff, implementation vendors, the Multi-Family Market Integrator and PA data support teams to implement a seamless process by Q4 2013</li> <li>PAs plan to engage multi-family stakeholders in a focus group setting to assess the effectiveness of new enhancements and future program planning by Q1 2014. Dates of implementing marketing tactics will be dependent on PA goal attainment.</li> </ul>	delivery of packaged, comprehensive energy efficiency services to the multi-family sector to be launched in late 2013.

Council Request	PA Action Plan	Applicable EM&V Studies
5. Implementation of pre- weatherization measures in residential services as determined through the value to greater savings	As discussed previously at Council meetings, the PAs offered limited time incentives from May to July 2012 for combustion safety repairs, knob and tube wiring inspections, or repair of improper dryer venting. Up to \$1,000 has been included for knob and tube upgrades and remediation of moisture in the HEAT Loan. In Q3 2012, the evaluation contractor is expected to provide preliminary results, and full results are expected in Q4 2012. Evaluation results will inform initiative design in Q1 2013 with expected implementation at the end of Q2 2013.	Ongoing study to review the 2012 pre-weatherization barrier initiative expected to be completed shortly.
6. A consistent and more comprehensive approach with municipalities	For details, see Section III.F.6.a. The PAs recognize that municipal customers have unique barriers and challenges to adopting energy efficiency. Effective in 2013 the PAs will consider broader adoption of a dedicated turn-key track within the C&I Retrofit Program to assist in overcoming these barriers and providing closer alignment with the Green Communities division of the Office of Energy and Environmental Affairs. National Grid and NSTAR will implement a dedicated key track for municipal customer within the C&I Retrofit program in 2012 and will share experiences with other PAs. This new approach is a core benefit of this Plan. Review by all PAs of this new approach being implemented by NSTAR and National Grid will occur in the second quarter of 2013.	None currently planned; a customized approach could be developed based upon future plans.
7. Targeted strategies for the midsized commercial market (greater than 300 kW, not account managed)	For details, see Sections III.F.6.b.i., III.F.6.d, and III.H. National Grid historically served these customers as managed accounts with implementation support through contracted program expediter ("PEX") vendors. In 2012, NSTAR created a tiered sales force whereby all accounts above 300 kW are now assigned and managed. NSTAR also adopted the National Grid model with a	Large C&I - Process Evaluation of the Large Commercial and Industrial Energy Efficiency Programs included in the 2011 Annual

Council Request	PA Action Plan	Applicable EM&V Studies
	<ul><li>stable of contracted PEX vendors. By 2013, WMECo will also follow this model. Effectiveness will be shared and reviewed within C&amp;IMC.</li><li>For details, see Section III.F.6.d.</li></ul>	Report. 2012 Massachusetts Umbrella Marketing Evaluation Report included in the 2011 Annual Report. A study to assess mid-sized C&I customer needs is planned for 2012.
8. Targeted strategies for commercial real estate, including resources for building performance management tools, as well as potential behavior programs and increased penetration with lessees	These three efforts are being targeted comprehensively through an MOU strategy. In order to achieve persistence, multi-year corporate engagement is critical. The barriers here include lease structures, owner/management structures and buy-hold versus flip business models. NSTAR and National Grid have been working with several large commercial property owners/operators and are currently testing some concepts to begin addressing these barriers. By second quarter of 2013, progress will be reviewed and actions adjusted in response to lessons learned. In parallel, the PAs are also progressing on the Office of the Future effort. This is focused on the technical opportunities for deeper savings along with the associated cost challenges. National collaboration has provided several initial technical projects focused on system integration techniques to provide deeper savings. Although cost effective, these projects were several orders of magnitude more costly than traditional approaches. Opportunities to fine tune the balance between budgets and savings exist. NSTAR and National Grid are in talks with several commercial property owners to implement up to 12 projects which will guide efforts	A study to assess mid-sized C&I customer needs is planned for 2012. A study to develop customer profiles for C&I customers is planned for 2012.
	forward. An external project manager and consultant team has been retained. With buy-in from property owners, implementation will be targeted for 2013 and results available for review in 2014.	

Council Request	PA Action Plan	Applicable EM&V Studies
	For details, see Section III.F.6.d.	
9. Targeted strategies for healthcare that meet the needs of both large academic medical centers as well as smaller healthcare facilities	The PAs commit to a continued focus on this customer sector. MOUs are already in place with several health care sector customers leading to significant savings in this important sector. The PAs continue to work closely with customers in this sector to refine energy efficiency services in a meaningful way. These efforts will continue in this and other sectors in 2013 – 2015.	A study to assess mid-sized customer needs is planned for 2012.
	MTAC has also begun work with the Fraunhofer Center for Sustainable Energy Systems CSE, located in Cambridge, Massachusetts. Fraunhofer CSE, part of the international Fraunhofer applied research organization, specifically focuses on building energy technologies. Along with supporting MTAC's overall proactive charter, they will be supporting the effort of identifying and addressing opportunities for equipment specific to the healthcare industry. Key milestone: initial findings are expected to be reviewed in 1st quarter of 2013 and will guide the direction of the effort going forward.	
	For details, see Sections I.E.2, III.F.1, III.F.6.d, and III.H.1.	
10. Enablement for statewide data management and statewide data reporting in a consistent and timely manner	As discussed in more detail in the Council Priorities above, the PAs are currently reporting statewide data in a consistent and timely manner on a monthly, quarterly and annual basis. There is an enormous amount of data that is being successfully and consistently provided in a public and transparent manner by the Massachusetts PAs, including DOER's PARIS database, which the PAs have populated throughout the Plan term. The PAs remain committed to developing database solutions that will provide cost-effective benefits to both the PAs and the Commonwealth in general. Key milestone: PAs participate in database webinar hosted by DOER,	None currently planned; a customized approach could be developed based upon future plans.
	which is to be schedhuled by DOER.	

Council Request	PA Action Plan	Applicable EM&V Studies
11. Roadmap to organizational structure and staffing resources, including systems for best practices review, customer experience and satisfaction in each sector	<ul> <li>For details, see Section III.N. See also Appendix K.</li> <li>Organizational structures adopted by individual PAs have evolved over time to address evolving organizational objectives and cost-efficiencies in operations. As concretely demonstrated by the budgets provided in this Plan, each PA is committed to maintaining sufficient staffing levels, supplemented where necessary and appropriate with external vendors, to continue to deliver successful energy efficiency services to all customers. Each PA is acutely focused on identifying and implementing strategies and tactics that lead to an enhanced customer experience and high levels of customer satisfaction. In addition, each PA is committed to providing staff with ongoing education and training in support of keeping efforts successful. Each PA also has a dedicated senior experi who sits as a Council member and who stands ready to meet with and talk to other Councilors.</li> <li>The PAs also anticipate continuing to leverage resources by sharing common resources. Examples of where this has been successful include but are not limited to the technical review of potential new technologies through the MTAC, sharing evaluation resources, joint program design efforts, joint marketing efforts, having one or two PAs staff meetings and reporting back to the group. The PAs commit to continue to leverage resources between each organization as a way to manage costs and overall efficiency.</li> <li>Customer experience and satisfaction are also objectively reviewed and measured through the comprehensive EM&amp;V framework adopted in Massachusetts and proposed for continuation in 2013-2015. Approximately 4 percent of the overall budgets for the PAs' energy efficiency efforts are dedicated to EM&amp;V work.</li> </ul>	Large C&I - Process Evaluation of the Large Commercial and Industrial Energy Efficiency Programs included in the 2011 Annual Report.

Council Request	PA Action Plan	Applicable EM&V Studies
	For details, see Sections I.E, III.A.4, III.B.4, III.B.5, III.F, III.G, III.H., III.I, III.J, and III.N.	
12. Increased statewide marketing and statewide consistency in branding and messaging efforts including the use of the Mass Save <sup>®</sup> mark to reinforce seamless program offerings across the state	<ul> <li>The key themes for the Statewide Marketing efforts for the 2013-2015 planning cycle are as follows:</li> <li>Statewide Marketing's role is to define who and what Mass Save<sup>®</sup> is and what it means to the customer</li> <li>Statewide Marketing will take a strategic approach to message and graphically tie in the PA Brand Logos with the Mass Save mark to create a strong association and clarity of message</li> <li>Statewide Marketing will utilize the segmentation work identified by the RMC and C&amp;IMC so we can better and more consistently target customers from a program and statewide awareness level.</li> </ul>	<i>Phase II (2012): Umbrella</i> <i>Marketing</i> included in the 2011 Annual Report. A follow up study which will include post-campaign analysis is planned for 2012.
	<ul> <li>A request for proposal ("RFP") was issued in July 2012 for a new advertising agency to create and execute communications for the Statewide Marketing Working Group. The PAs continue to review the proposals and make a decision on a new agency after candidate interviews in October 2012. The PAs will implement an agency review process semi-annually to keep themselves and the agency on track with a formal review mid-2014 prior to considering a contract renewal for the final year. As part of that RFP process, the winning agency will provide the PAs with recommendations and suggestions for a 2013 communications plan, which can be leveraged and built upon for development of the PAs' 2013 campaign to be in market Q1 2013. The 2013 plan will address the following:</li> <li>PAs' communications strategy by sector will be more diverse and targeted and yield an improvement in awareness.</li> <li>A need for increased spending has been identified so that the PAs can adequately cover at least nine months versus six</li> </ul>	

Council Request	PA Action Plan	Applicable EM&V Studies
	months of activity in the market to support specific program efforts. This will also be accomplished by a selective and targeted use of the appropriate channels and media weights.	
	• Mass Save Style Guidelines will be re-evaluated by the PAs with the agency to determine their effectiveness and usability and will be re-issued following this refinement within the first half of 2013.	
	• The 2014 and 2015 campaigns will be in market within the first quarter of each year to complement the marketing activities of the individual program communications.	
	From a market research perspective, the PAs will work with the EM&V team to conduct a pre/post campaign study. Through the PAs' ad agency, the PAs will implement copy testing. The pre-test will commence in Q1 2013 prior to the campaign being in market and will be conducted by sector and will be compared to the same time in the prior year. The post test will commence immediately following the conclusion of the campaign in Q4 2013. The copy test will be conducted prior to creative execution in Q1 2013 so that the PAs can be sure they have the right communication in the market in that it is meaningful to the target and the channels the PAs elect to use are appropriate. MassSave.com will be evaluated for content, usability and improvements and a team established to maintain its integrity.	
	As mentioned above, MassSave.com will be evaluated within Q1 2013 with a re-launch in Q2 2013. Subsequent reviews and evaluations will take place quarterly to maintain its integrity and technical prowess. The PAs will continue to feature all the PAs' brands in conjunction with use of the Mass Save service mark per the findings from the Umbrella Studies, which is also consistent with	

Council Request	PA Action Plan	Applicable EM&V Studies
	the PAs' goal to convey who and what Mass Save is.	
	Campaign tracking was introduced as a new process in 2012 and will continue for each campaign. This activity will be set up at the beginning of each campaign prior to launch and reviewed monthly and then at the conclusion of each campaign year. The tracking results will be utilized to plan going forward into the next year. Tracking will include the number of customers visiting MassSave.com, what they review and how much time they spend. Surveys among visitors will be conducted on a half-year basis for further learning.	
	For details, see Sections III.F.2 and III.H.	

# 4. Individual Councilor Comments on 4/30/12 Short Form Plan

Under the process developed by the PAs and the Council, the PAs submitted their short form draft of the Plan on April 30, 2012 and an expanded, full draft on July 2, 2012. Following those submissions, the PAs solicited and received feedback from individual Councilors both in writing and in individual meetings. The PAs collated and categorized the written comments from Councilors on the April 30 draft, as reflected in the chart attached as Appendix D, and considered both written and oral comments from Councilors in building the July 2 and September 19 drafts of the Plan. The PAs appreciate the time and effort that the Councilors' have devoted to providing comments on the draft Plans. The PAs have endeavored to address these comments wherever possible (see tables above which capture many of these comments), but given their sheer number, complexity and interconnectedness with other issues, the PAs do not provide specific references in the Plan to each and every comment. There are some instances in which the PAs have not addressed comments directly because the PAs respectfully disagree with such comments after consideration. Accordingly, the PAs look forward to continuing discussions on these issues with Councilors.

# 5. <u>Council Resolution of July 23, 2012</u>

In its July 23, 2012 Resolution Concerning Its Priorities for 2012, the Council provided many positive comments on the PAs' July 2, 2012 draft plan. The Council also provided comments and suggestions for enhancements as required by the GCA on the PAs' draft plan. The Council commended the PAs on the success achieved during 2010-2012, including Massachusetts' number one ranking for energy efficiency by the American Council for an Energy-Efficient Economy. The Council recognized that the PAs are going where no energy efficiency providers have gone before with PA collaboration that is unparalleled. The Council applauded the cooperation among PAs, the Council, its consultants and stakeholders. The Council found that the PAs' Plan "is well-written, responsive to input of the EEAC and its consultants, reflective of stakeholder feedback, and worthy of Massachusetts' nation-leading status." The Council provided comments and suggestions on ten topics following the July 2, 2012 draft of the Plan. The PAs are committed to working to address the Council's comments where possible and as discussed below and throughout this Plan. As demonstrated by the increased savings and decreased costs in this version of the Plan, the PAs have worked diligently to be responsive to the comments of the Council.

Council Resolution	PA Summary Discussion		
<ul> <li>Energy Savings Goals</li> <li>The Council believes that <ol> <li>PA-proposed goals in the July Plan are low.</li> <li>Benefit cost ratios of 3.19 for the electric programs suggest the PAs can pursue additional energy savings.</li> <li>PA programs and goals must be aligned with the Clean Energy and Climate Plan (CECP).</li> <li>PA goals should be increased to be consistent with the trajectories in the CECP "in pursuit of all available cost-effective energy efficiency pursuant to the GCA."</li> <li>PA goals need to increase "without increasing costs to utility customers."</li> <li>Gas PAs should "increase the number of training opportunities with their vendors, as well as colleges and technical schools to expand the technical capacity in thermal applications and enable greater achievement of savings."</li> </ol></li></ul>	<ol> <li>After careful analysis of cost drivers, PA variances, potential savings, performance incentives, and customer bill impacts, and after productive discussions with the Consultants and other stakeholders, the PAs are proposing higher goals than in the July Plan, which they believe can be achieved in a cost-effective and sustained manner. To the PAs' knowledge, these are the highest savings targets ever proposed for an integrated statewide effort. For additional discussion, see Sections I.B, I.D, I.F.1, III.A, III.B, III.D, and III.E.</li> <li>The PAs continue to seek all cost effective energy efficiency as mandated by the GCA and are committed to achieving deeper savings, which in some instances can correlate with lower BCRs. But several factors affect the TRC test and BCRs do not necessarily always correlate with deep savings. The PAs continue to seek robust BCRs in order to keep programs cost effective through normal programmatic transitions. In response to BCR questions, the PAs have developed and provided a detailed new table providing core initative level BCR analysis at both the statewide and PA-specific level. The table indicates increasing convergence among PAs on BCRs, especially at the portfolio level. For additional discussion, see supplemental statewide summary tables provided with this Plan; see Sections III.D.1 and III.D.4.</li> </ol>		
	3. Proposed savings targets are projected to attain environmental benefits that are aligned with the CECP. For additional discussion, see Section III.P.		
	4. Proposed savings targets are on a favorable trajectory to support CECP objectives. Most tellingly, the savings goals provided in today's filing include the incrementally higher savings trajectories for each of 2013, 2014, and 2015, which is an important priority of Councilors. In addition, the PAs had productive discussions with the		

Council Resolution	PA Summary Discussion		
	Consultants, DEP and DOER on this issue. PA goals are set consistent with the GCA's mandate to pursue all available cost- effective energy efficiency and Department precedent. The Commonwealth's climate plan is distinct from the GCA and does not impose a statutory or regulatory mandate on PAs or other industries. The PAs are committed to achieving GHG reductions in a manner consistent with the CECP goals, but must do so within the confines of the regulatory requirements of the GCA and the Department. For additional discussion, see Section III.P.		
	5. Since the July Plan, each PA has been focused on increasing savings targets and reducing costs. This has been an iterative process informed by Council comments, discussions with EEAC consultant team, and feedback from other stakeholders. All PAs are increasing savings goals from July Plan, diligently following up on the Council's request. Each PA is identifying budgets needed to achieve higher savings targets while being mindful of EEAC concerns on costs. The PAs emphasize that savings, costs and performance incentives are interlinked. For additional discussion, see Sections I.B, I.D, I.F.1, III.A, III.B, III.D, and III.E.		
<b>Benefits</b> The July Plan estimates \$8 billion in total benefits from the 2013-2015 electric and gas energy efficiency programs. This level of total benefits is impressive and demonstrates the significant value of cost-effective energy efficiency for consumers, businesses, and the Commonwealth.	The September Plan estimates \$8.79 billion in total benefits for 2013-2105. For additional discussion, see Sections I.F.1 and III.A.		
<b>Deeper Savings</b> PAs should have continued focus on deeper savings strategies, which should lead to greater savings for more customers, in all sectors, throughout the decade.	The PAs' strategies in all sectors focus on serving more customers and increasing comprehensiveness. The PAs are focused on streamlining the participation experience in all sectors and making efforts more customer-focused ( <i>i.e.</i> , addressing unique needs by segments of customer base).		

Council Resolution	PA Summary Discussion
The plan should highlight the deeper savings strategies proposed for all customer segments. PAs are encouraged to implement deeper savings strategies in communities and neighborhoods, including the harder- to-reach/harder-to-serve customers, and carry deeper savings strategies through to the commercial and industrial sector, including well-designed MOU practices with a specific focus on small and medium business customers, including commercial real estate, municipal and healthcare facilities.	For residential and low-income customers, the PAs have strong commitments to investigate tenant/landlord split incentives barriers; assess packaging incentives in HES; target 60% - 80% of average median income through Efficient Neighborhood+ initiative (in development); assess current pre-weatherization incentives informed by 2012 evaluation findings; focus on early retirement of boilers in HES; develop an integrated HVAC/Heating equipment early retirement incentive by Q2 2013; and provide enhanced incentives for Top Ten appliances. In the low-income sector, PAs will continue funding comprehensive whole-house solutions. For multi-family, PAs will look to expand the availability of the HEAT Loan to condominium owners and coordinate between Residential and C&I teams to increase comprehensiveness in multi-family facilities. The PAS hired a vendor to identify efficiency opportunities in the healthcare industry with a specific focus on large medical equipment. The PAs continue to support energy efficiency efforts with municipalities, Green Communities, wastewater and water treatment plants and in the property management/real estate sector. For additional discussion, see Sections III.F, III.G and III.H.
<b>Program Costs</b> Costs to achieve the goals are expected to be reduced, taking into account the cost ranges identified by the EEAC consultants. PAs should provide different scenarios to show what would be needed in terms of program budgets to get to the level of savings goals presented by the Council Consultants. These scenarios should answer the following questions: What additional actions must the PAs perform, and what would be the necessary budget levels? What would be the benefit-cost ratios of these scenarios?	PAs have been engaged in extensive cost and cost driver analysis and modeling. Since the July Plan, there have been intensive efforts by and productive and frequent meetings/calls with the PAs/Consultant on cost drivers. The key drivers in discussion are: EM&V results, new developments (including upstream lighting, upstream HVAC, behavioral programs, CFLs vs. LEDs, addition of RCS to energy efficiency plan), Codes & Standards, CHP levels, measure mix, and EM&V costs. This process has allowed a good faith understanding of costs drivers, with goal of achieving consensus on costs. The PAs have reduced electric costs as compared to the July draft. PAs not proposing to achieve statewide targets due to unique service area characteristics have provided information and scenario analyses on the cost to achieve targets in the appendices. The gap between savings targets and the PAs' proposed savings level has been

Council Resolution	PA Summary Discussion
	materially reduced. Efforts to achieve these reduced differences have been the core focus of much PA effort. For additional discussion, see Sections III.D and IV, Apps. G and H.
<b>Bill Impacts</b> PAs, the DPU, and the EEAC and its consultants will continue to work together to provide a bill impact model that accurately captures overall impacts for customers in a transparent, consistent and comprehensive manner.	On August 16, 2012, the Department announced at a meeting of the Bill Impacts Working Group that it intends to return to the use of traditional bill impacts. Based on a historical review and reexamination of the goal of bill impact models, the Department proposed to use traditional bill impacts in 2013-2015. Comments were filed with the Department by September 14, 2012, and the PAs support the Department's customer-focused proposal for the reasons detailed in their September 14, 2012 comments. For additional discussion, see Section III.E.
Participation PAs will work on properly and precisely defining program participants, which will facilitate a more realistic estimation of market penetration, avoid double counting of customers, and better facilitate the bill impact analysis. To aid in transparency of programs, PAs will distinguish customers from products by sector to better demonstrate program penetration and customer benefits, including for heating oil and delivered fuel customers served through the electric programs. PAs will share the participant data with the Council and interested stakeholders in a transparent and timely manner.	The PAs recognize the development of common definitions as a core priority and have been diligently working toward common definitions. The RMC and the C&IMC each met with the tables group in order to agree on common participant definitions for 2013-2015. The definitions resulting from these discussions are included in this Plan. See Section III.D.3 and Section IV, Appendix M.
Statewide Database Voting Councilors are encouraged by the potential of enhanced transparency to programs and more timely access to program data. We look forward to continue to investigate, establish, and implement systems in collaboration with the PAs and Council Consultants that work to meet these objectives.	The Program Administrators will continue to collaborate with the Council to explore and develop options that are timely, appropriate and efficient for all users. For additional discussion, see Section III.N.

Council Resolution	PA Summary Discussion		
<b>Statewide Marketing</b> Brand recognition and awareness is a critical element to the engagement of program participants and increasing participation in programs. The Plan should have more detail on the statewide branding efforts for 2013-2015, including the efforts to emphasize and increase awareness of the Mass Save brand, implement community engagement initiatives and associated budget, and heighten awareness of the energy efficiency programs throughout the Commonwealth and all the customer sectors.	The PAs are continuing a strong marketing campaign, and recently met with DOER to share ideas on branding, marketing, and education. The PAs look forward to continuing productive conversations with DOER on statewide marketing issues. The PAs have issued an RFP for advertising services and will be interviewing finalists at the end of October. The vendor selected for this RFP will help inform statewide marketing efforts for 2013-2105. In addition, the PAs incorporate into this Plan results of and lessons learned from the Umbrella Marketing Study. For additional discussion, see Sections III.F.2 and III.H.		
Inconsistencies and Variations Across the PAs There are significant variations and inconsistencies in benefit/cost ratios, savings and savings targets, costs, and cost per unit savings across the PAs. The PAs need to provide justification for or resolve these variations in detail.	At the September 11, 2012 EEAC meeting the PAs put forth a detailed presentation on the drivers of appropriate cost variations among PAs as a follow up to the Council's request. As noted in that presentation, which was supported by extensive statewide data, some variations in savings goals and cost to achieve are appropriate due to unique characteristics in service territories. Both the EEAC and the Department have supported variances for the current Plan. Each PA has unique expertise and knowledge regarding their individual customer needs. Prior to 2012, and to a degree for 2012, multiple different assumptions/EM&V results were used and approved for each PA. The key developing trend for 2013-2015 is fewer variances. Cost to achieve and costs and savings estimates are converging due to intense efforts of the C&IMC, RMC, LI Best Practices, and common assumptions working group to develop common program designs, common definition of participants, the TRM, and the statewide EM&V framework. PAs with robust C&I customer bases have deeper savings opportunities to mine and those savings can be achieved less expensively than low-income or residential savings. For additional discussion, see Section III.D.		
PA Performance Incentives	Discussions on PI are ongoing, with strong PA and consultant commitment		
Performance incentives are an integral part of the planning process and program implementation. The	to the current overall model. Performance incentives are closely tied to savings goals. The current structure was carefully negotiated and reviewed		

Council Resolution	PA Summary Discussion
Council will review the overall framework of the current performance incentive model, with the PAs and Council consultants, to optimize and calibrate the current structure including metrics. The Council will review the performance incentive model, including the 75% threshold and the incentive cap, and work with the PA and EEAC consultants to potentially modify specific details of the overall performance incentive model.	by the DPU; PAs are firmly advocating that the pool and the thresholds remain proportionately consistent with the current plan. The PAs are considering performance metrics, including the possibility of eliminating the metrics component altogether (a position that has support from several key parties) or a more a limited number of metrics. For additional discussion, see Sections III.K.

# II. PROCEDURAL BACKGROUND

## A. <u>The Green Communities Act</u>

The Green Communities Act was signed into law on July 2, 2008. The legislation promotes enhanced energy efficiency throughout the Commonwealth and requires the Program Administrators to develop energy efficiency plans that will "provide for the acquisition of all available energy efficiency and demand reduction resources that are cost effective or less expensive than supply." G.L. c. 25, § 21(b)(1). Electric and gas Program Administrators, respectively, are required to submit a statewide electric efficiency investment plan and a statewide natural gas efficiency investment plan on or before April 30, 2012 to the Council.<sup>11</sup> The contents of those plans, which are specified in the statute, are to be prepared by the Program Administrators in coordination with the Council. Id., at § 21(b)(1)-(2). In meeting that statutory deadline, the Massachusetts gas and electric Program Administrators worked collaboratively to prepare a Plan that represents the collective efforts and objectives of the Program Administrators, and is intended to meet statutory requirements. In accordance with the schedule and processes developed with the Council for the 2013-2015 Plan, on April 30, 2012, the electric and gas Program Administrators submitted their short form initial draft 2013-2015 three-year energy efficiency plan for the Council's comment and approval.

Since their initial, short-form submittal, the Program Administrators have remained engaged in a collaborative process with the Council and its Consultants, as well as other interested stakeholders, to further develop and refine the statewide Plan. Today's filing marks the third iteration of the 2013-2015 Plan and, in accordance with the processes and schedule developed for the 2013-2015 Plan, contains full detail on program designs, budgets and savings goals. In accordance with the GCA, the Program Administrators are required to file their respective PA-specific three-year plans, "together with the Council's approval or comments and a statement of any unresolved issues, to the Department . . . on or before October 31." G.L. c. 25, § 21(d).

Although this Plan meets statutory objectives for three-year plans, the Program Administrators are also cognizant of the role that the statewide electric and gas efficiency investment plans occupy in the Commonwealth's broader policy objectives. With a series of additional legislative enactments in 2008, the Commonwealth has signaled its commitment to ensuring that the Commonwealth is a worldwide leader in developing the green economy

<sup>&</sup>lt;sup>11</sup> The Energy Efficiency Advisory Council is an advisory body consisting of eleven voting members of diverse backgrounds and expertise, a non-voting member from the heating oil industry, a non-voting member from the energy efficiency business, and a non-voting member from each Program Administrator. G.L. c. 25, § 22. The PAs have been active and engaged participants in the Council process, participating in at least 56 full Council meetings and 11 Council executive committee meetings since 2009. Sections 8 and 9 of An Act Relative to Competitively Priced Electricity in the Council to 15 by adding the following entities: the Massachusetts Non-Profit Network, a yet to be designated municipality, The Massachusetts Association of Realtors and an energy efficiency service business having 10 or fewer employees (which business is to be elected by a majority of the businesses performing energy efficiency services in the Mass Save program). Additionally, Section 10 of that statute adds ISO New England to the non-voting members of the Council.

through the Global Warming Solutions Act, St. 2008, c. 298 ("GWSA"), and the Green Jobs Act, St. 2008, c. 307. The GWSA mandates the gradual reduction of greenhouse gas emissions ("GHG") in the Commonwealth, thus spurring innovation and promoting research and development in the area of clean energy. Enacted concurrently, the Green Jobs Act provides a robust funding source for the green technology industry, facilitating economic development and job growth in the clean energy sector. Taken together, these legislative enactments reflect the Commonwealth's commitment to climate protection and its leadership in promoting clean and renewable energy. The Program Administrators welcome the opportunity provided by this new three-year Plan to further design and implement innovative energy efficiency programs that not only advance the objectives of the Green Communities Act, but also promote the parallel goals of decreasing GHGs and promoting job creation in the clean energy sector.

# B. <u>D.P.U. 08-50-A</u>

After the passage of the Green Communities Act, and in conjunction with the Program Administrators' well-established energy efficiency programs, the Department opened an investigation to update the Department's energy efficiency guidelines, as previously established in <u>Investigation to Establish Methods and Procedures to Evaluate and Approve Energy Efficiency Programs</u>, D.T.E. 98-100 (2000) (the "D.T.E. 98-100 Guidelines"), to ensure that they were consistent with the Green Communities Act. In that proceeding, <u>Investigation by the Department of Public Utilities on its own Motion into Updating its Energy Efficiency Guidelines</u> <u>Consistent with An Act Relative to Green Communities</u>, D.P.U. 08-50 (2008) ("D.P.U. 08-50"), the Department issued revised energy efficiency guidelines, to address issues such as: (1) funding sources; (2) budgets; (3) cost-effectiveness test; (4) evaluation plans; (5) performance incentives; (6) review of three-year plans; and (7) mid-term modifications ("MTM").

During the Department's proceedings in D.P.U. 08-50, it solicited comments from the Program Administrators, governmental bodies, and other interested stakeholders. The resulting first Order, D.P.U. 08-50-A (March 16, 2009), provided a clarification of the criteria to be applied in demonstrating cost-effectiveness and the process by which three-year energy efficiency plans should be prepared and reviewed. In D.P.U. 08-50-A, the Department mandated that the Program Administrators seek Department approval for certain specified mid-term modifications. As a result, the PAs have filed mid-term modifications for 2011 and 2012 in accordance with D.P.U. 08-50-A and D.P.U. 08-50-B, discussed below.

The Program Administrators have participated with the Department, the Department of Energy Resources (the "DOER"), and other interested stakeholders in various D.P.U. 08-50 Working Group sessions convened and moderated by the Department. The format of today's filing, including the organization of the Plan, statistical tables, and the bill impact review model, reflect the collaborative process that occurred in the context of the D.P.U. 08-50 Working Groups.

# C. <u>D.P.U. 08-50-B</u>

The Department supplemented its 08-50-A Order with the issuance of D.P.U. 08-50-B (October 26, 2009), which includes further directives clarifying how the Program Administrators are to conduct and present their bill impact analysis and evaluation, monitoring and verification

processes, and established the energy efficiency guidelines which the PAs now rely upon for such matters as annual report filings and mid-term modification filings or notifications (the "D.P.U. 08-50-B Guidelines"). Through Orders D.P.U. 08-50-A and D.P.U. 08-50-B, the Department established standards that sought to balance the need for Program Administrators to make improvements to energy efficiency programs during the course of a three-year plan, with the need for adequate regulatory review and stakeholder input of significant changes to the Program Administrators' planning assumptions and parameters.

## D. <u>D.P.U. 08-50-C</u>

Following its Order in D.P.U. 08-50-B, the Department established a working group to review existing practices and develop an annual report template for review and comment, resulting in an Order in D.P.U. 08-50-C (2011), which established a template for Energy Efficiency Annual Reports.

The Department noted that the purpose of the Annual Report template is: (1) to clearly identify the information that a Program Administrator is required to provide to fully review the PA's energy efficiency program performance for a particular year; and (2) to specify the format for providing the required information. D.P.U. 08-50-C at 13-14. The PAs have used the Annual Report template, in preparing their respective annual reports filed with the Department each year on or about August 1<sup>st</sup>, and in compliance with G.L. c. 25, § 21(b)(3).

## E. <u>D.P.U. 09-116 to D.P.U. 09-128</u>

On October 31, 2009, the Program Administrators filed their respective PA-specific three-year plans, together with the Council's Resolution of October 27, 2009 (which Resolution constituted the Council's approval, comments and statement of any unresolved issues) with the Department pursuant to G.L. c. 25, § 21(d). The plans sought to capture all available cost-effective energy efficiency for the three-year period beginning January 1, 2010, with the consideration of factors and concerns noted at the Council, including, but not limited to, bill impacts, environmental benefits, and the need for a reasonable ramp-up schedule.

On January 28, 2010, the Department issued Orders on the initial three-year plans in dockets D.P.U. 09-116 through D.P.U. 09-120 ("<u>Electric Order</u>") and D.P.U. 09-121 through D.P.U. 09-128 ("<u>Gas Order</u>") (together, the "Orders"), approving the Plans subject to limited specified exceptions and directives. The Program Administrators have provided quarterly reports to the Council, and the Council in turn has provided an annual report to the Department. G.L. c. 25, § 22(d). The Department is required to determine the cost-effectiveness of each Program Administrator's plan on an annual basis. <u>Id.</u>, § 21(d)(2).

In addition to quarterly reports to the Council, the PAs voluntarily provide monthly data dashboards to enhance transparency on implementation efforts under the initial three-year term. These reports are provided in a timely fashion, in formats that were developed collaboratively by the Program Administrators and the Council's Consultants. The Program Administrators also filed detailed annual reports in August of 2011 for program year 2010 and will file annual reports in August 2012 for the program year 2011. In preparing these reports (monthly, quarterly and

annual), the Program Administrators collaborate, share assumptions, best practices and ideas; and, provide informal review and quality control functions for each other.

As approved by the Department and as implemented by the PAs, these three-year plans have supported the development of an enhanced energy services delivery infrastructure in Massachusetts, promoted job creation throughout the Commonwealth in the energy efficiency services sector, and enhanced program designs in order to provide a more seamless experience for customers seeking energy efficiency services from both gas and electric Program Administrators. Further, these joint efforts of the PAs, the Council, state regulators, and other interested stakeholders, have taken Massachusetts to the forefront of energy efficiency efforts in the nation, leading the American Council on an Energy Efficient Economy ("ACEEE") to name Massachusetts "the number one state in Energy Efficiency." Similar coordination by the Program Administrators and the Council through this next three-year plan should allow for the continued aggressive pursuit of all available cost-effective energy efficiency in a sustainable manner to achieve deeper and broader levels of savings at customer homes and facilities. In turn, increased savings over time will continue to provide economic and environmental benefits to all customers.

# F. <u>D.P.U. 10-106</u>

While § 3.8.2 of the D.P.U. 08-50-B Guidelines describes the conditions that require a filing of a mid-term modification, that section did not state whether the 20 percent thresholds should be applied on a three-year or an annual basis. On August 13, 2010, Cape Light Compact (the "Compact") filed a request with the Department for a mid-year modification of its 2010-2012 Three-Year Plan, consisting of an adjustment of its 2010 program budgets. The Compact sought Department approval for a program budget change that was 20 percent greater than the program's annual budget. On January 10, 2011, the Department issued an Order in <u>Cape Light Compact</u>, D.P.U. 10-106 stating that the three-year plan review process should move away from routine mid-term modifications, and clarifying that D.P.U. 08-50-B "Guidelines § 3.8.2 should be interpreted such that Department approval is required for a program budget change that is 20 percent greater than the program's three-year budget." D.P.U. 10-106, at 7-8. Additionally, the Department noted that the D.P.U. 08-50-B Guidelines are not fixed and are intended to be updated over time. <u>Id.</u> at 8-9.

## G. <u>D.P.U. 11-120</u>

On November 29, 2011, the Department opened an investigation to examine issues associated with the Program Administrators' three-year energy efficiency plans. <u>Investigation by</u> the Department of Public Utilities on its own Motion into Updating its Energy Efficiency <u>Guidelines</u>, D.P.U. 11-120. In the first phase of the investigation, the Department announced that it will examine the following issues associated with energy efficiency program benefits that are included in the cost-effectiveness determination: (1) the method used to calculate program net savings; and (2) the method used to calculate reasonably anticipated environmental compliance costs, in particular those associated with the emission of carbon dioxide ("CO<sub>2</sub>"). D.P.U. 11-120, at 3. The Department stated that its investigation did not mean that a change to the long-standing treatment of these benefits is either necessary or appropriate at this time. D.P.U. 11-120, at 3. Instead, the Department solicited comments in order to determine whether

such changes are necessary and, if so, when and how such changes should be incorporated into the measure of cost-effectiveness. D.P.U. 11-120, at 3-4.

Interested parties filed initial comments on these two issues by January 31, 2012. Reply comments on  $CO_2$  compliance costs were filed by February 27, 2012. The Department held a technical session on March 28, 2012, to discuss: (1) the extent to which the existing approaches used to estimate net savings produce accurate and reliable results; and (2) alternate ways to determine net savings estimates that may improve upon the existing approaches. Interested parties filed reply comments on these savings issues by May 7, 2012.

In an example of the collaborative spirit and search for best practices brought to bear by the Program Administrators and other stakeholders such as the DOER, Department of Environmental Protection ("DEP") and Environment Northeast ("ENE"), on May 7, 2012, the Program Administrators joined a diverse group of stakeholders in a set of common comments with respect to the issue of calculating net savings. The ability to file comments with such a diverse group of stakeholders underscores the commitment to sharing ideas and best practices of the multiple parties interested in energy efficiency in Massachusetts. The Program Administrators were proud to take a leadership role in the development, drafting and submission of these joint comments. The Department issued an Order on Program Net Savings and Environmental Compliance Costs in D.P.U. 11-120-A on August 10, 2012. In this Order, the Department set forth the appropriate manner in which to apply EM&V results, and declined to adopt an interim proxy value for carbon dioxide to be used in the cost-effectiveness determination of energy efficiency programs. Additionally, the Department stated that it would convene a working group to explore a market-based approach to determining net savings. The Department scheduled a net savings Technical Session for September 7, 2012, which was rescheduled based on a request from the PAs and DOER. The meeting will be re-scheduled by the Department.

On May 25, 2012, the Department opened a second phase of this investigation to examine issues associated with the Program Administrators' three-year energy efficiency plans. Investigation by the Department of Public Utilities on its own Motion into Updating its Energy Efficiency Guidelines, D.P.U. 11-120, Phase II. In the second phase of this proceeding, the Department expanded the scope of its investigation to include recurring filings that the Department has reviewed during the term of the first three-year plans, including: (1) mid-term modifications ("MTMs"); (2) the performance reports submitted by each Program Administrator annually, which include the calculation of a performance incentive payment; and (3) the calculation and reconciliation of each Program Administrator's energy efficiency surcharges ("EESs"). The Department held a technical session on June 18, 2012, to discuss these three issues. Initial comments were filed on July 12, 2012, and a second Technical Session was held on August 16, 2012. The PAs filed comments on September 14, 2012 in response to on certain questions to the PAs raised by the Department at that Technical Session.

On August 10, 2012, the Department issued its Order in <u>Investigation by the Department</u> of <u>Public Utilities on its own Motion into Updating its Energy Efficiency Guidelines</u>, D.P.U. 11-120-A. In this Order, the Department addressed alternate approaches to determining program net savings, and demonstrated its continued leadership on energy efficiency matters. The Department found that is appropriate for Program Administrators, when calculating postimplementation program savings (gross and net), to use: (1) the most recently updated gross savings impact factors; and (2) the net savings impact factors that were used when the programs were designed and developed. The Program Administrators will apply this measurement approach for post implementation savings calculations resulting from this Plan.

The Department also indicated support for alternative approaches to determining net savings that look at effects that occur over multi-year periods and across programs. The Program Administrators, who developed and filed joint comments on these issues with several Councilors, including DOER and DEP, appreciated the Department's support for examining alternative approaches to determining net savings. Moreover, the Program Administrators were also gratified to be able to develop detailed comments on these complex topics in a cooperative and collaborative basis with a diverse group of stakeholders, and appreciate the leadership efforts of DOER and DEP on these comments. The Program Administrators expect to continue efforts in future working groups on net savings organized by the Department, after the filing of its Plan on October 31, 2012, and envision adopting any new approaches on a prospective basis.

In its order in D.P.U. 11-120-A, the Department decided not to adopt a proxy value for  $CO_2$  to be used in the cost-effectiveness determination of energy efficiency programs at this time; today's filing is consistent with these directives.

As this proceeding continues and as any decision shapes the development of the PAs' 2013-2015 three-year planning process, the Program Administrators will remain engaged in the D.P.U. 11-120 process and will inform the development of their three-year plans accordingly. The PAs discuss the possible future implications of this investigation in Section III.O.

# H. <u>2010 Annual Reports, D.P.U. 11-63 through D.P.U. 11-73, D.P.U. 11-126;</u>

On August 15, 2011, the PAs each filed for Department approval a 2010 Energy Efficiency Annual Report. Consistent with D.P.U. 08-50-C, each Annual Report summarizes the activities related to the delivery of each PA's energy efficiency programs from January 1, 2010 to December 31, 2010 ("2010 Annual Report"), the first year of each PA's initial Three-Year Energy Efficiency Plan. On March 23, 2012, the Attorney General and the DOER filed comments in the 2010 Annual Report proceedings, making a number of recommendations to be applied in the future, but neither opposed approval of the 2010 Annual Reports by the Department. On April 6, 2012, the PAs filed reply comments.

Pursuant to the Annual Report Template in D.P.U. 08-50-C, each 2010 Annual Report submitted to the Department: (1) provides a comparison of its planned, preliminary year-end, and evaluated (where applicable) expenses, savings, and benefits at the portfolio, sector, and program levels for the program year;<sup>12</sup> (2) identifies significant variances between its planned

<sup>&</sup>lt;sup>12</sup> Before a program year, each Program Administrator projects its planned values for expenses, savings, and benefits based on anticipated performance during the year. At the end of the program year, each Program Administrator estimates its preliminary year-end values based on actual performance during the year. Finally, evaluated values revise the preliminary year-end values to take into account the evaluation studies in which a Program Administrator participated during a program year. <u>See Investigation by the</u> <u>Department of Public Utilities on its own Motion into Updating its Energy Efficiency Guidelines</u> <u>Consistent with An Act Relative to Green Communities</u>, D.P.U. 08-50-C at 17 n.10 (2011).

and evaluated costs, savings, and benefits for the program year, and discusses reasons for such variances; (3) discusses how program performance during the program year informs the Program Administrator's consideration of modifications to program implementation during upcoming years; (4) describes the evaluation, monitoring, and verification activities ("EM&V") undertaken by the Program Administrator (both individually and jointly with other Program Administrators) and explains how the results of the activities influence program cost-effectiveness; and (5) describes the performance incentive that the Program Administrator seeks to collect.<sup>13</sup>

Discovery in this proceeding has been issued by the Department, the Attorney General and the DOER and the PAs have responded to these statewide and individual information requests. Finally, the PAs, the Attorney General and DOER have filed initial and reply comments.

# I. <u>2011 Annual Reports, D.P.U. 12-52 through D.P.U. 12-61, D.P.U. 11-126;</u>

On August 1, 2012, the PAs each filed for Department approval a 2011 Energy Efficiency Annual Report. Consistent with D.P.U. 08-50-C, each Annual Report summarizes the activities related to the delivery of each PA's energy efficiency programs from January 1, 2011 to December 31, 2012 ("2011 Annual Report"), the second year of each PA's initial Three-Year Energy Efficiency Plan.

Pursuant to the Annual Report Template in D.P.U. 08-50-C, each 2010 Annual Report submitted to the Department: (1) provides a comparison of its planned, preliminary year-end, and evaluated (where applicable) expenses, savings, and benefits at the portfolio, sector, and program levels for the program year;<sup>14</sup> (2) identifies significant variances between its planned and evaluated costs, savings, and benefits for the program year, and discusses reasons for such variances; (3) discusses how program performance during the program year informs the Program Administrator's consideration of modifications to program implementation during upcoming years; (4) describes the evaluation, monitoring, and verification activities ("EM&V") undertaken by the Program Administrator (both individually and jointly with other Program Administrators) and explains how the results of the activities influence program cost-effectiveness; and (5) describes the performance incentive that the Program Administrator seeks to collect.

The filing of very detailed 2011 annual reports, using a common template, represents a milestone achievement by all PAs, as such reports contain a wealth of new EM&V data and demonstrate historically high 2011 savings levels, based on objective evidence.

<sup>&</sup>lt;sup>13</sup> In D.P.U. 08-50-C, the Department adopted a template, developed by a Department-convened working group, to be used by the Program Administrators in preparing their performance reports. D.P.U. 08-50-C at 3-4.

<sup>&</sup>lt;sup>14</sup> Before a program year, each Program Administrator projects its planned values for expenses, savings, and benefits based on anticipated performance during the year. At the end of the program year, each Program Administrator estimates its preliminary year-end values based on actual performance during the year. Finally, evaluated values revise the preliminary year-end values to take into account the evaluation studies in which a Program Administrator participated during a program year. <u>See Investigation by the</u> <u>Department of Public Utilities on its own Motion into Updating its Energy Efficiency Guidelines</u> <u>Consistent with An Act Relative to Green Communities</u>, D.P.U. 08-50-C at 17 n.10 (2011).

## J. <u>2011 Energy Efficiency Mid-Term Modifications, D.P.U. 10-140 through 10-150</u>

Each Program Administrator individually filed MTMs to its initial three-year energy efficiency plan for effect in calendar year 2011 ("2011 MTMs") on or about October 29, 2010, pursuant to § 3.8 of the Department's D.P.U. 08-50-B Guidelines and the Department's <u>Gas</u> <u>Order</u> and <u>Electric Order</u>. The PAs developed their 2011 MTMs based on a set of four "operating assumptions" which were based on their interpretation of the Guidelines as set out in D.P.U. 08-50-B, particularly Guideline §3.8.2 which relates to the timing and substantive requirements for MTMs.

The 2011 MTMs submitted to the Department included: (1) a Petition; (2) an Executive Summary; (3) Savings, Budget, and Performance Incentive Modifications pursuant to § 3.8 of the Guidelines; (4) the 2011 EM&V Plan; (5) a 2011 Performance Incentives Proposal; (6) Pilots; (7) a Cost-Effectiveness Analysis; (8) Updated 08-50 Tables; (9) the Technical Reference Manual- 2011 Plan Version; and (10) Appendices. In addition, the PAs responded to numerous statewide and individual information responses from the Department and intervenors. Finally and significantly, on December 14, 2010, the Council adopted a resolution in support of the 2011 MTMs.

On April 15, 2011, following comprehensive negotiations, the PAs, DOER, the Low-Income Weatherization and Fuel Assistance Network, Massachusetts Energy Directors Association, the Low-Income Energy Affordability Network and Environment Northeast jointly filed for approval with the Department a Memorandum of Agreement ("MOA") intended to resolve all issues related to the respective requests for the 2011 MTMs. The MOA resolves eleven docketed matters of first impression and has the support of a broad array of stakeholders, including the approval of the Council. On July 1, 2011, the Attorney General filed comments in the 2011 MTM proceedings, making a number of recommendations but not opposing approval of the MOA by the Department.

# K. <u>2012 Energy Efficiency Mid-Term Modifications, D.P.U. 11-106 through D.P.U. 11-</u> <u>116</u>

Each Program Administrator individually filed MTMs to its Three-Year Energy Efficiency Plan ("Plan") for effect in calendar year 2012 ("2012 MTMs") on October 31, 2011, also pursuant to § 3.8 of the Department's D.P.U. 08-50-B Guidelines and the Department's <u>Gas</u> <u>Order</u> and <u>Electric Order</u>.

Like the 2011 MTMs, the 2012 MTMs submitted to the Department included: (1) a Petition; (2) an Executive Summary; (3) Savings, Budget, and Performance Incentive Modifications pursuant to § 3.8 of the Guidelines; (4) the 2011 EM&V Plan; (5) a 2011 Performance Incentives Proposal; (6) Pilots; (7) a Cost-Effectiveness Analysis; (8) Updated 08-50 Tables; (9) the Technical Reference Manual- 2012 Plan Version; and (10) Appendices. In addition, the PAs have responded to numerous statewide and individual information requests from the Department and other intervenors. Finally and significantly, on December 12, 2011, DOER filed with the Department the Council's resolution in support of the 2012 MTMS, which was adopted on November 8, 2011.

On May 2, 2012, the Department approved a Partial Settlement on Scope of the Proceedings, submitted jointly by the PAs and the Attorney General, DOER, and the Low-Income Weatherization and Fuel Assistance Program Network, the Massachusetts Energy Directors Association, the Low-Income Energy Affordability Network (collectively, "Network"), and Environment Northeast. Accordingly, any issue with respect to the use of estimated avoided costs based on the 2011 Avoided Energy Supply Costs in New England: 2011 Report (July 21, 2011, amended August 11, 2011) ("2011 AESC Study") and estimated non-energy benefits (also known as non-energy impacts) based on the Massachusetts Special and Cross-Sector Studies Area, Residential and Low-Income Non-Energy Impacts ("NEI") Evaluation (August 15, 2011) (the "NEI Evaluation") would not be addressed in the 2012 MTM proceedings.

## III. THE THREE-YEAR PLAN

## A. <u>Core Benefits and Cost-Effectiveness</u>

#### 1. Energy and Demand Savings

The savings goals and program budgets set forth in the body of this Plan are presented on an aggregate, statewide basis by program. In the D.P.U. 08-50 table format, each Program Administrator has set forth its own recommended savings and budget levels for the three-year period commencing January 1, 2013, consistent with the overall goals and budgets developed in the statewide Plan review process, which are included as supplemental enclosures with this Plan. The statewide Plan review process is a phased process that first requires the filing of a joint statewide plan by all Program Administrators in April 2012, followed in October 2012 by individual PA-specific plans, after the conclusion of the review process of the statewide plans at the Council. G.L. c. 25, §§ 21(b)-21(d). (For the Council's convenience, and in a spirit of transparency, the Program Administrators provide with this Plan the current PA-specific proposals for 2013-2015 in electronic tables.)

In developing the proposed statewide goals and budgets in this Plan, the Program Administrators first submitted goals and budgets on April 30, 2012 and revised, updated goals and budgets on July 2, 2012. The Program Administrators discussed these goals and budgets among themselves and with the Council and the Council's Consultants and have considered feedback on the both the April 30<sup>th</sup> and July 2<sup>nd</sup> versions, as well as important new EM&V results and information described further below. For this September 17<sup>th</sup> filing, each Program Administrator was tasked with submitting to the full group of Program Administrators its own PA-specific proposed savings goals and budgets for the three-year period. These proposals were subject to an internal review and discussion process, as described in Section III.D.2 that allowed for adjustments to be made by all Program Administrators based not only on peer review, but also upon the presentations made at the Council meetings by the Consultants and based on discussions with stakeholders, including DOER.

The savings goals and budgets presented on a statewide basis by the Program Administrators in this Plan represent the results of that collaborative process. It is possible that the Program Administrators' proposals will be adjusted (either upwards or downwards) based on the statutorily mandated review and approval/comment process of the Council and evaluation findings. G.L. c. 25 § 21(3)(c). It is anticipated that this Council review process will feed into an approved final statewide Plan that the Program Administrators can use as the benchmark for their PA-specific October 2012 filings.

While each Program Administrator is increasing its aggregate three-year saving goals and budgets relative to historic aggregate three-year levels, the levels of these increases will not be directly proportionate across all Program Administrators. The increases that will be set forth in the Program Administrators' October filings will reflect the unique characteristics of each Program Administrator's service area and the specific needs of its customers. The Program Administrators' goal and plan is that the aggregate savings goals and budgets presented individually by the Program Administrators in their October 2012 PA-specific filings will be consistent with, and flowing out of, the overall goals developed in the statewide Plan review process.<sup>15</sup> Please see Section III.D for the annual savings goals proposed by the Program Administrators in this Plan, on a per sector basis, by year and in total. Please also see Appendix A for statewide D.P.U. 08-50 tables for budgets, savings, benefits, and cost-effectiveness.

# 2. <u>Environmental Benefits</u>

In addition to economic benefits, energy efficiency resources bring significant environmental benefits including reduced air pollution and improved air quality in Massachusetts and in the region from the reduction in the amount of electricity and natural gas required to run the Commonwealth's economy, as well as other resource benefits such as oil savings and water savings. The more efficient homes, businesses and schools are the less energy and other resources they are likely to consume. Decreasing energy consumption results in less demand for energy from fossil fuel power plants and natural gas pipelines. By reducing plant operation time, emissions of air pollutants and greenhouse gases can be reduced. In addition, Massachusetts can become a more cost-efficient place in which to live and work.

Generating electricity from non-renewable fossil fuels (*e.g.*, coal, oil or natural gas) produces nitrogen and sulfur oxides - two of the six "criteria pollutants" defined by the Clean Air Act and identified as air quality indicators by the U.S. Environmental Protection Agency. Nitrogen oxides are precursors to ozone, a primary component of summer smog. In addition, nitrogen and sulfur oxides in particulate form reduce visibility and are associated with public health problems such as asthma; both air pollutants are linked to acid rain. Reducing the amount of fossil fuel needed to run power plants through the adoption of energy efficiency reduces the amount of nitrogen and sulfur oxide pollution emitted into the atmosphere. In addition to providing cleaner air and water for Massachusetts, the Plan's programs will provide climate benefits in the form of reduced greenhouse gas ("GHG") emissions.

Collectively, the programs contained in this Plan are expected to provide three-year electric annual savings of 3,658,204 MWh and electric lifetime savings of 40,023,848 MWh, and three-year gas annual savings of 69,694,770 therms and gas lifetime savings of 907,495,813 therms. Based on the region's average power plant emissions rate, these lifetime savings are the equivalent to reductions in air emissions of 25,782,850 short tons of GHG, 29,265 short tons of SO2, and 10,329 short tons of NOx. In addition, these programs will provide non-electric and non-gas benefits such as reductions in fuel oil and water use

Under climate cap and trade programs such as RGGI and any potential federal program, and the Commonwealth's climate change initiatives under the GWSA, investment in energy efficiency is recognized as the most effective cost-containment and climate protection tool of the

<sup>&</sup>lt;sup>15</sup> Program Administrators are not required to make all changes or revisions recommended by the Council in filing their October PA-specific plans. G.L. c. 25, § 21(c)-(d)(1). It is the plan and goal, however, of each Program Administrator to be able to support in full the statewide Plan that ultimately results from the Council review process. The Program Administrators seek full PA consensus on the statewide Plan, as well as unanimous Council approval. Each Program Administrator must necessarily reserve its statutory rights in the event of unexpected developments in the Council review process that it does not believe are consistent with the best interests of its customers, but it is the goal of Program Administrators that their October PA-specific filings be built upon and consistent with the statewide Plan.

Commonwealth. Indeed, the Program Administrators expect that some portion of the three-year Plan's funding will come from the proceeds of the sale of RGGI allowances. Investing cap and trade proceeds in energy efficiency lowers energy consumption, which reduces GHGs and the demand for allowances. The result is a lower price for carbon allowances and lower overall cost of the cap and trade program.

## 3. Net Benefits and Cost-Effectiveness

The Program Administrators have projected the expected benefits and costs associated with this statewide Plan consistent with the requirements of D.P.U. 08-50-A, in which the Department reaffirmed that "the Total Resource Cost test is the appropriate test for evaluation of the cost-effectiveness of ratepayer-funded energy efficiency programs." D.P.U. 08-50-A at 14. To conduct the TRC test, Program Administrators routinely update their benefit/cost screening models to reflect new assumptions relating to program costs and benefits, the discount rate, the general rate of inflation, and avoided costs. In general, the benefit categories in the TRC test include the value of energy savings, gas and electric system benefits, and other measurable benefits (for example, participant resource benefits, participant non-resource benefits and benefits due to measurable market effects).

Costs included in the TRC test include all Program Administrator costs and program participant costs. Program Administrator costs include program implementation expenses, evaluation costs, proposed performance incentives, and the tax liability for performance incentives. Program-participant costs include initial costs incurred by the customers as a result of their participation in the program.

The benefit/cost screening model uses all of this data to calculate the present value of the program benefits and costs, and then calculates ratios of these values to produce benefit/cost ratios ("BCRs") for the TRC test. The present value of costs and benefits is calculated over the expected duration of the useful life of the measures installed in the program.

The tables below summarize the expected benefits, costs, and BCRs at the sector level for the portfolio of programs the Program Administrators propose to implement over the three-year period. For more detailed information on savings, budgets, and benefits, please see tables in Section III.D below and Appendix A.

### Electric Program Administrators

#### **BENEFIT-COST RATIOS**

Sector	2013	2014	2015	2013-2015
Residential	2.96	3.03	3.13	3.04
Low-Income	2.00	2.06	2.07	2.05
C&I	3.97	4.20	4.27	4.15
TOTAL	3.48	3.65	3.72	3.62

#### Gas Program Administrators

#### **BENEFIT-COST RATIOS**

Sector	2013	2014	2015	2013-2015
Residential	1.45	1.47	1.48	1.47
Low-Income	1.52	1.49	1.49	1.50
C&I	2.09	2.14	2.25	2.16
TOTAL	1.67	1.70	1.73	1.70

The Program Administrators note that for cost-effectiveness screening purposes they are utilizing the 2011 Avoided Energy Supply Cost Study ("AESC Study") and current Non-Energy Impact ("NEI") study. Certain NEIs have undergone a collaborative process of review by the Program Administrators, the Council's Consultants and the Low-income Energy Affordability Network ("LEAN"). The cost effectiveness screening utilized in today's filing reflects the most current NEI information resulting from this collaborative process and is supported by LEAN, the Council's EM&V consultant and the Program Administrators. The Program Administrators also note that, in agreement with LEAN, the PAs plan to study low-income health benefits in 2013-2015. With respect to carbon compliance cost items, the current AESC Study is being utilized, without any additional carbon compliance proxy value as directed by the Department in its Order on Program Net Savings and Environmental Compliance Costs in docket D.P.U. 11-120-A. Also, the Program Administrators will continue to review possible approaches to coordinate updates or new avoided cost studies in an optimal manner. One idea under consideration is examining the possibility of keeping avoided cost values in place for a full three years that is synchronized with the three years of the applicable plan, as opposed to having mid-term updates for avoided cost values. Given the regional nature of avoided cost study work, the consideration of such an approach is necessarily complex and multifaceted.

### 4. Gas and Electric Program Integration and Coordination

### a. Focus on Seamless Delivery

The PAs remain committed to a continuous focus on improving the customer's participation experience. Over the next three years, the Program Administrators will continue to work collaboratively to increase the seamless delivery of gas and electric energy efficiency

programs. The electric and gas PAs are working together to implement processes and procedures that will lead to increased coordination when providing electric and gas energy efficiency services to customers. Participation in management committee meetings by each Program Administrator allows for regular communication and real time refinement of programs and the streamlining of work with regard to conducting such refinements. In addition, the Program Administrators continue to improve the working group structures dedicated to each program delivery area in an effort to share best practices and to discuss the relative merits of alternative "go-to-market" strategies (*i.e.*, the mechanism by which the Program Administrators propose to deliver energy efficiency to customers) and program needs. Most recently, the Program Administrators have introduced a combined gas and electric working group for the C&I sector to handle and improve upon any program discrepancies or communication issues between gas and electric program delivery.

The Program Administrators will also focus on enhanced integration of gas and electric measures on program applications. In addition, the PAs will provide continued formal statewide gas and electric integration training to staff with the purpose of: (1) increasing networking among the PAs so the electric and gas PAs can meet with their counterparts, increasing the ability to share knowledge; (2) training electric staff on how they may identify gas measures and training gas staff on how they may identify electric measures (and potential leads) for the partner PA when on customer site visits; (3) developing a closer partnership between the Cool Smart/GasNetworks' rebate initiatives; and (4) development of an Integrated Gas & Electric Working Group.

An additional key element of greater gas and electric integration will be expanding the network of capable trade allies through more active vendor training and outreach. The program descriptions set forth in Section III.F illustrate many of the ways in which the Program Administrators have implemented a coordinated gas and electric delivery system. The PAs will continue to work toward a seamless integrated delivery process throughout the next three-year plan.

# b. Ongoing Work of Management Committees

The Program Administrators have developed a management committee structure to facilitate the process of enhanced integration and coordination between gas and electric programs. These efforts are focused on sharing best practices, identifying and sharing innovative strategies that drive success in program deployment efforts, identifying and securing cost-efficiencies where joint efforts may result in reduced costs compared to independent efforts, and jointly addressing other key issues. Through development of the Residential Management Committee ("RMC") structure and C&I Management Committee ("C&IMC") structure, the Program Administrators are effectively able to work toward implementation of seamless program designs and delivery strategies to achieve savings goals. In addition, the Evaluation Management Committee ("EMC") provides a forum for EM&V discussions and decision making, and the Low-Income Best Practices Committee, instituted originally by LEAN, continues to offer opportunities for various stakeholders to discuss program implementation, new measures and other matters related to the PAs' low-income programs.

The RMC and C&IMC each meet bi-weekly (or as needed). From these meetings, the Program Administrators are able to: (a) stay up to date on the key energy efficiency activities of other Program Administrators; (b) integrate and coordinate energy efficiency implementation activities and efforts by all Program Administrators; (c) develop statewide marketing and media campaigns with easy-to-understand communications for all customers; and (d) review and discuss best practices and integration/coordination efforts in other jurisdictions to maximize collaboration efforts and build on the experiences in other regions. The agenda for management committee meetings may be set based on any of the following:

- Special attendees
- Pertinent issues that arise
- Requests of committee members
- Council reporting/presentations that need to be developed
- Unsolicited proposals that are submitted for review
- Updates that are required from specific statewide working groups, evaluation, or marketing teams

The EMC serves as a steering committee for statewide evaluation issues, providing guidance and direction to each of the evaluation research areas. The EMC will also help plan, prioritize and delineate the research studies to be undertaken over the three-year plan period. First organized in spring 2012, the EMC has already held five meetings and successfully developed a mechanism to track the progress of evaluation studies and a straw proposal of best practices in research area management, to build on lessons learned during the first three-year plan. The Program Administrators believe that the EMC will be an effective tool in 2013-2015 to facilitate evaluation efforts, enhance communication and improve EM&V efforts for the benefit of customers.

The statewide management committees established by the Program Administrators over the past three years play an integral part in the continued improvement and offering of gas and electric program integration and coordination. These management structure and decision making processes will allow the Program Administrators to focus efforts more proactively over the course of the next three-year plan, specifically with regard to exploration of new program delivery models and expanded service offerings for customers. The invention, organization and ongoing successful work of these committees across multiple sectors is a uniquely Massachusetts-based success story and demonstrates the Program Administrators' conviction and commitment to not only adopting and sharing best practices, but to driving new program enhancements and new best practices.

## 5. <u>Additional Benefits</u>

## a. Reduction in Peak Load

Energy efficiency efforts often provide capacity savings in addition to energy savings. These capacity savings and benefits are reflected under the cost-effectiveness screening efforts described in Section III.A.3 above.

#### b. Economic Development and Job Growth/Retention

#### i. <u>New England Clean Energy Foundation Study</u>

The Program Administrators have engaged the New England Clean Energy Foundation ("NECEF") to estimate the number of full-time equivalent workers ("FTE") *directly* involved in selected activities related to the implementation of the approved programs for residential, low income and C&I energy efficiency during calendar year 2011. To assure that the NECEF study team can make accurate estimates, the PAs have provided significant data on residential and C&I participation and expenditures.

The NECEF study estimates that <u>a minimum of 2,300 FTE workers</u> were directly involved in the selected energy efficiency implementation activities in Massachusetts in 2011.

The final study report will detail the breakdown of these FTEs among residential, lowincome and C&I programs. The study will also outline the study methodology in detail and provide related information on the structure of the PA energy efficiency programs, including appendices, noting the names of many of the contractors involved.

Because the NECEF study is narrowly focused on direct FTEs in selected categories in a specific calendar year, it **does not capture all direct jobs** in energy efficiency, and it does not seek to estimate indirect jobs, and "induced" employment. The targeted focus of the study, however, will produce information that will be especially helpful to the Commonwealth's workforce development community in their efforts to understand the number and type of direct FTEs working to implement PA energy efficiency initiatives in the Commonwealth.

Draft findings are currently being reviewed by expert evaluators and by professional members of appropriate committees involved in implementing residential and C&I programs. The NECEF study team will respond to these comments and queries as they complete the final report.

The final report will be delivered to Program Administrators on October 15, 2012 and incorporated into the final three-year plan submission on October 31, 2012.

## ii. <u>Contribution to Clean Energy Economy</u>

The Massachusetts Clean Energy Industry Report 2012 ("Report") published by the Massachusetts Clean Energy Center has identified energy efficiency as responsible for 9.9 percent of the growth in the Clean Energy job sector of the Massachusetts economy between 2011 and 2012. *See* Report at p. 8-9. During the 2013-2015 Plan, energy efficiency vendors and contractors funded in part by incentives under the Plan will continue to make a comparable if not greater contribution to the clean energy economy and jobs in the Commonwealth.

## B. Progress towards Green Communities Act Requirements and Goals

1. <u>Acquisition and Assessment of All Available Cost-Effective Energy Efficiency</u> and Demand Reduction Resources

This Plan seeks to capture all available cost-effective energy efficiency for the three-year period beginning January 1, 2013 pursuant to G.L c. 25, § 21 (b)(1), with the consideration of factors and concerns noted at the Council and in Department Orders, including, but not limited to, bill impacts, environmental benefits, and the need for sustainability. The GCA does not define "all available" cost effective energy efficiency, and thus developing related values requires a reasonable level of judgment. There is no single study or planning tool that can reliably set forth such a value. Rather, a multifaceted approach is necessarily employed and multiple reference points are considered. In determining the level of savings to achieve in order to satisfy this mandate, the Program Administrators considered and weighed multiple factors, including: (1) the plain language of the GCA; (2) the directives of the Council, including the Council's Priorities of February 14, 2012, the Sense of the Council of June 12, 2012 and the Action Plans of June 18, 2012; (3) the Department's Orders approving the Program Administrators 2010-2012 plans and the assessment contained therein, (4) the Department's Order in D.P.U. 08-50-A (including bill impact considerations); (5) the Department's Order in D.P.U. 08-50-B; (6) assessments of all available cost effective energy efficiency noted below; (7) multiple studies and reports; and (8) the PAs' experience in implementing nationally-recognized energy efficiency programs for over two decades. The Program Administrators met collaboratively on a frequent basis to determine the appropriate savings goals and budgets to propose in this Plan. The Program Administrators also engaged in numerous discussions with the Councilors and Consultants, which have helped establish statewide savings targets, performance incentives, and projected program costs.

#### a. Experience in Field

First and foremost, the Plan has been designed based on the in-depth experience of the Program Administrators in designing and implementing energy efficiency programs over more than 20 years, and, more specifically, in the course of implementing the first three-year plans for the period 2010-2012. This experience includes (1) understanding of the customers' circumstances and the cost of implementing aggressive programs over a sustained period and (2) knowledge that the PAs can very successfully deliver impressive savings levels in the field. This experience also informs the PAs that as energy efficiency efforts yielding high savings become more difficult to identify and achieve and as market penetration increases, there will be Importantly, the Program Administrators are challenges in achieving additional savings. factoring in upward pressures on the cost to achieve energy efficiency savings in 2013-2015, especially as the result of EM&V results, the level of CHP projects currently foreseen, and increased efficiency codes and standards that make the achievement of incremental efficiencies through PA-sponsored programs more difficult. (Also, please refer to Section III.D.1 below for more detailed discussion of cost drivers that have been identified by the Program Administrators.) In short, the PAs' experience in the field provides valuable lessons that inform this planning process in a uniquely important way.

#### b. Point 380 Market Characterization

NSTAR and National Grid have led an effort to characterize the market for energy efficiency during the term of the 2013-2015 Plan through a study performed by the consulting firm Point 380. WMECO has similarly engaged Point 380. The Point 380 study results have been, and will continue to be, used to inform the PAs "go-to-market" strategies by identifying

the industries, building types and end uses representing greater efficiency opportunities and thus warranting relatively greater attention. The results also greatly support sales force planning and resource allocation while enabling more relevant and effective value propositions to better meet specific customers' needs. The Point 380 materials were shared with all Program Administrators, who have each benefitted from this effort. NSTAR and National Grid made a joint presentation to the Council summarizing the Point 380 study, which is available at http://www.ma-eeac.org.

#### c. Synapse Assessment

The Plan has also been informed by a study performed for the Council by Synapse Energy Economics of C&I customer perspectives on energy efficiency opportunities in Massachusetts. The primary purposes of the study were to help the Council in understanding the economic environment likely in New England over 2013-2015 and to assess the extent to which C&I customers are likely to participate in Massachusetts energy efficiency programs over the next few years. The Synapse study for the Council informed Program Administrators' Plans in that it forecasted an improving economy but not at dramatic levels; Synapse also forecasted that economic recession conditions would not return. In developing the 2013-2015 Plan, this information was a useful calibration point for the PAs with respect to their own views of current and future economic conditions. In addition, the Synapse study provided qualitative information that the PAs have used in program design to help foster more seamless delivery for gas and The study indicated that the payback period is the main criteria for electric customers. evaluating energy efficiency investments and often must be two years or less. In addition, it found that a better understanding of customer participation types would provide the PAs with useful information about where the untapped efficiency opportunities lie and how to pursue them. The study also provided that encouraging customers to adopt a deeper level of efficiency measures will require increased engagement from the PAs' staff.

## d. Review of EM&V Results

Working together and with the Council, the Program Administrators have undertaken extensive EM&V efforts designed to ensure accuracy and accountability in program planning and implementation and to guide the PAs as they focus on improving energy efficiency program efforts. Section III.I of the Plan includes information regarding the comprehensive EM&V efforts that have been undertaken to date, which has informed the Program Administrators' program designs and savings goals for 2013-2015. EM&V efforts will continue throughout the term of the Plan. As discussed below, EM&V results have been used by the Program Administrators to more accurately forecast the actual savings resulting from their energy efficiency activities, in particular, net savings resulting from these activities. EM&V results indicate that strong savings are occurring as a result of the Program Administrators' efforts, but that savings, in particular for several gas programs, are not as high as originally forecasted. This is an important factor in looking to establish goals for 2013 -2015.

## e. Appreciative Inquiry Summit

The Plan takes into account the results of the Appreciative Inquiry Summit hosted by the Program Administrators in May 2012. This PA-hosted summit, independent from the efforts of

the Council, provided a venue for a diverse array of nearly 300 key stakeholders, including customers, civic leaders, contractors, key trade allies, energy efficiency experts, and others to provide the PAs with insights to guide efforts designed to continue to create a culture of sustainability in the Commonwealth.

The event provided an opportunity for customers and other stakeholders to contribute their expertise, their opinions, and their experiences to help the PAs better understand their needs and interests. Additionally, the attendees were offered an opportunity to better understand the full breadth of activities being undertaken and planned by the PAs and to contribute to making this Plan and its implementation more responsive and effective to make homes, businesses, and organizations more energy efficient.

Participants articulated their needs and wishes with respect to energy efficiency and developed specific recommendations for the future. The needs and wishes in those statements have been considered and addressed in this Plan. Dominant themes emerging from participants include: the need for more education and training of students and practicing energy efficiency professionals to build a broader base of educated and capable consumers and providers; the need to develop more targeted and customer-centric offerings and initiatives to specific subsets of customers; and simplifying and improving the customer experience.

The PAs have developed a detailed report on the Appreciative Iniquiry Summit that is now posted on the Mass Save website for easy access to all participants.

# f. Council Meetings

The Program Administrators have also considered presentations made and materials presented at Council meetings both by the Councilors, their Consultants, industry stakeholders and the general public. The level of interest and commitment evidenced by these presentations confirms that opportunities for savings remain in Massachusetts because its citizens embrace a culture of energy efficiency and sustainability. At a more specific level, these comments have suggested, among other things, program design enhancements that the Program Administrators believe will help them target and achieve new savings in 2013-2015. For example, public comments have helped shape the Program Administrators' new initiative targeting economically challenged areas and their new approaches to targeting the healthcare sector and municipalities. Comments from the DEP have been particularly helpful in identifying opportunities in the wastewater facility sector.

## g. Consultant Assessment

The Program Administrators have reviewed the energy efficiency potential assessment developed and prepared by the Council's Consultants and presented at the March 13, 2012 Council meeting. After a careful review of this assessment, the PAs note that differences are driven by the following core issues:

• The assessment was conducted before the most recent set of EM&V results were available. Therefore, the Consultants were not able to take into account evolving baselines or evaluation findings when completing their review of available secondary

data. In the Program Administrators' view, this understandable impediment has resulted in an overstatement of available cost-effective opportunities, especially in the gas sector.

- The Program Administrators project that the cost of savings to achieve the stretch goals in this Plan are higher than proposed by the Consultants in their assessment. The Program Administrators have carefully reviewed proposed cost drivers and have summarized those drivers in section III.D.1 below. The Program Administrators have shared their analysis with the Consultants and anticipate continuing to work together.
- The PAs believe that they will be able to have more effective and informed discussions with the consulting team on their initial assessment given the existence of new EM&V results and the extensive planning efforts reflected in this Plan.

Based on the PAs' review of the Consultants' assessment, the PAs have determined that the assessment relies heavily on assumptions that have serious technical issues. The key analyses utilized by the Consultants and the areas of concern that were identified are as follows:

- The Marketing Opportunity Analysis (Point 380 Study) results are misapplied. This analysis was framed to inform go-to-market strategies and not as a technical potential study.
- Based on conversations with customers, savings associated with an early retirement opportunity have been overstated in the Consultants' assessment.
- The PAs have limited confidence in the applicability of the out-of-state potential studies referenced in the assessment in view of the mature efficiency market in Massachusetts. In addition, some of the referenced studies are dated and, as a result, do not take into account changes in baseline energy use assumptions that are reflected in the Program Administrator's proposed savings goals.

These three technical concerns are discussed below.

• <u>Marketing Opportunity Analysis (Point 380 Study)</u>

The objective of the analysis was to deliver relative market opportunity findings and was neither designed nor executed in an appropriate fashion to meet needs of a potential study. The study confirms that there are large opportunities in key segments and those opportunities are being leveraged to inform PA go-to-market strategies. Although the study presented achievable market opportunity in year one, this was necessary in order to demonstrate the relative importance of sectors and measures only. The achievable market opportunity values presented are not proportional to total achievable market opportunity and are intended only to forecast the market opportunity for a given set of measures implemented in the near term.

The study was informed by PA-specific considerations such as past performance, budgets and operating characteristics. Neither the speed of ramp-up nor slope of s-curve was defined. Even minor discount rate changes could significantly impact aggregate potential estimates. Furthermore, the study relies heavily on secondary data (note: primary data collection would have been emphasized had total achievable potential been a key objective). • Early Retirement Opportunity Assessment

It is critical to understand that customers do not make the decision to replace functioning equipment based on efficiency alone. Customers need to "assume" that the equipment could breakdown anyway in the near future. Barriers to early retirement include:

- Replacement cost is very high compared to savings and maintenance and repair costs which are relatively modest in many cases
- Best case scenarios have paybacks of 10-20 years
- There is no "burning platform" for customers when equipment is still functioning
- Furnaces & boilers are not 1-1 replacements, with larger scope, cost and risk
- Code compliance issues
- Additional Referenced Studies

*Massachusetts* - The GDS study was completed in 2009 and thus did not account for significantly lower gas avoided costs, which are used to determine cost-effectiveness. In addition, this study did not take into account changes in baseline energy use or evaluation study results that are now reflected in proposed efforts.

*Vermont* - While the study was conducted for a state in the same region, the demographics and firmographics of Vermont differ significantly from Massachusetts, which limits the applicability of that study's findings in Massachusetts.

*Rhode Island* - A significant portion of projected achievable savings were from:

- Behavioral programs not yet launched in Rhode Island where evaluated results could not be used to inform performance as is the case in Massachusetts.
- Price response programs included in the assessment that are not designed and, in addition, may not be compatible with energy efficiency.
- New/emerging technologies that were identified as measures that had technical potential, but were not yet economical.

Furthermore, no modeling was used to demonstrate how specific items that are not currently economically justified would become economical. Cost modeling of future technologies was not informed by research and likely underestimates the actual costs needed to realize the "achievable" potential. The report indicates that it is based on conservative assumptions, but that assertion is supported with only logical arguments as opposed to empirical evidence/facts.

As noted above, now that EM&V results are in and cost drivers are better understood, the Program Administrators are engaging in more refined, informed, and effective discussion with the consulting team about its assessment. The Program Administrators remain open-minded to suggestions that will increase opportunities to deliver available cost-effective energy efficiency savings.

## h. Re-Assessment of Savings Goals following June and July 2012 Council Meetings

At its June 12, 2012 meeting, the Council requested that the PAs reassess the savings goals in their April 30, 2012 short form submission. The Council stated:

Reassessment of Savings Goals—where appropriate, considering all-costeffective mandate, the Council's priorities, including sustainability, cost drivers and bill impacts, determine whether the PAs can increase savings goals for both gas and electric program portfolios, supported with scenario analysis where helpful.

At its July 23, 2012 Council meeting, the Council, while noting much positive progress, requested that the PAs continue to assess savings goals and increase them even further. Each of the PAs has reassessed savings goals consistent with these requests, after expressly considering the factors enumerated by the Council. In this Plan, the Program Administrators provide detailed discussion of their review of the all cost-effective energy efficiency mandate (Sections I.F.3, III.A.3, III.B.1, and III.D), the Council priorities (Section I.G), sustainability (Sections I.G, III.B, and III.D), cost drivers (Section III.D.1), and bill impacts (Section III.E). In addition, each PA internally conducted multiple scenario analyses examining measure mixes, different costs, and different savings levels. The PAs engaged in extensive collaborative discussion with each other, considering multiple data points, including the Council's Consultants' recommended savings levels, planning assumptions, and sharing of best practices. As indicated in Section III.D.3 and Appendix H, a number of PAs with unique service area challenges expressly reviewed scenarios showing potential bill impact effects associated with materially higher savings levels and have presented the results of such analyses in summary format.<sup>16</sup>

Another essential factor that was considered by the PAs after the submission of the April 30, 2012 short form submission was the application of new EM&V results. As effectively presented during the June 25, 2012 EM&V webinar, new study results that became available after the April 30, 2012 short form submission for both electric PAs (in particular with respect to the Home Energy Services initiative) and for gas PAs (in particular with respect to large C&I projects and weatherization projects, as well as with respect to certain equipment rebates) have materially reduced savings estimates for a number of important initiatives offered by the Program Administrators. As described in the cost drivers section in Section III.D.1 above, the effect of these results is to make it more challenging and more costly to achieve the savings levels presented in the April 30, 2012 short form submission. In short, maintaining the savings goals presented in the April 30, 2012 short form submission became much more challenging.

Notwithstanding these challenges, the PAs have proposed the most aggressive set of integrated electric and gas savings goals in the nation, reflecting the PAs' deep commitment to

<sup>&</sup>lt;sup>16</sup> As indicated at the June 12, 2012 Council meeting, there are multiple different methods of scenario planning that are possible. In the event the Council believes that additional specific scenario analyses would materially benefit the Council's review, such analyses can be discussed at the September Council meetings.

fulfilling the mandates of the GCA, and their reasoned confidence in their excellence in in-thefield implementation. See Appendix C. Notably, for electric PAs, the Commonwealth's two largest electric companies, National Grid and NSTAR, as well as WMECO, are each proposing escalating savings levels of 2.5 percent, 2.55 percent, and 2.6 percent of retail sales, which are more challenging goals than have been historically set. Both Cape Light Compact and Unitil are proposing very aggressive savings goals that reflect the unique challenges of their service areas, as have been recognized previously by the Council. All electric PAs have increased savings goals (and decreased costs) in response to comments and suggestions on the July 2, 2012 draft Plan. For gas PAs, based on Council and DOER requests for increased savings targets from the levels proposed on July 2, the Program Administrators have proposed escalating statewide target levels of savings of 1.10 percent, 1.12 percent, and 1.15 percent of retail load. These targets are supported by the Council's Consultants. Each of NSTAR and National Grid is proposing cumulative, three-year savings levels in excess of this challenging benchmark (National Grid's 2013 savings are slightly below the target and 2014 and 2015 savings are above the target). Moreover, Columbia Gas of Massachusetts, The Berkshire Gas Company, New England Gas Company, and Unitil, have each increased overall savings goals as compared to the levels proposed in the July 2, 2012 submission based upon the Council's and DOER's requests to reassess savings goals and each Company's continuous self-assessment.

In sum, each of the PAs has carefully considered and reassessed its savings goals in light of the Council's request and in light of the factors enumerated by the Council, as well as multiple other factors described in this Plan. The PAs emphasize that this Plan is an integrated whole and each of the multiple elements set forth in the Plan relate to a certain degree with the goal setting process. The process is iterative, data-reliant, integrated, and involves a level of judgment after consideration of multiple data points. The PAs have aggressively looked to see how they can increase savings goals while also remaining cognizant of the additional priorities and emphases enumerated by the Council. The nation-leading and aggressive savings goals set forth in this Plan reflect those intense efforts, and the PAs' reasoned confidence, as a statewide team, in their abilities to deliver benefits on an integrated basis to customers at levels that lead the country. Importantly, the goals demonstrate the PAs' careful consideration of the Council's requests on July 23, 2012 and their responsiveness to these requests. In short, the Program Administrators are proposing integrated savings goals that have never been matched for any similar sustained effort—they are helping Massachusetts to lead the nation in energy efficiency.

## 2. Key Factors, Challenges and Market Barriers

While seeking all available energy efficiency and demand reduction resources that are cost-effective or less expensive than supply, the PAs considered certain key factors, challenges and market barriers in their assessment of the achievable level of energy efficiency set forth in the Plan. These factors were included in the assessment of all available cost effective energy efficiency in the 2010-2012 three year plan supported by the Council and approved in the Orders. Accordingly, they have been considered by the Program Administrators in developing the proposals set forth in this Plan.

## a. Market Barriers

This Plan, which strives to obtain all available cost-effective energy efficiency, is grounded in an understanding that market barriers exist and deliberately strives to address significant market barriers and policy concerns.

To be successful in energy efficiency, the programs must bridge the five major market barriers of awareness, availability, accessibility, affordability, and aversion to risk. These barriers affect customers' adoption of energy efficiency measures and the ability of Program Administrators to achieve and obtain savings. This Plan outlines many initiatives that Program Administrators feel are critical in bridging these five major market barriers.

- Awareness is a barrier that historically was not confronted on a large scale, given capped budgets, marketing, and outreach. This Plan recognizes that continued strong public education, marketing, and outreach, including community-based efforts, will be needed to achieve deeper and broader penetration. Deeper penetration refers to the promotion of additional cost-effective technologies and strategies to capture comprehensive, whole-building savings among the traditional base of expected program participants. This deeper penetration requires raising participants' awareness and understanding of the value of investing in additional measures that create increased savings per participant. In addition to expanding marketing and incentive promotion strategies, this Plan incorporates other strategies to overcome awareness barriers, with the goal of sustaining and increasing the level of participation among eligible customers, *i.e.*, making participation broader. Broader penetration can include outreach to traditionally hard-to-reach customer groups, including economically marginalized communities and groups where English is not the first language.
- Availability is a barrier when manufacturers either do not produce or do not effectively market sufficient quantities of energy efficient products and services. Availability may also be constrained by limited workforce or delivery mechanisms. The challenge for manufacturers in the energy efficiency sector is to respond not only to the Commonwealth's demand for more efficient products, but also to demands for such products nationally or even globally. This challenge is compounded by the economic pressures which reduce manufacturers' willingness to make additional investments. From a workforce perspective, Program Administrators recognize that continued workforce training and deployment is required to effectively deliver the programs. This is not an insignificant barrier.
- Accessibility is another market barrier which refers to the customers' access to the product. To mitigate this barrier, Program Administrators must continue to connect with mid-stream market actors, such as distributors, to help ensure that products are displayed and stocked in sufficient quantity. The program descriptions set forth in this Plan provide for continued work with key market actors, and include campaigns for training and marketing, as well as proposed community mobilization outreach strategies.
- Affordability is a market barrier resulting from the initial cost of energy efficiency solutions. Program Administrators are concerned that affordability remains a major barrier and one that is more difficult to predict as customer buying patterns have changed dramatically with the advent of more limited credit. The Plan attempts to mitigate this

barrier through the use of incentives, new delivery models for economically challenged neighborhoods, as well as through the use of broadly accessible financing In some cases, particularly with respect to gas energy efficiency efforts, the PAs are proposing to increase incentives for measures so that the low commodity cost of natural gas does not impede investments in cost-effective gas energy efficiency measures and services.

- Aversion to Risk is a market barrier that describes customers who are unwilling to take a chance on technologies that they perceive to be unproven. In order to address this barrier, the Program Administrators seek to provide detailed, clear information to customers about the direct benefits of energy efficiency measures. In some cases, this information will be provided to customers in the form of a case study that highlights the performance of proposed measures, helping to reduce the perceived risk associated with energy efficient measures and practices.
  - b. Policy Issues

In addition to market barriers, it is important to also understand the policy issues that need to be addressed to secure all available energy efficiency. These include economic, sustainability, and regulatory issues.

- Economic obstacles continue to be relevant in today's environment. The Program Administrators recognize the Plan's tremendous value, but also understand that it is important to consider the short-term rate impacts of the ramp-up of these programs. Given the sensitivity to the cost of the programs, this Plan discusses the associated preliminary expected bill impacts of program implementation. Traditional incremental bill impact analyses are provided for each Program Administrator in Appendix B. Detailed bill impact analyses for each Program Administrator using the new bill impact model being developed under the auspices of the Department will be provided in the October Plans and will also contain the information required by the Department's orders in D.P.U. 08-50-A and D.P.U. 08-50-B.
- **Sustainability** of the programs is an important consideration for the Plan and an expressly repeated priority of the Council. Many advocates, including the Program Administrators and the Attorney General, stress that in achieving all available energy efficiency, the annual efforts must also strive to be sustainable for the long term. This sustainability is vital to support the health of the economy, and the growth of the workforce and infrastructure needed to ensure the long-term benefits of these efforts.
- **Regulatory Guidance** includes the support of strong regulatory frameworks that complement the Program Administrators' ramp-up of programs. These frameworks create a healthy regulatory infrastructure by which Program Administrators can confidently advance programs knowing that there is clarity in the regulatory rules and process and the opportunity to align shareholder objectives with public policy objectives. The Department's investigation in D.P.U. 11-120 is an ongoing example of the strong commitment to regulatory guidance in Massachusetts, and the Program Administrators will incorporate any outcomes from this proceeding into their plans as soon as practicable after an Order is issued. The Program Administrators appreciate ongoing efforts of the

Department and other stakeholders to streamline regulatory processes associated with energy efficiency, as evidenced in the D.P.U. 11-120 Phase II proposal.

# c. Assessing Technical Potential

As noted above, the Program Administrators used multiple resources to build a robust understanding of the potential for all available cost-effective energy efficiency and demandreduction resources. These efforts all are grounded in the definition of "Technical Potential" as the complete penetration of all measures analyzed in applications where they are deemed technically feasible from an engineering perspective. Technical Potential does not necessarily take into account cost-effectiveness, budget constraints, or whether homeowners or businesses are willing to undertake energy saving actions or investments

Economically Achievable Energy Efficiency Potential ("EAEEP") is defined as that portion of the technical potential that is cost-effective (either from a customer, societal, or total resources perspective). As was endorsed in the 2010-2012 Plan as approved in the Orders, this 2013-2015 Plan aggressively targets all available cost-effective energy-efficiency resources, but the Plan also takes in account program implementation constraints such as market and policy barriers. Such barriers led to this Plan's focus on obtaining all available cost-effective energy efficiency in a manner that allows for a sustained effort and that does not create unacceptable bill impacts, consistent with the Council's Priorities, the Sense of the Council document of June 12, 2012, Department precedent and the PAs' public service obligation to their customers.

Assessing potential takes into account impediments to program implementation, including financial, political, and regulatory barriers that are likely to limit the amount of savings that might be achieved through energy efficiency and demand response programs. It, therefore, recognizes both the market and policy barriers. After more than two decades of successfully implementing energy efficiency programs, the Program Administrators have an in-depth understanding of these barriers and were able to integrate their knowledge of both market and policy concerns to inform this Plan. The program incentive design, delivery models, and support infrastructure developed by the Program Administrators and discussed throughout this Plan are informed by a careful review of different types of potential.

# 3. <u>Allocation of Funds for Low-Income Programs and Education</u>

Energy efficiency funds shall be allocated to customer classes in proportion to their contributions to those funds, and, "at least 10 percent of the amount expended for electric energy efficiency programs and at least 20 percent of the amount expended for gas energy efficiency programs shall be spent on comprehensive low-income residential demand side management and education programs." G.L. c. 25, § 19(c). Based on the budget figures set forth in this Plan, for electric Program Administrators, 11 percent of the total budget will be allocated to the electric low-income residential sector for 2013-2015. Based on the budget figures set forth in this Plan, for gas Program Administrators, approximately 22 percent of the total budget will be allocated to the gas low-income residential sector for 2013-2015.

# 4. <u>Minimizing Administrative Cost</u>

General Laws c. 25, § 19(a) requires the Department, when authorizing energy efficiency programs, to ensure that such programs minimize administrative costs to the fullest extent practicable. Administrative costs, also commonly referred to as Program Planning & Administration ("PP&A") costs, have traditionally been defined as all in-house and outsourced costs associated with planning activities and program administration. These include costs associated with developing program plans, and day-to-day program administration, including labor, overhead costs, and any regulatory costs associated with energy efficiency activities.

As has been their historical practice, each of the Program Administrators is fully committed to pursuing both internal and external opportunities to streamline the administration of their energy efficiency programs and thus their associated administrative costs. To that end, and within the context of the D.P.U. 08-50 Working Group, the Program Administrators initiated discussions in 2010 to review the definition of administrative costs and the classification of the costs in this category to ensure that all Program Administrators report such costs consistently. The result of this effort is that, with one limited exception of the categorization of employee salaries and related expenses,<sup>17</sup> consistent statewide cost categories are in place across all Program Administrators. This allows all interested stakeholders to review administrative costs in an objective manner.

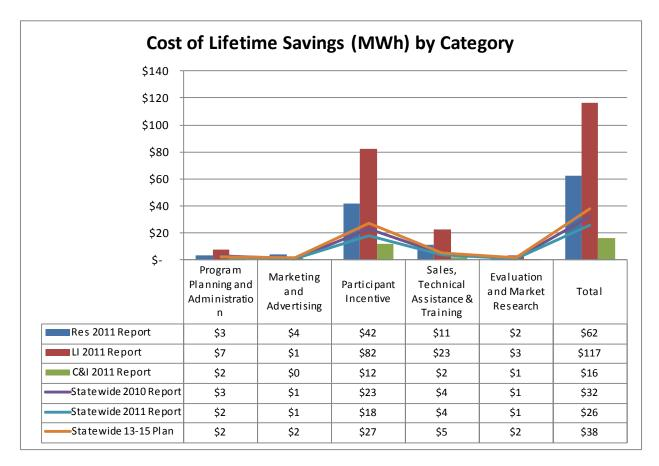
The most significant factor in the PA approach to minimizing administrative costs is the statewide collaborative process, which is used by the Program Administrators to coordinate planning, the adoption of consistent programs and processes, program design, EM&V studies, statewide marketing, regulatory proceedings, and the development and sharing of all best practices. Sharing of these costs, which would otherwise be borne by each Program Administrator individually, results in economies of scale that reduce the cost for each Program Administrator. For example, joint releases of Requests for Proposals ("RFPs) lead to minimization of administrative costs in that the cost for preparation and release of the RFP are shared by the PAs. The Program Administrators also minimize administrative costs by coordinating energy efficiency program delivery, where appropriate, with other customer service activities such as customer acquisition, key account management and trade ally relationships.

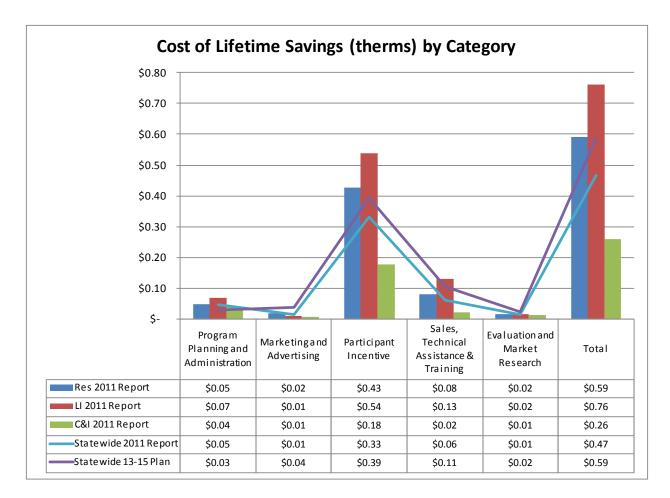
Notwithstanding any appropriate coordination with other customer service departments, it is necessary and appropriate for all Program Administrators to maintain a skilled and dedicated administrative staff in order to ensure successful delivery of programs, compliance with the GCA, timely responses to the directives of the Council, Department, and DOER; and documentation and achievement of substantial savings. The Program Administrators seek to balance the need to minimize administrative costs to the extent prudent with the need to maximize program quality and oversight. Councilors have emphasized the need to devote sufficient administrative resources to successfully implement the aggressive programs called for in this Plan.

<sup>&</sup>lt;sup>17</sup> For certain PAs, employee labor and related expenses are included in the PP&A, Marketing-Advertising, Sales, Technical Assistance & Training, and Evaluation & Market Research categories, depending on the employee's responsibility; for other PAs, all employee labor costs and related expenses are included in the PP&A category. This one limited difference is due to different historical practices and differing staff sizes and staff assignments, as well as internal tracking mechanisms.

While the economies of scale and other steps taken by the PAs to minimize costs are effective, and administrative costs incurred by the PAs are transparent and are presented in each Program Administrator's D.P.U. 08-50 tables, exact quantification of the minimization of administrative costs is not possible in a meaningful way. This is because the continuous scaling up and evolution of the Plans make it impossible to establish a solid baseline for a comparison. When the variables are constantly (and necessarily) shifting, there is no opportunity to make a meaningful quantitative comparison or to estimate a counterfactual. Further, a direct quantitative comparison would not be useful because it would only provide a comparison of two points in time; the mandate of the GCA, however, is to seek administrative efficiencies, which is a continuous process that evolves along with energy efficiency planning and programming, whereas costs and administrative efficiency opportunities are always changing. The Program Administrators seek to minimize costs at all available opportunities, and not just from one point in time to another.

The PAs note, however, that they carefully track administrative costs and, as indicated in the statewide summary tables provided with this Plan (and as highlighted in the PAs' September 11, 2012 presentation to the Council), administrative costs as a proportion of overall PA-spending is projected to decrease in 2013-2015, with increases in proportionate spending on customer incentives and technical assistance. Please see the tables below for a graphical view of costs.





## 5. <u>Competitive Procurement Process</u>

The Program Administrators utilize competitive procurement processes to engage and retain contractors and vendors to perform activities including, but not limited to: audit delivery; quality control; monitoring and evaluation; marketing; and website design. The Program Administrators are committed to continuing to utilize competitive procurement practices to the fullest extent practicable throughout the implementation of the 2013-2015 Plan. Therefore, consistent with past practice, the Program Administrators anticipate that they will issue RFPs to engage appropriate third party vendors to provide energy efficiency services, consider the input of the Council with respect to the retention of necessary consultants, and, where necessary, work collaboratively to ensure that energy efficiency services have been procured in a manner that minimizes cost to the ratepayers, while maximizing the associated benefits of that investment. In order to build upon the progress made in the 2010-2012 Plan, the Program Administrators will continue to work to expand the pool of qualified program vendors, promote the entry of new market actors into contractor and subcontractor roles, and ensure the transparency of the contractor bidding process and selection criteria used to evaluate proposals.

## 6. Demand Response

Demand Response is not a key focus in the proposed Plan because such efforts are difficult to cost-justify using the current Total Resource Cost test. Demand savings, however,

are a key benefit of proposed efforts. In addition, demand response "enabled" measures and systems, including those that have the potential to be dispatched or controlled in conjunction with Smart Grid systems, are featured in proposed efforts. Further, where applicable, the PAs will facilitate engagement with demand response providers in the open marketplace. Examples of potential measures and systems contemplated include but are not limited to "Smart" devices, energy management system sequence of operations, dimmable lighting systems and controls, as well as demand response enabled technologies.

## C. <u>Funding Sources & Financing Initiatives</u>

The Program Administrators seek to leverage available funding sources and financing initiatives in order to increase the benefits of the Plan and minimize customer rate impacts. The following funding sources and financing initiatives are currently available to the Program Administrators.

# 1. <u>System Benefit Charge (electric only)</u>

The System Benefit Charge ("SBC") is calculated consistent with G.L. c. 25, § 19(a) which states: "The [D]epartment shall require a mandatory charge of 2.5 mills per kilowatt-hour for all consumers, except those served by a municipal lighting plant, to fund energy efficiency programs including, but not limited to, demand side management programs."

# 2. Forward Capacity Market ("FCM") Proceeds (electric only)

Pursuant to G.L. c. 25, § 19(a), electric Program Administrators' energy efficiency plans shall be funded in part by "amounts generated by the distribution companies and municipal aggregators under the Forward Capacity Market program administered by ISO-NE, as defined in section 1 of chapter 164."

The Program Administrators allocate FCM funds across customer sectors according to each sector's percentage of contribution to SBC funds. Each Program Administrator's projection of individual FCM revenues is based on its respective FCM bidding.

Bid levels are based on projected and historic achieved annual peak period MW reductions from a PA's energy efficiency programs, as well as ongoing studies and evaluations that may affect savings. Bids into the FCM must be submitted three years in advance. Therefore, the PAs develop bids based on estimates using the best information available at the time. The PAs also must balance the goal of maximizing FCM revenue with the financial risk to program funding if projected peak savings are not achieved.

As noted above, a portion of the funding for energy efficiency efforts including customer incentives is derived through participation in the FCM. Although limited, there are some unique opportunities to further benefit customers and increase savings, as well as the region's capacity requirements. The PAs will provide FCM-supported energy efficiency services to electric customers who are not currently eligible for services due to other factors. For these customers, incentives would be limited to the value of the lifetime revenue stream associated with the

demand savings from the project less any administrative expenses that are associated with the project.

#### 3. <u>Regional Greenhouse Gas Initiative Proceeds (electric only)</u>

The electric Program Administrators have estimated the proceeds they expect to receive from Massachusetts' participation in the RGGI based on the following assumptions.

Projections take into account anticipated lags between when RGGI auctions occur and when DOER is able to transfer funds to each electric PA. In 2013, the electric Program Administrators will be allocated revenues from a part of 2012 and part of 2013 RGGI auctions. In 2014, the electric Program Administrators will be allocated revenues from a portion of 2013 and a portion of 2014 RGGI auctions. Similarly, in 2015, the electric Program Administrators will be allocated revenue from a portion of 2014 and a portion of 2015 RGGI auctions. The Program Administrators are working with DOER to develop a forecast that more accurately projects receipt of funds from DOER.

Eighty percent of the Massachusetts proceeds from RGGI auctions will be allocated to energy efficiency Program Administrators, consistent with the Green Communities Act's directives that cap-and-trade pollution control programs including, but not limited to, not less than 80 percent of amounts generated by the carbon dioxide allowance trading mechanism established under the RGGI Memorandum of Understanding and the NOx Allowance Trading Program, will be made available for energy efficiency program expenditures. G.L. c. 25, § 19(a).

Electric Program Administrators will receive RGGI proceeds in proportion to the amount of funding required to fund their energy efficiency programs above the SBC and FCM.

The electric PAs expect that DOER will continue to pay the electric Program Administrators' portion of the costs of the Council's Consultants retained pursuant to G.L. c. 25, §22(c) out of the 80 percent of RGGI auction proceeds that are allocated to the PAs. This assumption is reflected in anticipated RGGI proceeds amounts, which take into account the reduction of proceeds receivable by the PAs by the amount payable to the Consultants. Because the Consultant fees will be paid by DOER directly out of the RGGI proceeds, the electric PAs' proposed budgets do not include separate expense amounts for Council Consultant costs.

Additional assumptions used by the Program Administrators with regard to the number of Massachusetts allowances sold in each year and the clearing price of future auctions are provided in the table below.

## Forecast: RGGI Allowance Sales & MA EE Funding

	2013	2014	2015
Allowance Price (\$/Ton)	1.97	2.01	2.05
Projected Allowance Sales (million tons) <sup>1</sup>	118	118	113
Total RGGI Proceeds (\$M)	232	236	231
MA RGGI Proceeds (\$M)	37	38	37
MA EE RGGI Funds (\$M) <sup>2</sup>	30	31	30

(1) Allowance sales forecast based on 2012 RGGI Intergrated Planning Model (IPM) results & historical sales patterns(2) 80% of MA RGGI proceeds dedicated to energy efficiency (EE)

The Program Administrators have been monitoring the 2012 RGGI program review. The projected allowance, allowance price and revenue forecast included in this Plan assumes no changes to the current operating structure. The PAs will continue to monitor RGGI market conditions.

# 4. <u>Energy Efficiency Reconciliation Factor ("EERF") (electric only)</u>

In the event that program costs exceed other available revenue sources, a fully reconciling funding mechanism, the EERF, ensures that the costs for all available cost-effective energy efficiency measures will be funded. The EERF recovers and reconciles energy efficiency costs for a particular program year with the revenue an electric PA receives through: (1) the SBC; (2) participation in the FCM; (3) proceeds from participation in cap-and-trade programs such as RGGI; (4) LBR, for electric PAs without a Department-approved decoupling mechanism; and (5) proceeds available from other private or public funds that may be available for energy efficiency or demand resources. G.L. c. 25, § 21.

# 5. <u>Carryover Information</u>

In determining its Energy Efficiency Surcharge, a Program Administrator takes into account funds carried over from the previous year's program, whether positive or negative. These "fund balances" are used to adjust projected funding levels in the Plan.

## 6. <u>Outside Funding Levels</u>

The 2013-2015 Plan does not contain outside funding assumptions given the absence of material viable funding sources. The Program Administrators, as well as Councilors and government agencies, all actively continue to seek new sources of outside funding. The Program Administrators' approach in this regard reflects lessons learned over the course of the 2010-2012 plan, in particular the low likelihood that a major new federal "cap and trade" program will be implemented in the foreseeable future as had been anticipated when the 2010-2012 Plans were initially developed and approved by the Council.

# 7. <u>Financing Initiatives</u>

During the course of the last two years, the Program Administrators developed, deployed an offered customers several financial products in conjunction with the Massachusetts Bankers Association and Credit Unions - with roughly fifty financial institutions participating in this initiative. The new Mass Save<sup>®</sup> financing initiative is offered through multiple financial institutions. The Program Administrators expect to have enough capital infusion from the diverse Massachusetts lending community to meet customer demand for financing in the next three years. The Program Administrators' collaboratively-developed financing initiatives reflect both the strong coordination among the PAs, as well as the Program Administrators' responsiveness to comments and suggestions from Councilors. Program implementers in other states have frequently contacted the Program Administrators to learn from the Massachusetts experience in development of a state-of-the-art lending initiative that leverages the experience of local banks.

The HEAT Loan initiative also remains available, which provides qualified customers with zero percent interest loans up to \$25,000 with terms up to seven years and can be applied towards certain specified energy efficiency upgrades. With the express support of DOER and the Council, a portion of the HEAT Loan may be used to finance the mitigation of barriers preventing the installation of energy efficient measures (*i.e.*, pre-weatherization measures). From 2010 to 2012 (to date), HEAT Loan funds totaling approximately \$70,106,000 were approved for customers to make energy efficiency improvements. For 2013-2015, certain gas PAs are proposing additional budgetary dollars in the Residential Home Energy Services initiative to make the HEAT Loan available in support of gas energy efficiency efforts in service territories where electricity is supplied by a municipal light plant. All customers of electric PAs will receive the HEAT Loan applications. Gas PAs that have municipal electric companies within their territories will offer the HEAT Loan to those natural gas/municipal electric customers. Hence, all customers that pay into the SBC funds will be able to access the HEAT Loan. The gas PAs that have no line-item budget for the HEAT Loan have no municipal electric customers within their respective territories.

Financing allows customers, who may not be able to raise enough capital to pay for their customer contribution, to borrow funds in order to invest in energy efficiency. Customer financing does not reduce the amount of money necessary to be collected from ratepayers because it does not reduce the Program Administrators' energy efficiency budgets. To the extent that access to low-cost capital is a barrier for certain customers, financing can alleviate that and encourage energy efficiency investments.

The Program Administrators are continuing their efforts to understand the nature of barriers, for different customer segments, which may be related to accessing capital, and to explore financing products/solutions to address them, particularly for C&I customers who have not taken advantage of the financing mechanism described above in great numbers as has been the case for residential customers. In addition, some of the Program Administrators are proposing to provide customers with the ability to repay their share of program costs with zero percent interest over a two year period.

## D. <u>Summary of Budgets, Savings, and Benefits</u>

For the 2013-2015 Plan, the Program Administrators have sought to balance savings and budgets; therefore, savings goals are aggressive in order to acquire all available cost-effective energy efficiency, but sustainable so that these aggressive goals can be maintained throughout

the entire three-year period and planned with consideration of bill impacts. The Program Administrators have integrated planning and implementation in order to achieve sustainable savings. Based on prior experience, in this Plan, the Program Administrators have taken note of EM&V factors and trends when planning savings goals. The process for developing goals is discussed further in Section III.D.2, below. In order to present reliable data, the Program Administrators have focused on program-driven savings, which are the savings achieved through the efforts of the PAs. The PAs intend to participate in the working group which will be convened to explore if and how a market-based approach could be developed and implemented per D.P.U. 11-120-A, as discussed in Section III.O below.

Budgets in this Plan take into account statutory low-income expenditure requirements, and reflect economies realized through prior efforts. In 2013-2015, the PAs are placing an increased focus on benefits. In determining target benefits, the PAs have sought to accommodate the effect of changed avoided costs.

The budgets, savings, and benefits tables in this Plan are preliminary, and will necessary evolve based on (1) any (currently unexpected) changes in regulatory policy, such as cost recovery and incentive plans; (2) planning refinements; and (3) program level data.

#### 1. <u>Cost Drivers</u>

#### Introduction

The Program Administrators' statewide energy efficiency programs have evolved significantly since the development of the first three-year plan in 2009. As a result of their success, the Program Administrators are currently facing a new series of challenges – changes in projected program costs and the hurdles associated with achieving historically high savings levels on a sustained basis after having already had notable success in penetrating markets. To address these challenges and deliver the most cost-effective energy efficiency programs to their Massachusetts gas and electric customers, the Program Administrators seek to develop a thorough understanding of current and future cost drivers and savings levels for their proposed energy efficiency programs. The Council has identified cost drivers as a core priority and has asked that the Program Administrators continue discuss such cost drivers in the Plan. The Program Administrators address this priority below.

Since the July 2 submission of the Plan, the PAs have continued to work with the Council Consultants to identify the largest, most material cost drivers and to understand the impacts to the PAs budgets, savings goals and bill impacts. This work has entailed an intensive, good faith effort, with multiple conference calls and exchanges of data, utilizing data from National Grid and NSTAR given their indicative role as the PAs with largest customer bases in the Commonwealth. While multiple inputs and assumptions at the detailed measure level, and at the macro statewide level all drive costs, based on the work of the PAs and the consultants to date, the four main drivers that affect the PA cost of savings are Evaluation, Measurement and Verification results, new codes and standards that increase baselines and decrease potential savings, new measures and approaches that were not implemented in 2011, and the effect of varying measure mixes in each PA's projections.

The PAs and Council Consultants primarily have used 2011 evaluated results as a baseline for costs to achieve, as it represents the most recent and best available information. It is important to note however that 2010 information (which had higher costs than 2011, e.g., \$0.032 per lifetime kWh as opposed to \$0.026 in 2011) and 2012 MTM data (again with higher costs at \$0.041 per kWh than 2011) are also important data points and factor into any overall discussion of cost drivers From there, the cost drivers team looked at the four drivers listed above in an attempt to quantify the effect on costs going forward and to narrow the previously existing gaps in the consultants and the PAs views on costs to achieve in 2013-2015. The cost drivers can have both negative and positive impacts on the cost of savings, but overall the PAs experienced a net increase in costs to achieve its savings targets in 2013-2015 relative to 2011. Some key takeaways:

- Adopting EISA standards for lighting measures and shifting the measure mix more towards LEDs instead of CFLs will increase the cost per kWh
- Furnace standards increased from 78% to 90% AFUE and boiler standards increased from 80% to 82% AFUE. Increased standards raise the baseline for energy efficient equipment, decreasing the incremental savings that PAs can claim. PAs had to change its measure mix to offer equipment above the new standards. These changes increased the cost per therm.
- New approaches in the gas plan such as paying for the costs of pre-weatherization and budgeting for multi-family master-metered customers increase the cost per therm.
- 2011 Combined Heat & Power savings levels are not replicable in the 2013-2015 Plan. This low-cost measure decreased the 2011 cost per kWh as compared to what is reasonably projected going forward.
- EM&V results for the Home Energy Services initiative increased the cost to achieve for the electric initiative and decreased the cost to achieve for the gas initiative.
- PAs have significantly reduced savings claimed for thermostats in gas residential programs and spray valves in gas C&I programs in anticipation of future evaluation results. This decrease to savings increases the cost per therm.

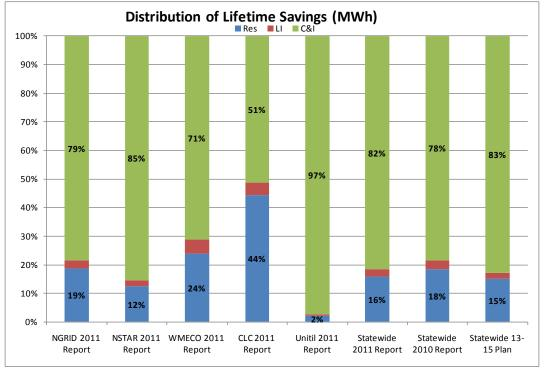
Although some differences in costs estimations with the consultants remain, dialogue will continue and these cost driver discussions have resulted in a material narrowing of the gap in estimated cost of savings, with the consultants increasing their ranges of estimated costs and the PAs decreasing their estimates as compared with July 2 estimates of electric costs. The PAs are involved in ongoing discussions with the Council consultants in a continued effort to come to a consensus on costs presented in the Plan.

#### **Appropriate Variances among the Program Administrators**

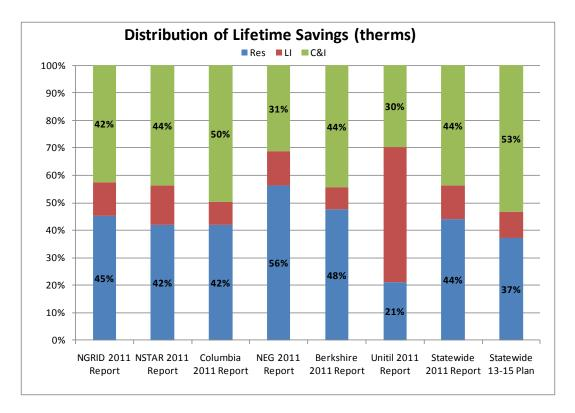
Each Program Administrator is affected differently by each cost driver. Despite statewide offerings and increased application of common assumptions, some variations in savings goals and cost to achieve these goals are appropriate due to unique characteristics in

service territories and PA knowledge and historical experience with its customer base. Building demographics, income types, fuel type and population density vary widely across each PA's service territory and will influence how each PA plans to achieve its goals.

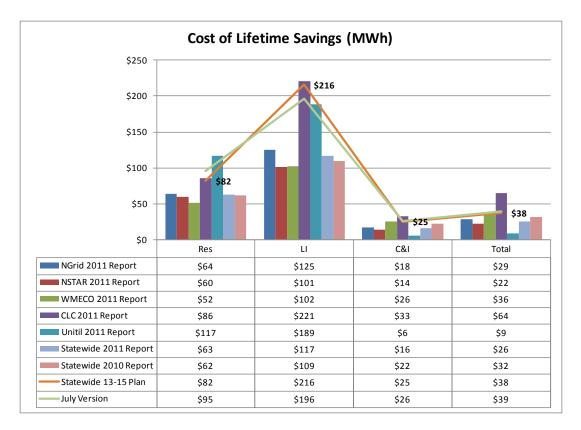
The graph below shows the balance of electric savings by PA and between sectors. The graph shows that the balance of savings between residential, low-income and C&I sectors varies both among the PAs and across years. For example, 97% of Unitil's 2011 savings were achieved in the C&I sector due to a large CHP project. This achievement is not indicative of Unitil's 2013-2015 Plan, and underlies the importance of taking a multi-year look at costs and savings.

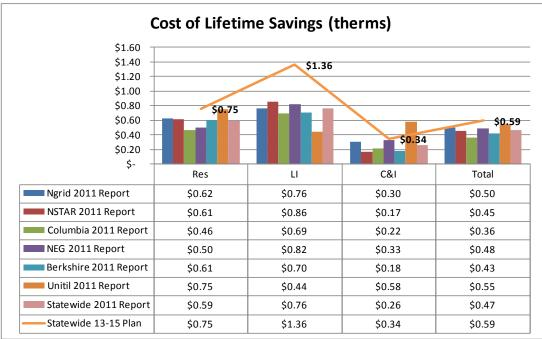


The balance of gas savings between residential, low-income and C&I sectors varies less than electric, as shown in the graph below. However, in the 2013-2015 Plan, more savings are attributable to the C&I sector than what the PAs have experienced in the past.



The distribution of savings among sectors is important to understand because each sector has a very different cost to achieve, with C&I historically being the least expensive sector and low-income being the most expensive sector. The graphs below show the cost of lifetime savings by sector and by PA for 2010, 2011 and 2013-2015.





The important cost drivers implications from these data are that customer and measure mixes are important elements in driving costs (and savings opportunities), and that it is expected and appropriate that there will be some variations in costs (and savings) among PAs based upon their unique mixes and customers and measures within their service areas.

#### Conclusion

As always, the Program Administrators will strive to keep costs down, but the PAs do not control the eroding savings from increases in federal standards and any downward free-rider results from evaluations. There is potential, however, for new opportunities, which the Program Administrators will continue to explore through best practices and market assessments. As standards rise, incremental cost will decline. This could allow for new technologies and measures, which were previously too cost-prohibitive to become cost-effective, and allow for more efficient measures to be included in the Program Administrators' already robust portfolio of programs.

Additionally, the PAs will continue to strive to reduce variations in costs to achieve to the extent practicable through the use of common assumptions. The PAs emphasize, however, that some variations are acceptable and appropriate due to different service territories and varying planned measure mixes, as indicated in the data presented above and in the appendices to this Plan.

## 2. <u>Process to Determine Goals</u>

The PAs engage in a collaborative and iterative planning process for setting savings goals and budgets. The planning process for savings varies for each program and initiative, but certain common assumptions are used across programs and initiatives. An example of a specific planning process includes budgeting for core initiatives within the Residential Products Program, which is very measure-specific and driven by the number of rebates. Other initiatives take a whole house approach and plan by audits, homes, or customer sites. Regardless of the type of program, the PAs typically begin the planning process by looking at historical data from the most recent few years and examine some key metrics that provide insight into participation trends (*i.e.*, how many boilers were rebated or number of weatherization jobs completed), savings achieved, and costs to achieve these savings. The PAs collaboratively discuss changes that need to be made to each program based on both the historical data as well as forward-looking information. Using this information, the PAs may decide, for example, to discontinue measures that have become standard efficiency, or to test new measures for cost-effectiveness and add them to the appropriate program. These types of overarching decisions are done at the statewide level at the respective management committees, ensuring input from all stakeholders and continuous sharing of best practices and facilitating consistency of offerings among the Program Administrators.

Each PA uses this information to develop a forecast that is sustainable for the planning period. To help verify these forecasts, PAs may consult their lead vendors to assist with realistic projections based on field experience in the program or what is in the vendor's queue.

The latest savings impacts are applied to the forecast savings, and the annual and lifetime savings are summed up at the program, sector and portfolio level. The process must be fluid and flexible, because information is received at various times during the planning process that is critical to include, such as evaluation impact results. Changes dictated by evaluation impact results are what make the planning process so iterative. If an evaluation impact result lowers savings for a specific program, the PAs need to adjust the implementation strategies to ensure

that the overall goal at the portfolio is still achievable, while minimizing the impact to the budget. As an example, the 2010 High Efficiency Heating Equipment gas evaluation impacted the PAs so significantly that they would have had to spend three times the program's original budget to achieve the original savings estimates. Instead, PAs reallocated part of this budget to other programs that yielded a lower, more realistic cost per savings.

In addition to forecasting savings goals, PAs must also develop budgets for marketing expenses, internal payroll, evaluation, administrative expenses and vendor-related fees. These budgets are program-specific and are often driven by how aggressive the goals are (a large rampup in savings goals typically needs more marketing dollars), when the program was last evaluated, and how many full-time employees are dedicated to each program. These budgets can vary significantly by PA, and typically make up a quarter to a third of each program's budget, with the largest portion of the budget typically dedicated to customer incentives.

#### 3. <u>Common Assumptions</u>

The Program Administrators recognized that they historically have used different assumptions in energy efficiency planning and reporting. As part of the process of integration, the PAs have emphasized the need for common assumptions and have jointly revised the assumptions used in order to meet this goal. The Program Administrators have common program designs, and continuously work together to develop assumptions and to apply those assumptions in the RMC, C&IMC, low-income best practices, EMC, common assumptions working group, and other PA working groups and discussions.

Despite common program designs, the PAs identified and set forth to eliminate discrepancies with some key planning assumptions such as the definition of a participant, application of evaluation results, budgets, and avoided costs.

The Program Administrators have developed a set of definition guidelines that guide each PA's participant calculation in order to be able to review participants in a consistent manner. Such definitions were designed to most accurately reflect a participant in each program, while keeping in mind the differences in PA tracking. In certain instances, particularly for C&I programs, the PAs seek to reach a conceptual definition, such as location, but may reach it through different fields that are available in their tracking system, such as a representative account number or representative meter at specific location. The definitions that the PAs have used for participants in this Plan are set forth in Appendix M. Using these common definitions, the PAs have worked together to determine how best to apply them to estimate the number of participants for this Plan in a consistent manner.

PAs have also confirmed common approaches to various cost and savings data. The manner of application of evaluation results, including non-energy impacts, has also been determined collectively. Specific program assumptions have been accounted for uniformly, and algorithms will be applied in the same manner across PAs, with such assumptions set forth in the TRM. The PAs also collectively agreed to use the avoided costs from the 2011 AESC study for all three years within the Plan, inflated to 2013 dollars. Transmission and distribution costs will be updated and inflated consistently prior to the October 31, 2012 filing. PAs have made changes to energy DRIPE that will slightly increase DRIPE values in 2014 and 2015 consistently

across PAs. Additionally, PA cost categories are now consistent, with one limited exception of the categorization of employee salaries and related expenses.<sup>18</sup>

The PAs have reviewed all assumptions included in the development of this Plan in order to harmonize them to the greatest extent practicable. This has reduced variances between PAs and allows the PAs to provide the best available data in the most consistent manner.

# 4. <u>Unique Service Areas - Drivers of Appropriate Savings Variations among PAs</u>

As the Program Administrators' statewide energy efficiency programs have successfully evolved to sustain acquisition of all cost-effective energy efficiency, they currently face new challenges in terms of increasing savings targets beyond the already historic levels in place. The PAs are going where no other utilities in this nation have ventured in terms of an integrated statewide, sustained energy efficiency effort. The Council has identified PA variances on savings levels as a core priority and has asked that the Program Administrators discuss what actions and budget levels would be necessary to achieve the level of savings goals presented by the Council Consultants. To understand current and future drivers of savings levels for PAs' proposed energy efficiency programs requires an understanding of cost drivers and how savings, costs and performance incentives are interlinked, which are discussed throughout this Plan. But it also requires an understanding of the unique characteristics and service territories of each Program Administrator.

Some variations among PAs in savings goals and costs to achieve, as discussed in Section III.D.1, are appropriate due to unique characteristics in each PA's service territory, and should continue to be supported by both the EEAC and the Department consistent with sound regulatory policy and the GCA. The Commonwealth of Massachusetts is a composite of different communities and regions. While it is necessary to address energy efficiency plans, programs and objectives on a statewide basis, the detailed factors that influence costs, savings potential, and the cost to achieve savings are different in each PA's service territory. In general, as noted in section III.D.1, and as presented to the Council on September 11, 2012, the data show that service areas with a more robust C&I customer base have more opportunities for savings at lower costs than PAs without this customer mix.

Each PA has a distinct mix of customers and sectors, which affects energy efficiency programs in different ways. For some PAs, the variety of communities in which they serve results in costs, savings and costs to achieve that closely resemble the statewide average. However, for other PAs, the unique or more limited geographical regions they serve can result in a mix of specific characteristics that are significantly different from statewide averages. These specific factors have a direct impact on the costs, savings and cost to achieve that these PAs need to reflect in their individual PA energy efficiency plans.

<sup>&</sup>lt;sup>18</sup> For certain PAs, employee labor and related expenses are included in the PP&A, Marketing-Advertising, Sales, Technical Assistance & Training, and Evaluation & Market Research categories, depending on the employee's responsibility; for other PAs, all employee labor costs and related expenses are included in the PP&A category. This one limited difference is due to different historical practices and differing staff sizes and staff assignments, as well as internal tracking mechanisms.

Each PA has unique demographics, with different mixes of building types, income types, fuel types and population density. For example, the geographical area served by one PA may have a disproportionately smaller percentage of commercial customers in its territory as compared with the statewide averages. Similarly, a PA may have a disproportionately lower-income population than the statewide averages, or serve a region that is economically disadvantaged as compared with the Commonwealth as a whole.

At a more granular level, the mix of energy efficiency measures deployed by one PA may also vary considerably from statewide averages based on factors such as the age of the housing stock, the percentage of homes with electric heat, or the concentration of certain industries and business in the service area. While PAs with lower diversity in key customer segments can be susceptible to larger uncertainties in program performance, they may also be able to tailor go-tomarket strategies and outreach approaches more specifically to their customers in ways that positively impact planning assumptions. All of these factors can result in variances in a particular PA's costs, savings and cost to achieve relative to statewide averages.

In addition, each PA has unique customer demand and customers who have competing priorities. Each PA also has a unique saturation level, with histories of successes. Moreover, each PA has unique expertise and knowledge regarding its individual customer needs, and has taken this into account in setting its savings goals. Despite these many variations, all PAs are increasing their savings goals from the July 2 draft Plan.

As recognized explicitly in the <u>Gas Order</u> and the <u>Electric Order</u> and in the Council's resolutions with respect to the 2010-2012 gas and electric plans, these differences in service areas can justify variations from statewide targets in savings goals and related matters. <u>See, e.g., Gas Order</u> at 28; Council Resolution of October 27, 2009. Specific factors that the Department considered in endorsing the Council's approach included "economic conditions and median income." <u>Gas Order</u> at 28.

In this Plan, The Berkshire Gas Company, New England Gas Company, Unitil and Cape Light Compact are proposing aggressive savings goals that are tailored to the conditions within and characteristics of their service areas and to ensure compliance with the GCA's mandate to acquire all available cost-effective energy efficiency in a sustainable manner. Each of these PAs has also increased its savings goals as compared with the aggressive goals set forth in the July 2 draft of the Plan in response to the Council's comments and outreach efforts by DOER. Presentations related to their specific service territories can be found in Appendix H, with the presentations referring to/summarizing scenario analyses consistent with the Council's requests.<sup>19</sup> Maps showing the PA service territories in the Commonwealth are included in Appendix G. While these PAs expect that BCRs would decrease somewhat as increased savings opportunities are pursued, their core concerns with adopting the Consultants' proposed savings

<sup>&</sup>lt;sup>19</sup> Columbia Gas of Massachusetts has set incremental goals that place it on track to achieve the current statewide savings target of 1.1% of retail sales. Because CMA's goals are only slightly below current savings targets, this variance did not merit separate discussion in this section. By committing to achieve savings targets of 1.02, 1.05 and 1.075 over the next three years, CMA has sought to set goals that are incremental, achievable and sustainable and that will allow for success year to year.

targets are not BCRs, but rather are costs, achievability based upon the characteristics of their customer base and bill impacts.

The presentations in Appendix H outline unique challenges in each PA's respective service area that justify variations from statewide targets and these PAs have welcomed Councilors to visit their service areas: unique communities in which they are all proud to serve. The largest of these PAs, Cape Light Compact, has also made supplemental filings discussing its unique service territory in connection with both the July 2 draft Plan and this September Plan. As part of these filings, the Compact provides a report from an independent expert consulting firm, Synapse Energy Economics, Inc. The report examines the key drivers behind higher costs per lifetime MWh savings for the Compact as compared to other PAs. Both the Council and the Department supported variations from state targets for each of these Program Administrators with respect to the 2010-2012 Plan, and the sound reasoning applied in that decision-making process continues to apply for the 2013-2015 Plan.

All Program Administrators are supportive of these specific requests and note the valuable contributions to the overarching statewide effort set forth in this Plan that are provided by each of these Program Administrators and their personnel. Each Program Administrator, regardless of size, contributes uniquely and materially to the overall statewide effort and commitment that is the hallmark of energy efficiency implementation in Massachusetts. By way of example, the chair of the statewide and essential RMC is a representative of the comparatively very small Berkshire Gas and the RMC has achieved notable success with his leadership. The Massachusetts PAs have developed a team, with each PA assisting the others on energy efficiency efforts based on its strengths and challenges. Reasonable variances in savings goals that reflect these unique strengths and challenges among service areas are entirely appropriate.

5. <u>Electric Statewide Budget, Annual Savings, Lifetime Savings, and Benefits</u>

# BUDGET (\$)

Sector	2013	2014	2015	2013-2015
Residential	\$ 155,518,330	\$ 164,626,848	\$ 172,689,728	\$ 492,834,905
Low-Income	\$ 57,355,051	\$ 57,276,048	\$ 59,090,289	\$ 173,721,388
C&I	\$ 274,832,726	\$ 276,787,905	\$ 290,349,833	\$ 841,970,464
TOTAL	\$ 487,706,107	\$ 498,690,801	\$ 522,129,849	\$ 1,508,526,758

#### ANNUAL SAVINGS (MWh)

Sector	2013	2014	2015	2013-2015
Residential	327,484	362,834	375,923	1,066,240
Low-Income	29,754	28,408	27,682	85,844
C&I	826,901	827,278	851,941	2,506,120
TOTAL	1,184,139	1,218,520	1,255,545	3,658,204

#### LIFETIME SAVINGS (MWh)

Sector	2013	2014	2015	2013-2015
Residential	1,959,051	2,010,467	2,061,223	6,030,741
Low-Income	275,415	265,602	264,199	805,216
C&I	10,882,761	10,861,423	11,443,707	33,187,891
TOTAL	13,117,227	13,137,492	13,769,129	40,023,848

#### **BENEFITS (\$)**

Sector	2013	2014	2015	2013-2015
Residential	\$ 607,538,612	\$ 662,520,914	\$ 707,800,654	\$ 1,977,860,180
Low-Income	\$ 123,129,647	\$ 123,952,994	\$ 127,083,675	\$ 374,166,315
C&I	\$ 1,605,063,345	\$ 1,777,796,853	\$ 1,830,020,431	\$ 5,212,880,629
TOTAL	\$ 2,335,731,603	\$ 2,564,270,761	\$ 2,664,904,761	\$ 7,564,907,125

\* All of these tables reflect statewide "rolled-up" proposals of the individual Program Administrators for 2013-2015.

6. Gas Statewide Budget, Annual Savings, Lifetime Savings, and Benefits

# BUDGET (\$)

Sector	2013		2014		2015		2013-2015	
Residential	\$ 82,963,398	\$	85,418,433	\$	86,668,009	\$	255,049,840	
Low-Income	\$ 36,885,035	\$	38,826,800	\$	40,544,247	\$	116,256,082	
C&I	\$ 51,187,328	\$	54,483,043	\$	56,646,756	\$	162,317,127	
TOTAL	\$ 171,035,761	\$	178,728,275	\$	183,859,012	\$	533,623,049	

#### **ANNUAL SAVINGS (Therms)**

Sector	2013	2014	2015	2013-2015
Residential	9,970,115	11,186,024	11,226,426	32,382,565
Low-Income	1,403,314	1,444,291	1,490,899	4,338,504
C&I	10,371,692	11,036,506	11,565,503	32,973,701
TOTAL	21,745,121	23,666,821	24,282,828	69,694,770

#### LIFETIME SAVINGS (Therms)

Sector	2013	2014	2015	2013-2015
Residential	112,013,579	114,230,296	111,974,410	338,218,285
Low-Income	27,618,402	28,440,618	29,405,710	85,464,729
C&I	151,265,449	161,003,852	171,543,497	483,812,798
TOTAL	290,897,430	303,674,766	312,923,617	907,495,813

#### **BENEFITS (\$)**

Sector	2013	2014	2015	2013-2015
Residential	\$ 176,176,157	\$ 180,006,723	\$ 180,820,892	\$ 537,003,771
Low-Income	\$ 58,186,956	\$ 59,261,356	\$ 60,797,780	\$ 178,246,093
C&I	\$ 158,392,547	\$ 169,517,955	\$ 181,472,231	\$ 509,382,734
TOTAL	\$ 392,755,660	\$ 408,786,035	\$ 423,090,903	\$ 1,224,632,598

\* All of these tables reflect statewide "rolled-up" proposals of the individual Program Administrators for 2013-2015.

#### E. <u>Bill Impacts</u>

Consistent with the goal of the three-year Plan to provide for the acquisition of all available energy efficiency and demand reduction resources that are cost effective or less expensive than supply, the Program Administrators sought to develop a statewide Plan that provides for this acquisition with the lowest reasonable customer contribution. G.L. c. 25, § 21(b). Additionally, consistent with the requirements of the GCA and of the Department's Order in D.P.U. 08-50-A, the Program Administrators worked diligently and collaboratively to review and analyze the rate and bill impacts associated with the implementation of the Plan in order to ensure that such impacts are equitable. The PAs have sought to balance the value of the long-term benefits expected from proposed energy efficiency efforts with short-term customer bill impacts. Proposed budgets reflect these considerations along with a focus on the equitable distribution of costs and benefits for customers.

Through the D.P.U. 08-50 Bill Impacts Working Group, the Program Administrators, the Department, and interested stakeholders, including the DOER and the Attorney General, have prepared and reviewed common analytic models for billing analysis, and reviewed the output and utility of such detailed models. The collaborative work on bill impacts is an example of the Program Administrators' commitment to developing and sharing best practices, not only among themselves, but also with interested stakeholders (including learning from such stakeholders). The Department convened a technical session on August 16, 2012, at which the Department reviewed the history of bill impacts and D.P.U. 08-50, GCA requirements, the Department's goals with respect to rate continuity, and different aspects of the traditional bill impact models and the D.P.U. 08-50 bill impact models. Ultimately, the Department determined that the information provided in the traditional bill impact models is sufficient for the Department's required findings under the GCA. Please see Appendix B for sample residential, low-income, and small C&I bill impacts using the traditional bill impacts model. Each PA will provide bill impacts for all rate classes in its individual filing to be made at the Department on October 31, 2012.

The Program Administrators emphasize that the actual rate and bill impact that will be realized by a customer will depend on several variables, including the cost of service in a particular Program Administrator's service territory, the customer's actual individual usage, the level and quality of measure installation, and the availability of public or private funds other than those collected through the SBC for application towards energy efficiency expenditures, such as proceeds realized from the FCM or from cap-and-trade programs (*e.g.*, the RGGI).

# F. <u>Statewide Programs</u>

# 1. <u>Strategic Overview of Residential, Low-Income, and C&I Programs and Program</u> <u>Consolidation</u>

Throughout this 2013-2015 Plan, the Program Administrators intend to expand upon strategies to promote greater energy savings and peak demand reductions by building on existing programs and services. The PAs intend to continuously improve the methods by which programs are delivered by focusing on developing the suite of measures and practices in order to

remain relevant over time. The Program Administrators will pursue new technologies and incentive structures to encourage expanded and more comprehensive program participation. Consistent with Council priorities, the depth of existing programs will also continue to expand over the next three years as new initiatives are introduced to increase participation and savings. Programs that address potential energy and demand savings in both existing buildings and new construction, which have a history of producing significant savings, will be ramped up and new initiatives will be developed and introduced.

In the 2013-2015 Plan, the PAs are providing consolidated programs, with several core initiatives available under each program. This consolidation will allow for increased flexibility to address market conditions and maximize savings, reduced customer confusion, and potentially reduce the need for mid-term modifications.

# 2. <u>Consistent Messaging</u>

A critical component of integration and seamless delivery is consistent messaging. The Program Administrators continue to improve and expand the statewide website (marketing portal) and marketing approach to increase customer awareness of program offerings and the Mass Save<sup>®</sup> mark as a representation of the consistency across all Program Administrators.<sup>20</sup> Continued use of the Mass Save mark as the umbrella under which the PAs' energy efficiency programs operate will reinforce that the Program Administrator offerings across the state are seamless and consistent. Per with evaluation findings, the PAs will continue their practice of cobranding by using the Mass Save mark concurrently with the Program Administrators' brands, which represent highly recognizable local entities that are trusted by customers. The Program Administrators will continue their practice of communicating to customers that Mass Save is brought to them through the local utility or municipal aggregator. Individual Program Administrators will continue to implement their own complementary marketing initiatives to reinforce and support the overall statewide marketing strategy, as well as to address unique needs or local conditions and/or sub-markets in their service areas. These individual activities will be undertaken in consultation with all other Program Administrators in order to avoid inadvertent inconsistent messaging.<sup>21</sup>

# 3. <u>Same Delivery Mechanism for Gas and Electric</u>

The Program Administrators will continue to utilize consistent delivery mechanisms for gas and electric programs. While delivery will remain seamless across the state, the Program Administrators plan to continue to examine additional ways to reach new gas and electric customers. New delivery mechanisms for gas and electric will be explored from a statewide prospective (*e.g.*, with C&I customers, the feasibility of introducing a self service portal for smaller customers, personal conduits via web-based chat or telephone assistance, and provision of fee-based on-site assessments for C&I customers). In addition, the Program Administrators plan to expand upon current delivery mechanisms which have proven successful including

<sup>&</sup>lt;sup>20</sup> Mass Save is a registered trademark of the Program Administrators and all rights thereto are reserved.

<sup>&</sup>lt;sup>21</sup> Program Administrators have used the ENERGY STAR®, GasNetworks, and COOL SMART brands on a consistent basis for applicable equipment initiatives in order to help drive participation.

expanding upstream offerings to include other gas and electric equipment within the replacement on failure market. Coordination and consistency among and between electric and gas PAs will continue to be a point of emphasis, including in the process of interacting with customers.

# 4. <u>Review of New Technologies</u>

There is a steady flow of new technologies being developed and offered to increase the efficiency of energy use for residential and C&I customers. Before incorporating new or unfamiliar technologies in their program offerings, the Program Administrators are responsible for performing a thorough review to ensure that such products or devices will provide cost-effective energy savings for their customers. To address the need for these reviews, the Program Administrators have established the Massachusetts Technical Assessment Committee ("MTAC").

The MTAC consists of key technical staff from each Program Administrator as well as a representative of the advisor hired by the PAs to act as a facilitator for this committee. The MTAC reviews technical and incentive issues of statewide interest and is coordinated by a project manager designated by the Program Administrators represented in the committee. MTAC provides documented technical interpretations and technology assessments to the program implementers and is the authority for consistent program interpretation of technical matters for all of the participating Program Administrators. The MTAC has developed a set of protocols for the content of their review and procedures for documenting and disseminating their conclusions and technical interpretations. The MTAC meets as needed to address specific issues and during the annual Program review and planning periods.

Requests for program consideration of a new or unfamiliar technology that come from a vendor or customer are forwarded to the MTAC by the receiving Program Administrator or through the Mass Save website. This group can undertake or direct such tasks as:

- Research and analysis of specific measures that are candidates for inclusion in the programs.
- Determination whether a specific new technology should be approved as a) a prescriptive measure eligible for all appropriate PA programs or b) a measure whose eligibility is limited to custom projects where savings and cost effectiveness are to be determined on a site-specific basis.
- When appropriate and agreed to by the respective Program Administrators, development of common program implementation materials or procedures including: technical specifications, technical study/commissioning protocols, equipment baseline reference sheets, inspection forms, and other technical and administrative support materials, for use by the respective Program Administrators' staff and contractors.
- Development and maintenance of statewide uniform "custom express" software applications which provide an expedited approach to calculating savings and incentives for certain custom technology projects.
- Recommendation of new items or changes to existing items on prescriptive offering lists, adjustments to savings estimations, and additions or modifications to the list of

acceptable measures on an annual basis, or on a cycle and through a procedure to be determined.

• As-needed assignments to collect data and/or to produce recommendations which would allow the Program Administrators to address unanticipated program implementation issues.

# 5. Long-term Goals

The Plan's long-term goal is to provide a consistent set of statewide programs and strategies that can be delivered to customers in a seamless fashion, regardless of whether the customer is served by a combined gas/electric Program Administrator, by different gas and electric Program Administrators, or has facilities or projects in multiple Program Administrator service areas. Program Administrators will continue to explore ways to achieve this goal.

In line with increasing savings goals, the Program Administrators are looking to garner participation throughout market sectors that have had historically low participation rates in Massachusetts programs, while identifying ways to provide customers who are more active in Mass Save programs packaging of services to encourage the pursuit of more comprehensive projects.

Over this Three-Year Plan, the Program Administrators are committed to a continued focus on deeper savings, exploring ways to effectively encourage customers and trade allies to focus on more long-term, comprehensive and advanced energy efficiency solutions. The PAs also recognize that reducing or eliminating barriers to customer and vendor participation is an important driver of successful program operations, and the PAs will work to implement findings from process evaluations to streamline and improve programs. In addition, the Program Administrators will continue to improve delivery mechanisms to encourage statewide participation in energy efficiency programs by all customer segments.

#### 6. <u>Program Descriptions</u>

#### a. Residential Program & Core Initiative Descriptions

Over the course of the next three years the PAs plan to build on the many successes that occurred in the electric and gas residential and low-income sectors during the initial three-year plan. As noted in the following program descriptions, there are many new program enhancements planned for 2013-2015. These enhancements are designed to take residential and low-income programs to the next level in terms of strategic program delivery and maximizing energy savings opportunities for our consumers.

While there are many new components within these descriptions, there are also fundamental program elements that will continue to serve as the core infrastructure for future innovation. The best example of this is the Home Energy Services initiative that provides the gateway for residential consumer participation and exposure to the broad array of complementary program initiatives that drive broader and deeper savings. The PAs plan to enhance and refine this recently redesigned initiative (strongly supported by the Council) through greater initiative integration and inclusion of innovative strategies designed to minimize participation barriers.

As noted throughout this Plan, the PAs are committed to building upon the other successful electric and gas residential and low-income programs through greater integration, introduction and acceleration of new technologies such as LED lighting, strategic focus on multi-family and performance-based community engagement initiatives, combined with an overall goal of delivering robust, cost-effective programs.

## **RESIDENTIAL WHOLE HOUSE PROGRAM**

#### **Description:**

This program focuses on comprehensive gas and electric energy efficiency opportunities associated with mechanical, electrical and thermal systems in existing residential single homes and multi-family facilities. It offers energy assessments and provides technical assistance and incentives in a variety of core initiatives to encourage whole house or whole building upgrades of measures and equipment with a higher efficiency product. The program also includes new construction opportunities in conjunction with retrofit efforts for residential customers in the Commonwealth.

Program services include technical assistance (to identify and quantify opportunities), and financial incentives, typically based on a percentage of project costs (both material and labor) that make upgrades attractive to building owners, home owners, tenants and new construction builders. The Program Administrators also partner with advocates, building scientists, and regulators to ensure that the best practices in building design and equipment specifications introduced and propagated by the program are ultimately built into the evolution of better building requirements.

For the 2013-2015 Plan, the Program Administrators are proposing to include all whole house core initiatives (*i.e.*, HES, Multi-Family Retrofit, and Residential New Construction) within the overall Residential Whole House Program. As the name implies, this program targets residential single family homes and residential multi-family dwellings by addressing the entire home or facility with energy efficiency opportunities. The core initiatives offer incentives, for recommended retrofit measures including lighting, refrigeration, insulation and air sealing, and coordinates with the Residential Products Program to incorporate technologies such as heating and cooling equipment, controls, and programmable thermostats. In addition to the financial incentives, the HES and Multi-Family Retrofit core initiatives allow participants to qualify for interest-free loans for the customer portion of project costs.

### **Behavioral-based Initiatives**

Program Administrators understand that identifying the motivational factors that cause residential customers to actively employ personal energy saving actions and/or participate in energy efficiency programs is integral to meeting the PAs' long and short term goals. Over the course of the last three-year plan, several PAs have introduced various behavior–based initiatives within their respective territories. These initiatives all varied in size and scope and included different implementation mechanisms along with a mix of vendors. They also included various delivery methodologies such as opt in/opt out, rewards based, energy reports, meter data feedback, and in some cases a combination thereof.

For the 2013-2015 three-year plan, there is a consensus among the PAs to research offering a behavioral-based initiative. However, an evaluation study of the existing behavior-based initiatives has been conducted concurrently with these draft filings to-date. Thus, the pending results are expected to influence the specific path and direction of PA initiatives. For some PAs that have already committed to an initiative, separate budget line items appear in the 08-50 tables. It is expected that the PAs who have not filed a specific line item budget to-date will decide whether to insert a separate line item by the October filing.

SECTOR	PROGRAM	CORE INITIATIVE	ADMINISTERED BY		RED BY
		RESIDENTIAL NEW	ELECTRIC &	•	JOINT
RESIDENTIAL	WHOLE HOUSE	CONSTRUCTION	GAS PAs		PA - SPECIFIC
Core Initiative Overview	<ul> <li>construction of energy efficient challenges of rising energy code look to incorporate the lessons I (lighting design and multi-famil)</li> <li>The PAs will continue working provide ongoing training to the ENERGY STAR<sup>®</sup> Homes Progr that ENERGY STAR<sup>®</sup> Homes i</li> <li>New Enhancements         <ul> <li>The PAs plan to incorpore mentioned above by Q1</li> <li>The initiative will transit User Defined Reference</li> <li>As a means to maintain</li> </ul> </li> </ul>	orate the lighting design and multi	e state's energy code narket, the Program nd the associated ini articipation and ener stem ("HERS") infra ve is a proud particip l, as well as national -family new constru for homes exceeding tract new builder par	e. To Admitiativ gy sa astruc pant o , adv	address the ninistrators will wings. eture and of the national ertising efforts Massachusetts ation:

	• Streamline and simplify builder participation path through prescriptive package offerings					
	These additional initiative enhancements, will build on the current initiative structure to help broaden participation and overall market penetration and gain additional energy savings. The prescriptive offerings are detailed in the "Core Initiative Design" section below.					
Core Initiative Design	The PAs continue their strong commitment to a whole-house approach for the residential new construction market. The initiative is committed to achieving both a broader market penetration of energy-efficient homes as well as moving builders toward deeper energy savings where possible. The PAs will strive to both retain existing participating builders and recruit additional homebuilders and contractors. The PAs will train builders on the Environmental Protection Agency's ("EPA") ENERGY STAR <sup>®</sup> Homes Program in support of the 2012 Massachusetts Stretch Energy Code.					
	the initiative will provide incentives for projects exceeding the UDRH:					
	• Prescriptive Option 1 – a bundle of prescriptive measures that address heating, cooling, and hot water equipment, lighting, water use reduction, efficient appliances, and enhanced envelope air tightness and duct tightness.					
	• Prescriptive Option 2 - a bundle of prescriptive measures that include all Option 1 measures as well as enhanced envelope thermal performance					
	• Performance Tier 1 - 15% improvement or better over the UDRH and compliance with sections 3 and 5 of the ENERGY STAR Thermal Enclosure System Rater Checklist					
	• Performance Tier 2 - 30% improvement or better over the UDRH and compliance with sections 3 and 5 of the ENERGY STAR Thermal Enclosure System Rater Checklist					
	• Performance Tier 3 - 45% improvement or better over the UDRH and compliance with sections 3 and 5 of the ENERGY STAR Thermal Enclosure System Rater Checklist					
	Builders are encouraged to improve a building's energy usage through enhanced envelope measures, energy efficient space and water heating, appropriately sized cooling equipment, programmable thermostats, ENERGY STAR <sup>®</sup> qualified appliances, Water Sense plumbing fixtures, efficient lighting and controls, and proper mechanical ventilation. Builders are also encouraged to properly orient homes to take advantage of passive heating and cooling.					

	All homes participating in the initiative are required to install efficient lighting products in appropriate hard wired sockets and pass a final verification inspection. As energy codes become more stringent, the PAs will continue to encourage proper lighting design and the installation of new, cutting edge, lighting products and controls. A single family home is defined as a single family detached house, while a multifamily home is defined as two or more attached units. All residential new construction projects in the Commonwealth are encouraged to participate in the initiative. Mixed-use and large buildings are addressed on a custom basis in cooperation with the commercial initiatives.
	The Multi-Family New Construction ("MFNC") core initiative offers incentives to eligible 4+ story multi- family facilities that are located in participating PA territories. The goal of the MFNC core initiative is to provide a seamless transition from the current multi-family pilot to a fully integrated initiative. This initiative will take the lessons learned from the three year pilot and continue to provide a single point-of- contact for the participants and service for all fuel sources and meter configurations. A suite of offerings will include a comprehensive list of measures, such as wall insulation, heating systems, instant savings domestic hot water measures, appliances, lighting, and controls, to maximize energy savings above Massachusetts energy code.
Marketing Overview	Target Market:         • Homebuilders/Developers         • Contractors         • Architects/Designers         • Trade allies         • HERS raters         • Homebuyers         • Realtors         • Code Officials         • Appraisers/Mortgage bankers
	<b>Strategy:</b> The initiative will use a combination of the following to reach the target markets: Trade shows, builder training (on-site and lecture), lumber yard outreach, strategic partnerships such as

Fechnologies/Incentives	0	The following is a list of packages, recommended technologies, and incentives offered:					
	Package	Requirements	Incentive				
	Performance Path		Single Family	Multi Family			
				2-99 units	100-199 units	200+ units	
	Tier 1	15% improvement or better over the UDRH and compliance with sections 3 and 5 of the ENERGY STAR Thermal Enclosure System Rater Checklist	\$750	\$650	\$500	\$350	
	Tier 2	30% improvement or better over the UDRH and compliance with sections 3 and 5 of the ENERGY STAR Thermal Enclosure System Rater Checklist	\$1,250	\$1,150	\$850	\$550	
	Tier 3	45% improvement or better over the UDRH and compliance with sections 3 and 5 of the ENERGY STAR Thermal Enclosure System Rater Checklist	\$7,000	\$4,000	\$3,000	\$2,000	

	Prescriptive Option 1	heating, cooling, and hot water equipment, lighting, water use reduction, efficient appliances, and enhanced envelope air tightness and duct tightness	\$1,250	\$1,150	\$850	\$550
	Prescriptive Option 2	a bundle of prescriptive measures that include all Option 1 measures as well as enhanced envelope thermal performance	\$7,000	\$4,000	\$3,000	\$2,000
	<ul> <li>Single Family is defined as a detached unit. Two or more attached units are classified as Multi-family Multi-family project must be no more than three stories and residentially permitted to qualify.</li> <li>Multi-family 4 stories and above incentive levels are currently being determined.</li> <li>The PAs are currently modeling the multi-family (four stories or more) new construction initiative offerings and have not yet finalized specific measures or incentive levels.</li> <li>The PAs will work with the MTAC to include new measures or technologies as appropriate.</li> </ul>					fy. iitiative
Delivery Mechanism	The initiative is administered statewide by the PAs. Through a competitive bid process, the PAs chose a statewide implementation vendor to oversee the daily operations. The vendor is responsible for tracking and reporting program activity to each PA. Throughout the planned timeframe, the PAs will continue to work with the market-based network of trained contractors who offer energy efficiency and rating services to homebuilders.					

	The PAs will deliver in-depth trainings to the target market in the fundamentals of building science, energy codes, and the latest emerging technologies to promote the initiative, as well as support workforce development efforts through the Green Jobs Act.		
Three-Year Deployment Strategy/Roadmap	For residential new construction, the efforts to achieve both deeper savings and gain broader market penetration will continue through multiple channels of participation, one of which continues to push homes closer to net zero energy. The initiative is dedicated to promoting energy efficient new construction by supporting the target market. For the three-year deployment, the PAs will focus on the following efforts:		
	<ul> <li>Support target market in achieving deeper levels of energy savings with relevant trainings</li> <li>Expansion of the base of participating builders/homeowners</li> <li>Continued coordination with existing and new market allies</li> <li>Continue to promote consumer awareness through statewide marketing</li> </ul>		
Special Notes			

SECTOR	PROGRAM	<b>CORE INITIATIVE</b>	ADMINISTERED BY		RED BY
		HOME ENERGY	ELECTRIC &	•	JOINT
RESIDENTIAL	WHOLE HOUSE	WHOLE HOUSE SERVICES GAS PAs		PA - SPECIFIC	
Core Initiative Overview	Key Objectives:           To offer single family (1-4 units) residential customers energy efficiency recommendations and incenti that enable those customers to identify and implement cost-effective energy efficiency improvements. Home Energy Services ("HES") Core Initiative utilizes outreach mechanisms, cross-marketing, incenti and financing to make it easy, clear, and compelling for customers to participate in all residential energy efficiency programs. The program exemplifies a program-as-a-system approach where all components work together to support the success of achieving deeper energy savings per customer.           New Enhancements:           The PAs are considering various initiatives for implementation over the next three years. However, as redesigned market model continues into the next three year plan, it is our recommendation that new initiatives are phased in throughout the three-year plan. As Independent Installation Contractors and HP Performance Contractors are still familiarizing themselves with the new program model, we believe it best to allow adequate time for the contractors to become proficient.           Also, to ensure proper roll out, the PAs recommend allowing for adequate planning of timelines for various initiatives to include a test period and review prior to launch.           The PAs are also making strides towards deeper savings. Some examples include the PAs' exploration • Targeted customer segmentation outreach (best opportunities to fit the customer's needs)           Packaging of measures         • Whole house incentives (for multi-unit, single-family homes)           • Targeted hard-to-reach (such as Efficient Neighborhoods+)         • Targeted hard-to-reach (such as Efficient Neighborhoods+)				

<ul> <li>Pre-weatherization incentives</li> <li>Inclusion of renovation and deeper savings measures incentives</li> <li>Early retirement incentives for heating and cooling equipment</li> <li>Targeting of higher tiered appliances for incentive offerings</li> </ul>
• PAs plan to investigate the opportunity to incorporate cost-effective new technologies and measures (e.g. advanced insulation including spray foam insulation). PAs plan to work with the evaluation team to review measures by Q2 2013.
• PAs intend to explore offering recognition events to encourage contractors to maintain high quality work, highlight best practices and recognize various program partners for excelling in their profession. PAs plan to work with Contractor Best Practices Group on ways to highlight quality installers and installations.
• PAs plan to explore enhanced customer follow-up strategies to encourage increased major measure implementation. Strategies may include targeted emails and mailings. This is an ongoing effort.
• PAs intend to investigate online options for customer sign-up/tracking by enhancing web/mobile friendly applications for ease of customer use. For example, PAs would like to explore capturing customer interest in receiving a Home Energy Assessment through the online portal. The HES Core Initiative plan to work with other initiatives to coordinate implementation with the statewide marketing group.
<ul> <li>PAs intend to define the hard to reach/hard to serve market and explore solutions. PAs plan to investigate options to overcome tenant-landlord barriers to program participation, focusing on clear program outreach to maximize savings and benefits from this hard to reach/ hard to serve market. PAs plan to build on lessons learned from past experience. Please refer the Efficient Neighborhoods+.</li> </ul>
• PAs plan to review evaluation results from the 2012 Pre-weatherization barrier initiative, which offered incentives to evaluate conditions and remediate health and safety barriers such as knob and tube wiring, dryer vents, and combustion safety. Based on the analysis, PAs intend to design a standard pre-weatherization barrier offer and may review incentives for other barriers. Please refer to the Action Plan section on Pre-weatherization.

• PAs intend to continue supporting the development of highly qualified Home Performance Contractors ("HPCs") and Independent Insulation Contractors ("IICs") by offering various training subsidies for workforce development needs such as technical skills, business skills, and sales trainings. This is an ongoing effort.
• PAs intend to explore a shared incentive approach in multi-unit (2-4 unit) buildings to maximize the incentive among all units in the building to achieve deeper energy savings. This approach will address a whole-building approach as opposed to a unit-focused approach. The PAs plan to identify a program model by Q3 2013 with implementation by Q2 2014.
• PAs plan to continue engagement with community groups and initiatives to market HES. Refer to the <i>Elements of a Community Model</i> section submitted as part of Metric #2 of the "2011 Community Outreach Report", as well as the Community Engagement description in Section III.H.2 of this Plan. This is an ongoing effort.
• PAs intend to test the efficacy of enhanced incentives to increase penetration into hard to reach markets, such as 2-4 unit dwellings and customers at 60-80% of area mean income in 2013. PAs will seek to incorporate lessons learned from a similar program offered in the early 2000s. PAs intend to use lessons learned from the 2013 trial offer to implement a broad offering in 2014 and beyond.
• PAs plan to review the HPC evaluation results to identify any variations in customer experience and implementation rates to develop strategies for continued improvements. Recommendations may be implemented among Lead Vendor Energy Specialists and Home Performance Contractors. This is an ongoing effort.
• PAs anticipate offering deeper energy savings based upon lessons learned from the major renovations, including additions and deep energy retrofit pilots. Significant research is necessary to develop the trainings needed to build the contractor infrastructure to implement this initiative successfully. Currently, efforts are underway to create a manual for deep energy retrofit components, but key trainings will be needed to ensure a quality end-product. The PAs plan to offer new approaches to these efforts with key trade allies by Q1 2014. PAs intend to explore possible partnerships and incentive offerings with trade allies such as fuel dealers, general contractors, roofers, and siding contractors to increase customer participation by promoting the HES initiative. Based on evaluations, these efforts may take some continued efforts. The PAs plan

	to continue offer information to interested contractors and plan to work with other initiatives to offer materials by Q2 2013. PAs plan to review the results of the 2011 "Packaged Measures Pilot" for lessons learned to develop a cost-effective package or bundle of incentives for customers to implement multiple deeper energy savings measures. Based on evaluations, these efforts may take some continued efforts. The PAs plan to offer information to interested contractors and work with other initiatives to offer a new packaged measure for a limited time promotional timeframe by Q3-2013.
Core Initiative Design	The HES core initiative is committed to a comprehensive whole-house approach and seeks to maximize energy savings. The initiative directs customers using natural gas for space heating to their gas provider and customers using electric, oil or propane for space heating to their electric provider. It is also recognized that exceptions to this guideline may occur ( <i>e.g.</i> , specialized high bill complaints, community outreach programs, etc.). In these cases, and unless there are prior mutual agreements between the gas and electric PAs, the PAs will seek to negotiate in good faith to achieve a resolution that serves the common interests of both PAs, the interests of the consumer, and maximizes savings opportunities on a fuel-neutral basis. The initiative is committed to achieving maximum program success and deeper energy savings. The program aims to make distinctions indiscernible to consumers.
	The service is intended to be customizable, providing personalized information and incentives to a broad group of customers. Customers are guided to the appropriate program services, including targeted energy efficiency information, advanced diagnostics, and efficiency rebates and incentives. Low-income customers are referred to appropriate low-income programs. The PAs currently offer one single comprehensive assessment, called the Home Energy Assessment.
	This assessment is an in-home visit designed to provide general information and education about energy efficiency and identify opportunities and challenges for energy saving installations. With the customer's permission, Compact Fluorescent Lights ("CFLs") are installed for no cost in all appropriate locations, as are low-flow shower heads, faucet aerators and programmable thermostats (as needed and qualified). The instant energy savings realized during the Home Energy Assessment are intended, on average, to exceed the expected average cost to deliver this visit. Additionally, during this visit, customers' specific needs will be evaluated, and opportunities for subsequent direct installation measures may be identified.

Customers will be directed to other energy-efficiency resources as appropriate.

The Home Energy Assessment also includes a variety of diagnostic techniques such as infrared scanning (temperature permitting). Wherever feasible, full installation of targeted cost-effective air sealing is provided at no cost to the customer. In all cases where the customer elects the fully subsidized air sealing offer, or installation of insulation, a blower door test and combustion safety test will be performed pre and post installation to maximize air leakage reduction and maintain combustion safety standards. If specific energy-efficient improvements require professional contractors, or a customer contribution, the Energy Specialist explains the contractor services required to install recommended measures, as well as all available energy efficiency financial incentives.

Another visit, the Special Home Visit, may be scheduled for those customers interested in measure screening such as a refrigerator screening or in "no heat" emergency situations where a pre-screening for an applicable incentive is required. An Energy Specialist will perform a quick assessment of the home for energy efficiency opportunities, install instant savings measures (where appropriate), and screen the refrigerator or heating system for upgrade eligibility. A customer may be scheduled for a Special Home Visit as determined during the initial intake process.

To ensure all work is completed to the PAs' standards, the Quality Assurance Visit allows all work to be inspected. This may be done through a combination of methods, including a phone survey, postcard, e-mail or actual site visit by the lead vendor and/or a third-party PA-approved vendor. Quality inspections are performed to ensure that contractor-installed measures are accurate, professional, and safely installed based on initiative standards, as well as to ensure savings.

The PAs strive to maximize energy savings by promoting and supporting contractor training and education in an effort to establish a broader workforce knowledgeable of proper installation techniques. The goal is to have a sustainable and experienced workforce focused on achieving maximum energy savings and ready and able to meet customer demand.

Marketing Overview	Target Market:
	The HES initiative target market is all non-low-income residential customers living in single family houses or one- to four-unit buildings that are not part of a larger site where an association exists (such as a condo association with multiple 4-unit buildings). The initiative aims to reach the aforementioned customers who are interested in making their homes more energy efficient. HES is a fuel-blind initiative.
	Strategy:
	Outreach and marketing efforts will be expanded and PAs plan to explore building relationships with realtors, home improvement contractors, architects and others involved in renovations of one-to-four family homes. Marketing efforts will be designed to meet the objectives of reaching more customers (going broader into the customer base) and maximizing energy savings opportunities (going deeper into each home to find ways to save energy). The PAs will also continue market segmentation work to strategically target customers with the most opportunity as to increase the rate of audits that result in energy efficiency measure recommendations.
	The PAs plan to work closely with Independent Installation Contractors and Home Performance Contractors as a means to increase participation and consumer savings. Further, the PAs plan to continue to seek new ways to identify, educate and reach landlords and other hard to reach/ hard to serve customers to increase participation. Efforts may include targeted marketing based on identified key demographics to better reach the 2-4 unit property sector.
	The initiative's multi-media outreach campaign will focus on partnerships with local media outlets or affiliates, radio, print advertising, web-based marketing through various social media sites, and through part of the consolidated website, <u>www.masssave.com</u> , which integrates all of the Massachusetts energy efficiency programs and incentives into a single source web-based outlet.
	Current forms of multi-media outreach include:
	• Mass Save <sup>®</sup> website (enhanced via the Statewide Integrated Energy Efficiency Website)

	<ul> <li>Bill inserts</li> <li>Highly visible billboards</li> <li>Radio, print and visual media advertising</li> <li>Registry of Motor Vehicle advertising</li> <li>Cinema advertising</li> <li>New media advertising (advanced online options)</li> <li>Targeted outreach through Community-based Outreach Initiatives ("CBOs"). These initiatives utilize community outreach for promoting this program and the array of incentives available.</li> <li>Individual Program Administrators may conduct additional marketing, such as behavior feedback mechanisms, if applicable and may ramp their marketing up or down as needed to meet participation and budget goals.</li> </ul>				
Technologies/Incentives		ted end uses, recommended technologies,			
	Targeted End Use	Technology	Incentive		
	Immediate savings measures	Lighting, low cost DHW measures, smart strips (where applicable)	100% subsidy		
	Heating and Cooling	Targeted cost effective air sealing	100% subsidy		
	Heating and Cooling	Insulation	75% up to \$2,000		
	Heating	Electric heat thermostats	100% subsidy		
	Heating	Heating System	Varies		
	Water Heating	DHW Heating System	Varies		
	<ul> <li>Additionally:</li> <li>0% financing HEAT Loan offers \$500-\$25,000 with terms from 2 - 7 years for qualified customers</li> <li>LED lighting will be explored for inclusion in the program</li> <li>Alternative insulation types, if cost effective, (<i>e.g.</i>, spray foam, rock wool) will be incorporated into the program offers</li> <li>Pre-weatherization offers</li> <li>Early heating system and heat pump water heater replacement rebates</li> </ul>				

• The PAs will work with the MTAC to include new measures or technologies as appropriate.				
The program is delivered by lead vendors selected through a competitive bidding process. Lead vendors are responsible for managing and training market based participants such as participating IICs and HPCs. Additional lead vendor responsibilities include:				
<ul><li>Consistent statewide training</li><li>Data reporting</li></ul>				
Achieving aggressive savings				
<ul> <li>Customer satisfaction</li> <li>Quality control standards</li> <li>Scheduling requirements</li> </ul>				
Maintain and report health and safety information				
Two groups of participating contractors, Home Performance Contractors ("HPCs"), and Independent Installation Contractors ("IICs") provide services in addition to those services offered by the lead vendor. All participating contractors must meet program eligibility and requirements. HPCs independently recruit customers, provide Home Energy Assessments, and implement weatherization measures. IICs provide installation of weatherization measures for those customers who received a Home Energy Assessment from the lead vendor. IICs also have the opportunity to independently recruit customers and refer them to the lead vendor for the Home Energy Assessment.				
In order to receive incentives or program rebates, customers are required to have a Home Energy Assessment through either the PAs lead vendor or via a participating Home Performance Contractor to identify and prioritize all cost-effective energy efficiency upgrades. Insulation work, whether performed by a Home Performance Contractor or Independent Installation Contractor, will have a quality control inspection performed by the PA-vendor, or third party vendor when the work is complete. This will ensure that high quality is maintained, and installations meet BPI standards or similar standards set by the PAs. After a competitive bidding process, the PAs contracted with a third-party Quality Control ("QC") vendor to perform QC inspections of program implementation vendors, and participating contractors. The QC vendor will provide valuable information and feedback to the HES members on successes and identify areas of possible improvement.				

	The HES members are working together toward a "best practices" approach to provide a more coordinated statewide training to reinforce quality installation techniques in HES. It is expected that training requirements will increase over time in order for contractors to retain their status as a HES participating contractor. Additionally, contractors must maintain a high level of customer satisfaction to continue participating in the initiative.
Three-Year Deployment Strategy/Roadmap	With the numerous enhancements that have been identified for this initiative, HES will continue to prioritize the enhancements that will lead to the most benefits for the largest number of customers. PAs intend to better capture and utilize property data for the purpose of identifying properties with potential installation opportunities to implement targeting marketing efforts. PAs will continue to explore new technologies in conjunction with significantly increasing the implementation of known cost effective measures. PAs intend to continue to develop the proficiency of participating contractors through establishing qualification/training guidelines using the BPI or its equivalent as a benchmark. Please see 'Core Initiative Overview' section for near term and longer term enhancements that will be explored in this three-year plan.
Special Notes	HES underwent significant changes in 2011, and numerous enhancements are proposed to continually address customer needs. The priorities have been made to address the most customers with the biggest savings impacts. The PAs will continue to refine the priorities as evaluations are completed. The key to proposed efforts will be to research, train, and test theories before full-blown implementation to ensure that the PAs are addressing opportunities with the best information available. One key effort, Efficient Neighborhoods+, will address hard to reach/hard to serve customers in economically challenged neighborhoods. For further detail, please refer to section III.F.6.b.i.

SECTOR	PROGRAM	<b>CORE INITIATIVE</b>	ADMINIS	STEI	RED BY			
		MULTI-FAMILY	ELECTRIC &	•	JOINT			
RESIDENTIAL	WHOLE HOUSE	RETROFIT			WHOLE HOLISH	GAS PAs		PA – SPECIFIC
Core Initiative Overview	<ul> <li>containing five or more dwelling are offered for eligible cost-efferent of limited to lighting, hot water equipment and controls). They C&amp;I initiatives.</li> <li>New Enhancements:</li> <li>Strategies under consideration to Plan): <ul> <li>Differentiated services for this initiative view them the condo customers' exists for single unit assessment.</li> <li>Incorporate additional entities the entire multi-family services place in Q2 2013.</li> </ul> </li> </ul>	initiative offers energy assessmen g units that are located in participa octive improvements that increase r measures, shell improvements, h are supplemented by additional in to achieve deeper savings include for condominiums - The PAs disc selves and act similar to the single pectations, the PAs are expanding the warranted by Q1 2013. merging technologies. Ongoing the ncentives to master-metered gas h sector. The PAs plan to coordinal ferings to certain multi-family n	ating PA service terr gas and electric effic eating, cooling and centives and service (please refer to the covered that condom e family homeowner g the HEAT Loan electron roughout program yes heated sites for great te with C&I team at	itorie cienc wate s fro Mul ninium . In igibil ears 2 ter co nd ha	es. Incentives y (including, but r heating m the applicable ti-Family Action m owners within an effort to meet lity and allowing 2013-2015. possistency across ave incentives in			

	receive incentives for deliverable fuel efficiency improvements from their electric PA. Effort will be prioritized during program year 2013.			
	• Target landlord, building management, building operator trade associations, and design professionals, including the expansion of successful case studies. Ongoing throughout program years 2013-2015.			
	• Renew focus on coordinating the multi-family and commercial initiatives to streamline delivery packaged, comprehensive energy efficiency services to the multi-family sector. The PAs w coordinate with C&I team and work to identify potential approaches by Q2 2013.			
	• Develop opportunities for lead generation through other PA programs. Ongoing throughout program years 2013-2015.			
Core Initiative Design	The initiative design is based upon the following guiding principles:			
	• Participants will initiate a request for all services offered by the initiative through one party, without the need to directly contact multiple program administrators or multiple parties within the same program administrator. Throughout the project life cycle, the participant will have access to a single point-of contact that will facilitate all programmatic communication and coordination.			
	• Eligibility for initiative measures and services will be based on cost-effectiveness and will not be restricted by the rate class associated with the meter(s) for the facility.			
	• The initiative is structured to ensure that participants are provided with an integrated "whole facility" assessment that would provide the customer with documented opportunities for improvement regardless of fuel type.			
	• For condominium owners who wish to receive a single assessment rather than involve the condominium association, the initiative is structured so a request for facility management contact information is made. The design and goal is to pursue engagement of the entire facility to receive services, thus having the ability to obtain deeper savings for the facility.			
	The PAs strive to deliver a fully integrated offering to a participant, regardless of fuel type, service territory or rate class, in a manner that will result in a seamless customer experience, thus mitigating the potential for customer confusion and lost opportunities. An integral part of the initiative's design involves the services of a Multi-Family Market Integrator ("MMI") who provides a single point-of-contact at intake			

to help ensure the seamless delivery of the initiative's phases described below.

# Participant Screening:

Delivering energy efficiency services to the multi-family market is challenging because of the many variations in size and construction, as well as ownership and decision making structures that exist. The Program Administrators will ensure that the services offered by the Multi-Family Retrofit Core Initiative are easily scalable to accommodate simple projects to highly complex projects. In addition, there will be a screening process to identify where along this continuum a project lies. The screening information will be obtained when the potential participant is contacted upon enrollment. It is during the initial discussion with the potential participant, that the MMI will gain a better understanding of the end uses available for treatment and the motivations that drove the potential participant to solicit energy efficiency services. Armed with this information, the MMI will explain that, in addition to the measures initially requested, a more complete assessment may be performed to identify other energy savings opportunities. By motivating the participant to accept the whole facility assessment, the project could ultimately result in deeper savings than otherwise would have been realized.

# Enrollment:

Because of the diversity within the multi-family sector and the various market actors that may be involved in lead generation, the Initiative allows for multiple points of entry that will all ultimately provide participants with comprehensive offerings and a seamless experience. Participants may enroll via telephone or their request for services may be initiated by other market actors, such as a PA's Account Executive, referral from another PA initiative, a contractor, a consultant or engineer. Each participant will need to contact only one party to avail themselves of comprehensive services. Once the MMI is made aware of a project (either via telephone or lead from another market actor), he or she reviews the information provided then makes the initial contact with the customer and collects further information, as needed, to complete the enrollment.

# Whole Facility Assessment

Based on the outcome of the screening/enrollment process, the appropriate technical resources will be assigned to conduct a whole facility, fuel-blind assessment. The MMI will attempt, through the screening process, to identify all resources required for the assessment; however, there may be instances where additional expertise is required and further site visits may be necessary. Technical assessments, benchmarking, and engineering studies may be conducted on a custom basis.

	<u>Proposal for Energy Efficiency Services</u> Using the findings from the site specific assessment, the appropriate parties will draft a project proposal including measures, other available services and incentives. Once the comprehensive offer receives PA approval, it will be presented to the participant by the parties required to help the customer fully understand the offering.
	<u>Delivery of Measures and Services</u> The implementation vendor(s) will coordinate the delivery of the measures and services opted by the customer. To the extent possible, all dwelling unit measures will be installed in a single visit to minimize disruption for the tenants; however, multiple visits may be required for the installation of common area measures. The multi-family core initiative will continue to integrate with the commercial initiatives for applicable measures and services for seamless delivery to the customer.
	Quality Assurance Quality assurance will be performed in support of this initiative. After a competitive bidding process, the PAs contracted with a third-party Quality Assurance/Quality Control ("QA/QC") vendor to perform inspections on a select percentage of projects. The QA/QC vendor will provide valuable information and feedback on successes and identify areas of possible improvement. These inspections will be in addition to the final inspections already performed by the implementation vendors of their subcontractors.
	<ul> <li>Additional Core Initiative Design Elements</li> <li>A link to the current EPA Benchmarking tool (Portfolio Manager), or other comparable tool, is included on the website page(s) associated with the Multi-Family Retrofit Core Initiative. This will allow building owners/managers to assess the energy efficiency of their buildings against comparable facilities.</li> </ul>
	The PAs recognize that proper training for building operator and maintenance staff is a key factor in ensuring that expected savings are realized initially and persist over time. PAs plan to fund training events and opportunities as appropriate.
Marketing Overview	Target Market:

	Residential multi-family facilities with five or more dwelling units. The initiative will address unique circumstances associated with mixed use buildings.				
	Strategy:	trategy:			
	<ul> <li>Strategies for marketing to target market and industry actors should focus on, but not be limited to: lower energy and maintenance costs, more durable and comfortable building, enhanced property value, generous financial incentives, tenant retention, and environmental benefits for your community.</li> <li>Continue to develop and promote case studies for print and online media to help educate and market to facility owners.</li> <li>Develop additional marketing strategies to capture and use data on participant in other initiatives to help achieve deeper market penetration.</li> <li>Target landlord, building management, building operator trade associations, and design professionals, including the expansion of successful case studies.</li> <li>PAs will investigate ways to enhance the online user experience.</li> <li>Continue to build on the MMI relationship with larger property manager to enroll complete portfolios of eligible sites.</li> <li>Explore opportunities in industry newsletters to educate market actors such as engineers, realtors, architects and/or property manager.</li> </ul>				
	• Participate, as appropriate, in trade ally shows, such as realtor conferences, multi-family property manager conferences, for example: the Rental Housing Association Conference and Expo.				
Technologies/Incentives	The following is a list of targeted end uses, recommended technologies, and incentives offered for qualified replacements with dollars caps (as applicable):				
	Targeted End Use         Technology         Incentive				
	In Unit Lighting	Compact Fluorescent Light Bulbs	No Cost to Customer		
	In Unit Lighting	ENERGY STAR <sup>®</sup> Rated Light Fixtures	No Cost to Customer		
		(in unit)			
	In Unit Lighting     LED technology     Copayment to be       determined based on cost-				

		effectiveness screeni
Water Conservation	Faucet Aerators and Showerheads	No Cost to Custome
Heating and Cooling	Programmable Thermostats	No Cost to Custome
Weatherization	Air Sealing	No Cost to Custome
DHW Insulation	Pipe Insulation	No Cost to Custome
Electricity Conservation	Smart Strips	No Cost to Custome
In Unit Lighting	Night Lights	No Cost to Custome
Insulation	Attic Insulation	75% Incentive
Insulation	Wall Insulation	75% Incentive
Insulation	Basement/ Crawl Space Insulation	75% Incentive
Insulation	<b>Rim Joist Insulation</b>	75% Incentive
Common Space Lighting	ENERGY STAR <sup>®</sup> Light Fixtures for	\$10 Co-Payment per fix
	Common Areas	
Common Space Lighting	Metal Halide Pulse Start Lighting	\$10 Co-Payment per fix
Common Space Lighting	Daylight Dimming	\$10 Co-Payment per fix
Common Space Lighting	Occupancy Sensors: Remote Mount	\$10 Co-Payment per fix
Common Space Lighting	Occupancy Sensors: Wall Mount	\$10 Co-Payment per fix
Common Space Lighting	HIF and HID: Wall Mount	\$10 Co-Payment per fix
Common Space Lighting	HIF and HID: Ceiling Mount	\$10 Co-Payment per fix
Safety and Lighting	Exit Signs	\$10 Co-Payment per fix
Common Space Lighting	LED technology	Copayment to be
		determined based on co
		effectiveness screenin
Appliances	ENERGY STAR <sup>®</sup> Rated Refrigerator	\$150 For Qualified
		Replacements
	Future Technologies under consideration:	
Domestic Hot Water	Demand Control Circulators	Copayment determined
		custom basis after cos
		effectiveness screening
Controls	WiFi Thermostats	Incentive to be determine
Indoor Air Quality	Improved ventilation systems	Custom incentive, base
		cost-effectiveness

Delivery Mechanism	Additionally, the PAs will work with the MTAC to include new measures or technologies as appropriate. Commercially metered projects are eligible for the same instant savings measures and will be referred to the C&I program measures list for any applicable custom improvements. The multi-family core initiative will extend the residential 0% HEAT Loan to residentially metered condominium owners residing in facilities with five or more dwelling units in the association. The initiative will be administered cooperatively by the gas and electric Program Administrators. Each PA is represented in the Multi-Family Working Group which will continue to be responsible for oversight
	<ul> <li>The MMI role will be a key to the delivery of this fully integrated statewide Multi-Family Retrofit Core Initiative. The MMI creates a seamless customer experience for participants regardless of the fuels, rates and service territories involved in a project. The MMI will be responsible for facilitating the delivery of the initiative's services as well as acting as the conduit through which participant questions and concerns are directed to ensure that participants are not required to directly contact multiple parties during the project lifecycle.</li> </ul>
	Provisions will be made within the delivery process to allow for participants to use their own staff or contractors to install the measures, provided that they have PA approval which will involve providing documentation of their qualifications prior to the installation.
Three-Year Deployment Strategy/Roadmap	The PAs will continue to coordinate efforts through the MMI and other PA initiatives to ensure consistent implementation across the Commonwealth for the next three years. The PAs will accomplish training by working with industry stakeholders, implementation vendors and the MMI. The Multi-Family Working Group will continually review and evaluate new, applicable measures and technologies. Through marketing efforts the PAs plan to broaden participation and incorporate deeper savings opportunities using a comprehensive, whole facility approach.
	The Multi-Family Working Group will continue to coordinate with the Residential and C&I Management

	Committees and the Low Income Best Practices group to ensure consistency and support for an integrated initiative.
Special Notes	

#### **RESIDENTIAL PRODUCTS**

### **Description:**

The Residential Products Program is designed to optimize the efficiency of lighting, heating and cooling equipment used by residential customers served by the Program Administrators. In the 2013-15 Plan, the Program Administrators are proposing to include all the product-focused core initiatives (*i.e.*, Residential Heating, Water Heating, Cooling, and ENERGY STAR<sup>®</sup> Lighting and Consumer Products) within the broader Residential Products Program. In this Program, the Program Administrators partner with retailers, manufacturers, distributors, and trade allies to ensure the highest quality, energy efficient products are introduced and promoted to the residential consumer market. The core initiatives offer incentives, for a variety of cost-effective, ENERGY STAR<sup>®</sup> qualified lighting products, ENERGY STAR<sup>®</sup> qualified appliances, high efficiency heating and water heating equipment, programmable thermostats and controls, all within the Residential Products Core Initiatives.

As a form of best practices, the Residential Products Program Core Initiatives will leverage a single circuit rider for gas and electric products to coordinate with participating retailers and distributors. This allows the PAs to consolidate efforts within the retail space as well as offer a "one-stop-shopping" experience to retail partners that may participate in multiple initiatives.

SECTOR	PROGRAM	CORE INITIATIVE	ADMINIS	STERED BY	
		RESIDENTIAL LIGHTING	ELECTRIC	• JOINT	
RESIDENTIAL	PRODUCTS		PAs	PA – SPECIFIC	
Core Initiative Overview	Key Objectives: To increase consumer awareness of the importance and benefits of purchasing ENERGY STAR <sup>®</sup> qualified lighting products and expand the availability, consumer acceptance, and use of high-quality energy- efficient lighting technologies and controls. The initiative utilizes upstream incentives and an online catalog channel, which dramatically increased sales and lowered costs of product for the customer. Additionally, lighting technology has extended past basic compact fluorescent spirals to more specialty products and light emitting diodes ("LEDs"). Expansion of customer education to promote understanding of the impacts of the Energy Independence and Security Act ("EISA") on product selection and the rapidly expanding market for LED products.				
<ul> <li>New Enhancements:</li> <li>Further expansion and focus on introducing LED bulbs and fixtures into</li> <li>The PAs will continue to explore ways to mitigate declining savis standards, including market lift and other strategies. This is an owork with the EMC to review measures in Q1 2014.</li> <li>The PAs will also explore lighting controls as a possible measure PAs will work with other research and development efforts to compare the part of the</li></ul>				ich as new EISA , but PAs plan to	
Core Initiative Design	pricing keeps PAs up-to-date	ta on overall market conditions, on changes in the residential lig offerings as needed to maintain m	hting market. Tha	t awareness, in turn,	

	of energy-efficient lighting products.					
	The Residential Lighting Core Initiative includes several components designed to educate consumers about the benefits of ENERGY STAR <sup>®</sup> qualified lighting products and to make these products more affordable:					
	• The internet/mail-order sales channel offers education, rebates, and introductions to new products that may not be available at most retailers, and access to a variety of hard-to-find replacement bulbs. Internet sales account for a high percentage of this component's sales. Recognizing the importance of Internet sales, the PAs are working to improve the internet/mail-order website as an educational tool for consumers.					
	• Upstream incentives/negotiated promotions provide instant price relief to the consumer for qualified products. By leveraging prices at that level, it has a magnifying effect to the consumer, as well as assurance that the product will be available at a wider variety of retail outlets.					
	• "Pop-up" retail allows the PAs to offer efficient lighting products to consumers in temporary retail locations, such as mall kiosks, corporate and public events, basically bringing both the technology and education about it to the consumer.					
	• School fundraising offers the opportunity for the PAs to educate students on the benefits of energy efficiency, while allowing the schools to raise funds through the sale of lighting products.					
Marketing Overview	Target Market:					
	All residential electric customers.					
	Strategy:					
	The focus for Residential Lighting initiative over the next three years will be to strategically leverage the market impact of the Energy and Security Act of 2007 to drive increased participation.					
	Two key, strategic approaches will be employed, including:					
	1. Maintain and build market share for bare spiral and specialty ENERGY STAR <sup>®</sup> qualified CFLs,					

	and			
	2. Building demand and purchase of select ENERGY STAR <sup>®</sup> LED replacement bulbs.			
	To continue promotion of CFLs, several tactics will be utilized, including retail promotions, community outreach, and consumer education, all designed to protect and build market share from the introduction of EISA compliant incandescent and halogen products.			
	As LED replacement bulbs and fixtures are increasingly introduced into the market, marketing initiatives will be geared towards encouraging consumer trial of these new technologies with the use of discounted products and special manufacturer/retailer promotions. Key to growing market share for LEDs will be to shift consumer perception of lighting from a commodity product to a more considered purchase and educating customers about the product's benefits, which will be accomplished through educational advertising, in-store displays, social media outreach, and other point-of-sale communications. In addition, consumers will be educated on the benefits of lighting controls through in-store displays, community outreach, and retail point-of-purchase materials to highlight the ease of use and their energy savings potential. A key consideration for this overarching lighting strategy is a classic Consumer Packaged Good ("CPG") "Good, Better, Best" strategy, which can help to unite these diverse product offerings as a robust, energy-efficient lighting portfolio.			
Technologies/Incentives	The following is a list of targe	ted end uses, recommended technologies, an	d incentives offered:	
	Targeted End Use	Technology	Incentive	
	Residential lighting	Standard spiral Compact Fluorescent Bulbs (CFL)	Maximum \$1.40	
		"Specialty" CFL	Maximum \$6.00	
		Compact Fluorescent Fixtures	Maximum \$15.00	
		Light Emitting Diode Bulbs (LED)	Maximum \$20.00	
		LED Fixtures	Maximum \$15.00	
Delivery Mechanism	to participate in the program;	ch contractor will recruit and train retailers, place point-of-purchase materials in partici- otions ("NCP") process; and act as a liais	ipating retail stores; oversee the	

	retailers.		
	A rebate fulfillment contractor will collect data and payment requests from manufacturers, retailers, and consumers; process reimbursement requests from NCP partners and provide documentation to the Program Administrators for program tracking and evaluation purposes.		
	An internet/mail-order sales channel contractor will purchase and stock products offered through the catalog and the Mass Save website; staff a toll-free line for customers; and process catalog and website purchases.		
	PAs may employ temporary retail kiosks at key events and locations.		
Three-Year Deployment Strategy/Roadmap	The Residential Lighting Core Initiative faces some unknowns in the upcoming three-year period. Fir the per-unit savings may see a decrease due to on-going discussions surrounding net to gross ratios a how to evaluate lighting program savings. Second, federal lighting efficiency standards began to phase beginning in 2012. At this time, it is unclear how industry will respond to this federal mandate. T standard may accelerate the adoption of CFLs for many applications, or industry may promote a le efficient technology such as infrared halogen. Finally, the proposed lighting program also assum uncertainty with regards to savings from LEDs based on estimates of future product availability and prior However, this technology is evolving very rapidly and cost competitive screw-in replacement lamps m become readily available within the three-year implementation timeframe.		
	<ul> <li>For the three-year deployment, the PAs will focus on:</li> <li>Expansion of the mix of products available in retail</li> </ul>		
	<ul> <li>Increased focus on specialty products to reach "deeper" savings for each customer with more options for each socket</li> </ul>		
	• Expansion of retailers and other channels for the sale and distribution of efficient lighting, such as online retailers		
	• Continuous offerings over longer horizon periods at retail to assure year-round product availability to consumers		
	• Innovative approaches to community and corporate events (including hard-to-reach communities)		

	• Phasing in of qualified products for new technologies that require new entrants and implementation strategies.
Special Notes	

SECTOR	PROGRAM	<b>CORE INITIATIVE</b>	ADMINISTERED BY		RED BY
			ELECTRIC	•	JOINT
RESIDENTIAL	PRODUCTS CONSUMER PRODUCTS	CONSUMER PRODUCTS	PAs		PA – SPECIFIC
Core Initiative Overview	Key Objectives:       STECHTC         To increase consumer awareness of the importance and benefits of purchasing or recycling ENERGY STAR® qualified appliances and electronic products and expand the availability, consumer acceptance, and use of high-quality energy-efficient technologies. The initiative utilizes upstream incentives and mail-in rebates, which dramatically increases sales and lowers the costs of product for the customer.         New Enhancements:       • The PAs are exploring various methods to streamline incentive delivery methods to the consumer ( <i>e.g.</i> , midstream/upstream) and to address the rapidly changing electronics marketplace. This is an ongoing effort, but PAs plan to review delivery methods by Q1 2014.         • The PAs also plan to work with retailers to explore the potential for streamlining the rebate process via online purchases. PAs plan to conduct a review of online rebate application offered by current rebate processing vendor and on-line applications offered by other PAs from across the country by Q4 2013. If deemed practical from a cost and implementation perspective PAs would plan an expected roll-out by Q3 2014.				
Core Initiative Design	qualified products to increase co purchase ENERGY STAR <sup>®</sup> qua	nitiative educates consumers abour onsumer acceptance of products an alified models when they shop. ENERGY STAR <sup>®</sup> qualified cor	nd to encourage ther	n to	look for and

	providing promotional literature and displays to retailers, working with sales staffs to ensure they understand and can accurately market the benefits of these products, and providing labels to identify models that meet ENERGY STAR <sup>®</sup> standards. As ENERGY STAR <sup>®</sup> qualified products achieve a high share of market sales, the PAs and other interested parties are in a good position to advocate for highe minimum federal and ENERGY STAR <sup>®</sup> standards.		
	The initiative actively participates in national ENERGY STAR <sup>®</sup> awareness campaigns and in efforts to keep ENERGY STAR <sup>®</sup> specifications up to date and relevant. Similarly, the PAs will also work with the Consortium for Energy Efficiency ("CEE") to develop efficiency tiers above ENERGY STAR <sup>®</sup> for many products.		
Marketing Overview	Target Market:		
	All residential electric customers Strategy:		
	In the appliance and electronics category, marketing initiatives will be designed to leverage new product specifications being rolled out in several product categories, the emergence of high efficiency initiatives. Key marketing strategies will aim to build awareness of and demand for new, high efficiency products, and consumer education to help customers take advantage of these new technologies.		
	Consumer education tactics will continue to employ retail point-of-purchase materials and sales promotions, consumer engagement events, social media, email, and other best practice marketing tactics to drive sales of qualified energy-efficient appliances and electronics.		
	Efforts will also continue in monitoring smart metering and the market for energy-efficient "smart" technologies in appliances and consumer electronics to inform future program planning and marketing opportunities. Go-to-market strategies will be explored to introduce new "connected" smart appliances and plug load controlling electronics into the marketplace.		
	Tactics to support these efforts will include consumer education via social media channels, consumer events, and retail promotions and point-of-sale materials to educate and motivate consumers to use these		

	new technologies. It is the Paper prevalent toward the third year	As intention to be prepared for these technar of this plan.	nologies, as they become more	
Technologies/Incentives	The following is a list of current targeted end uses, recommended technologies, and incentives offered:			
	Targeted End Use	Technology	Incentive	
	Consumer products	Room Air Cleaners	\$20.00	
	Consumer products	Advanced Power Strips	\$10.00	
	Consumer products	Televisions	\$20.00	
	Consumer products	Desktop Computers	\$10.00	
	Consumer products	Computer Monitors	\$20.00	
	Consumer products	Pool pumps	\$250.00	
	Consumer products	Refrigerator/Freezer Recycling	\$50.00	
	Consumer products	Refrigerators/Freezers	up to \$75	
	Consumer products	Room Air Conditioners	\$25.00	
Delivery Mechanism	A manufacturer/retailer outreach contractor will recruit and train retailers to participate in the program; place point-of-purchase materials and rebate applications in participating retail stores; oversee the NCP process; and act as a liaison for PAs, manufacturers, and retailers. A rebate fulfillment contractor will collect data and payment requests from manufacturers, retailers, and consumers; process rebate applications and NCPs; and provide documentation to the PAs for program tracking and evaluation purposes.			
Three-Year Deployment Strategy/Roadmap	For consumer products, efforts to broaden categories as well as allow consumers the opportunity to increase the savings in their homes with new technologies provide unique challenges for the PAs. For 2013-2015 planning, increasing standards will continue to decrease kWh savings for some energy efficient products, forcing the PAs to explore avenues of program deployment that are new and possibly untested. The PAs began to expand their upstream efforts in 2010 from just advanced power strips to ENERGY STAR <sup>®</sup> TVs and Room Air Conditioners, in efforts to maximize the effect of lower incentive dollars, with some success. Over the next three years, the PAs will continue to explore expanding the products included			

	<ul> <li>in upstream efforts, in an attempt to duplicate the successes with lighting.</li> <li>As standards become more stringent, the PAs will look into promoting more efficient products to consumers, using such categories as the higher CEE Tiers, and the newer ENERGY STAR<sup>®</sup> "Most Efficient" and "Top Ten" categories.</li> <li>The PAs will also explore tactics to support deeper savings by supporting programs such as ENERGY STAR<sup>®</sup> Most Efficient and Top Ten, through education, promotion, and possibly higher incentive offerings, if appropriate.</li> </ul>
	The PAs would like to explore the Lighting "Market Lift" model for use with products that have similar acceptance histories to CFLs, such as clothes washers.
Special Notes	

SECTOR	<b>PROGRAM</b>	CORE INITIATIVE	ADMINISTERED BY		<u>D BY</u>
	RESIDENTIAL RESIDENTIAL HEA PRODUCTS AND COOLING - H	DESIDENTIAL HEATING	ELECTRIC PAs	•	JOINT
RESIDENTIAL		AND COOLING - HVAC		S	PA - SPECIFIC
Core Initiative Overview	Key Objectives:         The Residential Heating and Cooling core initiative ("CoolSmart") is designed to increase consumer awareness, sales, and market share of ENERGY STAR <sup>®</sup> qualified central air conditioning units, air source heat pumps, and electronically commutated motor ("ECM") furnace fan systems by offering customer rebates and contractor incentives. The initiative also promotes best installation practices and quality installations, as promulgated by the Air Conditioning Contractors of America ("ACCA") and the Environmental Protection Agency's ENERGY STAR <sup>®</sup> Quality Installation ("QIV") Program.         New Enhancements:         The PAs will explore the following proposed enhancements:         • An early replacement package offer, which provides ECM Furnace with Central Air Conditioning. The PAs plan to work with evaluation team to develop the offer for measure implementation by Q 2013.         • Expanding the Heat Pump Water Heater ("HPWH") incentives to include oil and propane fur retrofits. Currently being evaluated and if determined cost-effective will roll out incentive by Q 2013.         • Partnering with HPWH leasing companies to increase participation and savings. The PAs plan t research existing water heating leasing infrastructure and determine leasing offer potential by Q 2013.			hits, air ffering extices and A") and the h. Conditioning. Intation by Q2 propane fuel centive by Q1 e PAs plan to	

• An HPWH early retirement program component; coordinate with the PAs whole home initiatives. PAs plan to use lessons learned from the 2012 gas heating early retirement offer to implement a similar offer by Q2 2013.
• Emerging technologies such as residential climate controls, geothermal heat pumps and drain water heat recovery systems will be reviewed and considered for implementation. Ongoing effort but PAs plan to work with the evaluation team to review all potential measures for consideration by Q1 2014.
• Continue to investigate opportunities for resistance heat to cold climate heat pump conversions. PAs plan to work with the evaluation team to review conversion potential measures by Q2 2014.
• An upstream program model to increase overall participation levels. The PAs plan to coordinate with C&I team and work with manufacturers and distributors to identify potential approaches by Q2 2013.
• Modify existing equipment rebates subject to review of market conditions, equipment qualifying for the new ENERGY STAR <sup>®</sup> Most Efficient or Top Ten rating, combined with incremental costs of high efficiency equipment. Ongoing review throughout program years 2013-2015.
• Review and adjust contractor incentives with emphasis on achieving program savings from improved equipment specification and installation. Ongoing review throughout program years 2013-2015.
• Expanded training programs to greatly increase contractor capabilities related to HVAC system efficiencies and quality installation practices. Ongoing throughout program years 2013-2015.
• Work with Residential Heating and Water Heating Core Initiative to further coordinate implementation, marketing and training activities and to develop and implement joint program offerings whenever feasible and cost-effective. Efforts will be prioritized during program year 2013 but ongoing throughout three-year period.
• Simplify customer and contractor transactions, such as online rebate fulfillment. PAs plan to conduct a review of an online rebate application offered by current rebate processing vendor, as well as online applications offered by other PAs from across the country (e.g., PG&E) by Q4 2013. If deemed practical, PAs plan an expected roll-out by Q3 2014.

	• Continue focus on curriculum of contractor training and look for opportunities for vocational school teacher training. Contractor training is planned as an ongoing effort throughout 2013-2015 but PAs plan to evaluate the potential of trainings for vocational schoolteachers by Q1 2013.
Core Initiative Design	This initiative provides customer rebates for the installation of ENERGY STAR <sup>®</sup> qualified HVAC equipment, as well as a "voluntary" QIV incentive for those customers who work with a residential heating and cooling trained contractor to install and properly test their rebate eligible equipment. Cool Smart trained contractors also earn an incentive for doing the proper testing to check and adjust system air flow and refrigerant charge using third-party verification. Other incentivized measures include duct testing and sealing, and downsizing of replacement equipment.
	PAs use a third-party verification process for its quality installation verification offerings for all residential HVAC installations and tune-ups, including existing systems, retrofit and new installations.
	The Residential Heating and Cooling core initiative will continue to work with the Residential Heating and Water Heating core initiative ("GasNetworks <sup>®</sup> ") on joint offerings; marketing, contractor training and trade ally outreach, including circuit rider, and strive toward creating a seamless integration of the gas and electric energy efficiency programs. The PAs will continue their work with HVAC distributors, and where possible, develop upstream opportunities.
	In addition, the PAs will continue to work with the following industry partners to promote best installation practices, awareness, education, and training for HVAC contractors:
	<ul> <li>ENERGY STAR<sup>®</sup> HVAC Quality Installation Program (EPA)</li> <li>Consortium for Energy Efficiency (CEE)</li> <li>Air Conditioning Contractors of America (ACCA)</li> <li>Northeast Energy Efficiency Partnerships (NEEP)</li> </ul>
	The Residential Heating and Cooling core initiative will also continue to promote the North American Technician Excellence ("NATE") in HVAC contractor and customer educational materials. This strategy is designed to promote the value of NATE certification in the HVAC community and support best installation practices, education, and training for HVAC technicians and contractors

Marketing Overview	Target Market:
	The Residential Heating and Cooling core initiative provides an opportunity for HVAC professionals to achieve a measure of success that might not otherwise be available to them. Effectively marketing the advantages of this initiative will help enable the PAs to achieve their energy saving goals. Consumers will benefit from having lower energy costs than they would otherwise have, during the cooling and heating seasons.
	Marketing activities will continue to align the elements of this initiative with that of the EPA's ENERGY STAR <sup>®</sup> QI standard, and will emphasize outreach to HVAC professionals (contractors and distributors, including gas contractors). The PAs will work in collaboration to build an integrated marketing and branding approach incorporating key elements such as contractor and distributor outreach and training, the CoolSmart portion of the Mass Save website, collateral updates, e-mail blasts, bill inserts, as well as other activities. In 2013-2015 the marketing strategy will utilize effective contractor and customer education messaging to meet the initiative goals and provide essential opportunities for HVAC professionals in coordination with all Residential Whole House Core Initiatives. The marketing activities described above aim to reach several target markets:
	<ul> <li>New systems in existing and new homes (new systems)</li> <li>Replacement systems in existing homes (new equipment/old systems), including the early retirement of existing equipment.</li> <li>Improvements in operational systems in existing homes (new equipment/old systems)</li> </ul>
	<ul> <li>Residential customers in the market to purchase HVAC equipment</li> <li>HVAC contractors and technicians</li> <li>Manufacturers, distributors, and suppliers of HVAC equipment</li> <li>New-home builders and remodeling contractors</li> <li>Big-box stores</li> </ul>

Strategy:
The Residential Heating and Cooling core initiative is designed to promote the purchase and proper installation of ENERGY STAR <sup>®</sup> residential central air conditioning and air source heat pump systems at multiple levels. In addition, it will increasingly emphasize the importance of proper installation and sizing practices as well as the promotion of duct sealing and enhanced air distribution system efficiency. The Residential Heating and Cooling core initiative will collaborate with the Residential Heating and Hot Water core initiative to develop and implement joint marketing activities whenever feasible. The planned marketing effort include:
• A joint circuit rider provides outreach services, education, and support in the field through visits and calls to HVAC distributors, supply houses, and contractors. The circuit rider also participates in training, trade shows and related industry events.
• Development of cooperative ("upstream") promotions with the HVAC industry, in coordination with C&I where feasible.
• Sponsorship of contractor competitions and awards programs for rebates and QIV services, and an annual recognition celebration for contractors in a venue that helps recruit more contractors
Periodic COOL Talk meetings with QIV-listed HVAC contractors and distributors
• Targeted outreach to large HVAC contractors previously inactive in the program.
• Development of consumer testimonials affirming the benefits of program measures.
• Customer certificates when a quality installation is performed
• Print and media advertising targeting consumers, contractors, and distributors (including bill inserts, information on the website, participation at trades shows, articles in trade publications, mailings to distributors, contractor, and non participants). These will be in conjunction with the Residential Heating and Hot Water core initiative, where possible.
• Promote program education and awareness utilizing manufacturer/distributor level marketing and training infrastructure as a platform to educate contractors and wholesalers at a regional level. These will be in conjunction with the Residential Heating and Hot Water core initiative, where possible.

Technologies/Incentives	<ul> <li>supplemental consumer consumer adoption of p</li> <li>PAs will work with the HVAC Committee, and education, and training</li> </ul>	verage all available federal tax credits where a r incentives ( <i>e.g.</i> , equipment manufacturers) a burchases of high efficiency central air conditi ENERGY STAR <sup>®</sup> HVAC Quality Installation I other industry partners to promote best instal for HVAC contractors.	s a means to increase oning and heat pump systems. n Program team, the CEE llation practices, awareness,
	Targeted End Use	Technology	Incentive
	Incentives for Equipment		
	Cooling	Central Air Conditioning SEER>14.5 EER>12	\$150
	Heating and Cooling	Air Source Heat Pump SEER $\geq$ 14.5 EER $\geq$ 12 HSPF $\geq$ 8.2	\$150
	Cooling	Central Air Conditioning SEER>15 EER>12.5	\$300
	Heating and Cooling	Air Source Heat Pump SEER≥15 EER≥12.5	\$300
		HSPF <u>≥</u> 8.5	
	Cooling	Central Air Conditioning SEER≥16 EER≥13	\$500
	Heating and Cooling	Ductless Minisplit Heat Pump: SEER >14.5 EER ≥12 HSPF≥ 8.2	\$150
	Heating and Cooling	Ductless Minisplit Heat Pump: SEER >19 EER ≥12.8 HSPF≥ 10	\$300

Heating and Cooling	Ductless Minisplit Heat Pump: SEER >23 EER $\geq$ 13 HSPF $\geq$ 10.6	\$500
Cooling	Ductless Mini Split Cool only: SEER <u>&gt;</u> 14.5 EER >12	Up to \$100
Incentives for Services		
Cooling	Quality Installation Verification (QIV) - CAC	\$175
Heating	Quality Installation Verification (QIV) – Heat Pump	\$175
Heating and Cooling	ENERGY STAR <sup>®</sup> Quality Installation Program ("QIV").	\$125 (\$75 airflow testing + \$50 CO Monitor installed)
	Promotes best installation practices, as promulgated by the Air Conditioning Contractors of America ("ACCA") and the Environmental Protection Agency	
Heating and Cooling	ENERGY STAR <sup>®</sup> Quality Installation Program ("QIV") with duct modifications.	\$525 (\$75 airflow testing + \$50 CO monitor installed + duct sealing repairs)
	Promotes best installation practices, as promulgated by the Air Conditioning Contractors of America ("ACCA") and the Environmental Protection Agency.	
Heating and Cooling	Customer incentive for QIV	\$150
Heating and Cooling	Duct Sealing in spaces outside the building envelope that have air conditioning and heat in connected ductwork.	\$2.00 per cfm reduction up to \$600 maximum.

			+ <b>27</b> 0 00 1/		
	Cooling	Down Sizing per <sup>1</sup> / <sub>2</sub> ton reduction	\$ 250.00 per <sup>1</sup> / <sub>2</sub> ton		
	Heating and Cooling	Early Replacement of central AC equipment	\$850		
	Heating	ECM Furnace – 95% and 97%	\$100		
	Heating and Cooling	Brushless Fan Motor	\$150 placeholder – pending evaluation		
	Water Heating	Heat Pump Water Heater – 50 gallon; must replace existing electric storage tank water heater	\$750		
	Water Heating	Heat Pump Water Heater – 80 gallon; must replace existing electric storage tank water heater - *subject to change in 2015	\$1,000*		
	Water Heating	Heat Pump Water Heater – 50 gallon; must replace existing oil storage tank water heater	\$750 (proposed)		
	Water Heating	Heat Pump Water Heater – 80 gallon; must replace existing oil water heater	\$750 (proposed)		
	Water Heating	Heat Pump Water Heater – Lease HPWH through a nationally recognized leasing company	Incentive to be determined.		
	Heating and Cooling	Air Source Heat Pump SEER $\geq$ 16 EER $\geq$ 13 HSPF $\geq$ 8.5	\$500 (proposed)		
	Additionally, customers may now utilize the 0% HEAT loan to finance eligible HVAC equipment purchases.				
Delivery Mechanism	The Residential Heating and	d Cooling core initiative will be administered by	the PAs in each service		

	<ul> <li>territory. Delivery is through a common vendor selected through a common RFP. Whenever possible, there is coordination with the Residential Heating and Hot Water core initiative. These initiatives will continue to use a single, joint circuit rider in the field. The Residential Heating and Cooling initiative leverages the Residential New Construction, HES, and Multi-Family Retrofit Core Initiatives:</li> <li>Participating residential new construction builders and their HVAC contractors are referred to the Residential Heating and Cooling for training and QIV. Whenever appropriate, these training will be provided jointly with the Residential Heating and Hot Water core initiative.</li> <li>HES and qualifying Multi-Family Retrofit participants are referred to residential heating and cooling for HVAC measures using residential heating and cooling literature, which is part of the standard HES information package.</li> <li>Quality control/follow-up inspections are performed by independent inspectors on up to 10 percent of installations to verify equipment installation and performance.</li> <li>The initiative continues to use equipment distributors to sell high-efficiency equipment and QIV-related technology, and to provide indoor training labs for HVAC contractors.</li> </ul>
Three-Year Deployment Strategy/Roadmap	<ul> <li>The PAs believe that an adjustment in equipment incentive levels may be required to address market barriers and achieve higher levels of participation and savings goals during 2013-2015. Rebate levels approaching full system incremental cost may be required to address two fundamental market barriers in the state.</li> <li>In Massachusetts, a low dollar savings compared to incremental costs associated with high efficiency air conditioning investments represents a significant program barrier to increasing the market share of high SEER/EER equipment.</li> <li>In Massachusetts, another barrier to improved efficiency is the common practice in which HVAC contractors install "efficient" outdoor condensing equipment but fail to replace the existing indoor equipment with a high efficiency indoor evaporator coil. Additionally, other cases involve use of non matched non-AHRI rated indoor coils, which do not reach the ENERGY STAR<sup>®</sup> standards. At each stage, customers are not well informed of the consequences and also do not benefit directly from the demand savings that are important to the</li> </ul>

	program and the region.
	The PAs plan to:
	• Host strategic discussions to promote the expanded HVAC program which may include a significant number of new and emerging technologies and quality installation practices.
	• Strive to identify and support gas and electric integration opportunities where appropriate as a means to increase consumer participation, gain economies of scale, create consumer-focused transparency across programs, and achieve broader and deeper energy savings.
Special Notes	

SECTOR	PROGRAM	CORE INITIATIVE	ADMINI	STE	RED BY
RESIDENTIAL	RESIDENTIAL PRODUCTS & HOT WATER	RESIDENTIAL HEATING	GAS PAs	•	JOINT
RESIDENTIAL		& HOT WATER			PA - SPECIFIC
Core Initiative Overview	<ul> <li>awareness and penetration of hig warm air furnaces) water heating support to enhance and maintain manufacturers and distributors w trade allies and contractors on the New Enhancements:</li> <li>The PAs anticipate the following</li> <li>Expand trade ally aware year-round contractor in efforts will likely be on incentive promotion by Q</li> <li>PAs will closely monito implement successes b replacement promotion to gas and electric PAs plan</li> </ul>	sidential Heating and Water Heating the efficiency gas heating (forced he g equipment and associated control a Program Administrators' strategic who assist in conducting aggressive the latest technologies, high efficien g initiative enhancements for the the eness and strengthening existing p icentive promotions and new tech going throughout the Three-year Q2 2013. r the results the 2012 seasonal in ased on evaluated results. Ga o furnaces, in conjunction with the n to work jointly with the evaluation retirement incentive by Q2 2013.	ot water boilers, ele ls. The initiative pro- c partnerships with e outreach, educatio cy equipment and i pree year planning p partnerships by imp mology training in plan, the PAs plar itiative - Early Boi as PAs will cons e Residential Coolir	beriod beriod beriod bleme itiativ to d ler R ider ng Co	ally efficient gas s ongoing oment l training of our lation techniques. I of 2013-2015: enting seasonal or ves. While these develop an initial eplacement - and expanding early ore Initiative. The

	• Enhance integration efforts with Residential Heating and Cooling Heating, Ventilation and Air Conditioning ("HVAC") training. This will allow the ability to develop "packaged" incentive offerings to drive consumer participation, allow for deeper energy savings and the adoption of new high efficiency technologies. Ongoing throughout program years 2013-2015.
	• Implement cross promotions with HES core initiative (e.g., messaging on rebate checks). The PAs plan to research messaging/insert potential with vendor and if feasible roll-out by Q2 2013.
	• PAs will also consider adopting new measures and strategies (e.g., WiFi thermostat technologies). Ongoing effort and working with evaluation team throughout program years 2013-2015.
	• Explore the feasibility of targeted upstream promotions on new heating, hot water or controls equipment. Ongoing effort throughout program years 2013-2015 to explore new technologies in collaboration with evaluation team. Regarding the feasibility of an upstream heating promotion, the PAs plan to coordinate with electric HVAC and C&I teams to identify potential approaches by Q2 2013.
	• Provide further opportunities on joint-trainings for trade allies on gas and electric HVAC and high efficiency equipment, including brushless fan retrofits. Ongoing review throughout program years 2013-2015.
	• Simplify customer and contractor transactions, such as online rebate fulfillment. PAs plan to conduct a review of an online rebate application offered by current rebate processing vendor, as well as online applications offered by other PAs from across the country (e.g., PG&E) by Q4 2013. If deemed practical, PAs plan an expected roll-out by Q3 2014.
Core Initiative Design	Description:
	The GasNetworks <sup>®</sup> high efficiency heating and water heating core initiative is designed to offer customer rebates to offset the higher cost of purchasing qualifying gas heating, hot water equipment and controls in the new construction and replacement market. In collaboration with the CoolSmart electric efficiency core initiative, GasNetworks also offers a dual electric/natural gas rebate incentive for high-efficiency furnaces equipped with Electronically Commutated Motor ("ECM") or equivalent advanced furnace fan systems. The high efficiency water heating core initiative offers customer incentives for energy efficient indirect, on-demand, and stand-alone water heating equipment

	In addition to heating and water heating equipment, customer incentives are also offered for select heating s controls, such as programmable thermostats, boiler reset controls and heat recovery ventilator units. In 2012, the initiative introduced an early replacement boiler promotion, integrated with the HES core initiative providing an incentive to replace old, inefficient, but still operating, heating equipment with new high efficiency equipment. Gas PAs consistently monitor this initiative and evaluate free-ridership in order to drive customers to go deeper and achieve the highest level of efficiency available.
Marketing Overview	Target Market:         Residential Target Market includes all 1-4 family residential non-low income and residentially metered condominiums         New construction         Existing homes         Residential Market Actors include :         Plumbing and HVAC contractors and technicians         Suppliers of high efficiency heating and water heating equipment and related parts/accessories         Manufacturers and distributors of high efficiency heating and water heating equipment         New home builders and remodeling contractors         Residential home owners with natural gas heating and water heating equipment         Multi-Family property owners (residentially metered)         Home designers and architects         Massachusetts Building Inspectors, <i>i.e.</i> , Southeastern Massachusetts Building Officials Association ("SEMBOA")
	<ul> <li>Plumbing, Heating and Cooling Contractors of MA ("PHCC of MA")</li> <li>International Association of Plumbing and Mechanical Officials ("IAPMO")</li> <li>Engineers</li> </ul>

	Strategy:			
Technologies/	<ul> <li>limited to: upstream outreach, do other training events. The initia marketing approach to gas equip implement this approach in 2013 collaboration with the other PA targeted techniques involving we trade allies and recipients signed launch in 2007.</li> <li>In addition to direct rebate offer incentives to contractors to further PAs will also market and leveragincentives as a means to increase equipment.</li> </ul>	through a variety of marketing and educational can lirect mail, bill inserts, sponsorships and trade ally tive has been particularly successful utilizing a dir oment suppliers and installation contractors and th 3-2015. The PAs will continue to enhance their or working groups. PAs will also enhance awarenes ebsite and email. For example, PAs have approxi- d up to receive the GasNetworks e-newsletter on a s to customers, PAs will evaluate and offer strateg her encourage the installation of high efficiency he ge all available federal tax credits where applicable e consumer adoption of high efficiency heating an of targeted end uses, recommended technologies, a	y circuit-rider visits and rect vendor outreach e PAs will continue to utreach to customers in s through successful mately fifteen hundred quarterly basis since its gic seasonal or year-round eating equipment. te and other consumer id water heating	
Incentives	within the Residential Heating and Water Heating core initiative:			
	Targeted End Use	Technology	Incentive	
	Heating	>= 95% Furnace w/Electronically Commutated Motor (ECM) or equivalent	\$200 (+\$100 Electric)	
	Heating	>= 97% Furnace w/ECM or equivalent	\$350 (+\$100 Electric)	
	Heating	>= 90% Forced Hot Water Boiler	\$1000	
	Heating	>= 96% Forced Hot Water Boiler	\$1500	
	Heating	Heat Recovery Ventilator	\$500	
	Heating/Water Heating	Integrated water heater/condensing boiler	\$1200	
	Heating/Water Heating Water Heating	Integrated water heater/condensing boiler           Indirect Water Heater	\$1200 \$400	

	Water Heating	On-demand Water Heaters (.94)	\$800			
	Water Heating	On-demand Water Heaters (.82)	\$500			
	Water Heating	Stand Alone Storage Water Heaters (.67)**	\$100			
	Controls	After Market Boiler Reset Controls	\$225			
	Controls	Programmable Thermostats	\$25			
	Controls	Smart Thermostats	TBD			
	contractors or special promotion re stocking, sales and installation of h In addition to the incentives listed	2014 only PAs will continue to explore cost-effective offerings, such as seasonal incentives to special promotion resources to trade allies and other market actors that assist with the s and installation of high efficiency heating and water heating equipment. the incentives listed above, gas customers who have participated in the HES core initiative and install select high efficiency heating equipment may be eligible for 0% financing throug				
Delivery Mechanism	The initiative is administered by each gas PA and strategically coordinated regionally through the GasNetworks collaborative. The PAs utilize three vendors secured through a competitive bid process to assist in implementation to its customers:					
	and Consumer Products con rebate claims to customers.	- Integrated with Residential Heating & Cooling Equipment, Residential Lighting Products core initiatives, this vendor is secured to review, process, and deliver valid customers. This vendor is also responsible for tracking and reporting program and electric PAs as well as providing verification of a percentage of installed qualified				
	is secured to provide field v					
	• Outreach/Training – Integrated in part with Residential Heating & Cooling Equipment core initiative, this third-party vendor is responsible for direct communication and education of all key					

	trade allies, in particular manufacturers, distributors, supply houses, heating and water heating contractors and vocational school faculty members.				
	In 2012, the PAs collaborated with the HES core initiative to deliver a seasonal Early Boiler Replacement (enhanced) rebate initiative to qualifying participants in order to encourage the proactive replacement of aging and inefficient steam and forced hot water boilers. This "whole house" approach will allow for "packaged" incentive opportunities for qualifying participants and allow for broader and deeper energy savings.				
Three-Year Deployment Strategy/Roadmap	The PAs will review the results from the Early Boiler Replacement rebate offer for inclusion into the 2013-2015 Plan. The PAs will work to enhance integration and cross-promotion efforts with the Residential Heating & Cooling Equipment and the HES Core Initiatives. In addition, PAs will review emerging technologies for cost-effectiveness and will continue to explore an upstream program model.				
Special Notes					

SECTOR	STATEWIDE MARKETING	ADMINISTERED BY					
ALL	SUMMARY OVERVIEW	ELECTRIC & GAS PAs					
Key Objectives	The overarching goal of Statewide Marketing is educating customers about the PA-sponsored programs available under the umbrella of the Mass Save mark. Please also see Section III.H.1 for additional information regarding PA marketing activities. The PAs' priority is creating powerful, engaging, and motivating strategies that will increase Massachusetts' consumer and business awareness of the benefits of energy efficiency and will also increase their subsequent actions to reduce usage, primarily through the PAs available energy efficiency programs.						
	Massachusetts customers by the PAs under the Mass Sav	fforts will build on the awareness of the energy efficiency programs that are offered to husetts customers by the PAs under the Mass Save <sup>®</sup> umbrella and establish the PAs as the zed, reliable sources for all things about energy efficiency in the Commonwealth.					
Strategies	The strategies will take into account the unique motivational differences between residential and the various subsets of non-residential customers. While these actions may include commonly recognized multi-channel campaigns for residential customers, it is expected that the campaign strategy will identify the most effective touch points for residential and non-residential customer targets, sectors and motivations in order to move consumers from awareness to action. In addition, the different tactics used for these sectors will be measurable so that feedback will inform changes to deployment of the marketing and communication campaigns.						
	The core goals of any campaign put forth by the PAs will attempt to: reach the maximum level of residential and business customers possible; provide messages that are not overly technical and that clear describe the benefits of energy efficiency; utilize diverse media ( <i>e.g.</i> , internet, bill inserts, television, rabillboards, public transit) to disseminate consistent and clear messages; ensure that the various strategies work together to ultimately achieve deeper and broader savings.						
	In order to realize their public education, community out	reach, and marketing potential, the PAs have					

identified the following goals to guide strategy and campaign planning:
• Prioritize public education.
• Broaden awareness of available resources and actions to all potential audiences, including residential and business customers.
• Identify and understanding the barriers to action, and developing potential motivators to bridge the gap between awareness and action.
• Communicate with the general public and with targeted audiences in the most effective ways possible to reach those audiences.
• Provide an good mechanism for customers to respond to marketing and outreach strategies ( <i>e.g.</i> , website)
• Maximize the number of individuals, organizations, and businesses that take action to reduce their energy consumption.
• Encourage behavioral change to conserve energy, save money, and reduce greenhouse gas emissions.
In creating energy efficiency messages, both high level and targeted, the ultimate goal is to have customers understand the many benefits of energy efficiency and then take action. Further, to engage customers who have already implemented energy efficiency measures, the message will include and highlight the additional benefits and importance of going "deeper" by implementing additional energy efficiency measures, such as case studies. In addition to the overall message, the PAs will also develop messaging at the program level in order to engage varied customers and other important market actors (contractors, equipment suppliers, opinion leaders) with differing motivations. The strategies and messages developed for statewide energy efficiency education, outreach and marketing will augment the efforts thus far across the Commonwealth and will attempt complement and leverage program-specific marketing and individual PA efforts wherever possible.
Further, the PAs will apply evaluation results and findings from the Statewide EM&V framework to better understand the unique drivers, demographics, economic parameters, and behavioral differences among residential customers and among various key subsectors of non-residential customers, then design and

Т

	deliver messaging accordingly.
	The ultimate goal of these educational, outreach, and marketing efforts is to develop a broad system of communication with Massachusetts citizens and businesses and deliver comprehensive energy efficiency programs. Through an array of effective messages and valuable information resources, the PAs will engage with a large portion of the population to assist in delivering value to residential and business customers and achieving the aggressive energy efficiency goals set forth in this Plan.
Special Notes	Please also see Section III.H.1 for additional information regarding PA marketing activities.

### b. Residential General Initiatives

## i. Efficient Neighborhoods+

### **Overview**

Building on the successful Community Engagement efforts and Low-Income programs, the Efficient Neighborhoods+ initiative will target lower to moderate-income energy consumers in designated communities and neighborhoods. As an extension of the Mass Save<sup>®</sup> HES initiative, this initiative is intended to provide significant energy saving benefits to customers who live in urban neighborhoods with older housing stock and are often financially constrained from making energy efficiency investments. In addition to the benefits provided by the HES initiative, Efficient Neighborhoods+ will include an enhanced incentive structure designed to make energy efficient improvements more affordable for consumers living in these sometimes harder to reach neighborhoods. It is also expected that these targeted neighborhoods will include low-income qualified/eligible consumers thus the Program Administrators plan to work with LEAN on the initiative design and implementation phases to ensure a fully integrated cross-sector approach. Further, given the predisposition of pre-weatherization barriers in this housing stock, it is important to consider introducing limited pre-weatherization incentive offers into the overall initiative design.

### Key Strategies

# 1. Eligibility

While the specifics of eligibility have yet to be determined, the premise is to target neighborhood/community "areas" that meet certain demographic criteria versus individual consumers, thus these areas would be designated as "Target Communities". The following is the minimum guidelines proposed for eligibility:

- All customers in the target areas will be offered the incentives thus eliminating the arduous individual income verification screening process. However, similar to current HES protocols, sufficient verification will be performed in order to identify low-incomeeligible households. Customers will be educated on low-income eligibility requirements and, if eligible, and will be referred to the appropriate low-income agency to receive comprehensive eligible energy efficiency services without co-payment.
- Only 1–4 unit existing buildings are eligible for the enhanced incentives.
- 5 + units will be referred to the Mass Save Multi-Family Retrofit core initiative, and lowincome-eligible multi-family building owners will be referred to the Low-Income Multi-Family Retrofit initiative or to the appropriate low-income agency to receive comprehensive eligible energy efficiency services without co-payment, where applicable.

#### 2. Target Areas

Determining specific target areas based on pre-determined demographic and housing stock criteria is a key component as well as a key challenge of this effort. Prospective areas of focus

may include but are not limited to Green Communities that have also been designated as Gateway Communities or Environmental Justice communities with a focus on best addressing low- to moderate- income consumers. Although the best methodology for employing eligibility identification has yet to be determined, one potential for consideration is using the 2010 census to identify those census tracts that met the following criteria:

- 1. Lower to moderate income customers based on the state's median income
- 2. Greater than 70% penetration of 1-4 unit existing buildings (those eligible for HES)
- 3. Target census tracts may then be 'fitted' to Zip+4 groups based on some or all of the Zip +4 being in the tract. The Zip+4 residences might then, subject to personal data privacy protection laws, be able to link to PA customer data to develop lists of eligible customers
- 4. These customers/addresses may then be fed into mapping software to generate a map of the target neighborhoods.

Only people in the designated areas will be eligible for the Efficient Neighborhoods+ initiative.

### 3. Marketing-Outreach Strategies

As previously mentioned, the overall goal of this effort is to identify and target selective neighborhood areas where consumers meet a certain demographic criteria. Once the areas have been identified, the PAs will deploy a variety of marketing outreach efforts that includes using traditional marketing methods and market segmentation activities in combination with coordinated outreach activities. Examples of this include:

- **Community Engagement** (refer to Section III.H.2) this marketing outreach initiative provides a great opportunity to engage local community leaders as well as community-based advocate organizations committed to aiding in the delivery of energy efficiency services. As such, Efficient Neighborhoods+ serves to be a logical extension of our future Community Engagement plan where a "pay for performance" approach for local organizations is expected to deliver results.
- Low-Income Coordination with the low-income programs and the community agencies that deliver them is another key component. It is very important that we maximize opportunities for weatherization and energy efficiency upgrades for existing low-income customers as well as those who may be low-income but have not been identified as such and are not receiving services under existing low-income utility rates or public programs.

Procedures for handling low-income customers will be coordinated with the Community Action Program ("CAP") agencies. Low-income discount rate customers will be screened out of initial targeted efforts, such as direct mail, to avoid large numbers of customers being directed to an initiative that may not be the optimum vehicle for meeting their needs. A joint strategy will be developed with local agencies to insure that customers get the appropriate level of service.

• **Cross-Promotion Outreach** - As a direct sub-component of the HES core initiative, the PAs plan to utilize existing marketing tools and opportunities to create awareness and educate consumers about this initiative. However, due to the community-based nature of

this initiative, it also affords the PAs the opportunity to cross promote electric and gas initiatives as a means to drive deeper savings and participation diversity.

### **Projected Milestones**

- 1. PAs intend to define target neighborhoods and finalize initiative design (including incentive structure) by the end of Q1 2013.
- 2. PAs plan to test this initiative in May-August, 2013. This timeline will serve the secondary goal of maintaining a steady work flow for IICs and HPCs.
- 3. Monthly reporting of the uptake will be submitted by the Lead Vendors to the PAs.
- 4. PAs will assess results and report to EEAC in Q1 2014.
  - c. Low-Income Program Descriptions

### **Overview**

During 2013-2015, the Program Administrators look forward to expanding upon the success of their historic partnership with LEAN, whose pioneering efforts in providing energy efficiency services to the low-income sector have positively influenced both best practices and program development across sectors and have served as a national model among low-income professionals.

SECTOR	PROGRAM	CORE INITIATIVE	ADMINISTERED BY		RED BY	
		LOW-INCOME NEW	ELECTRIC	•	JOINT	
LOW-INCOME	WHOLE HOUSE	CONSTRUCTION	PAs		PA - SPECIFIC	
Core Initiative Overview						

	These additional initiative enhancements, will build on the current initiative structure to help broaden participation and overall market penetration and gain additional energy savings. The prescriptive offerings are detailed in the "Core Initiative Design" section below.						
Core Initiative Design	The PAs continue their strong commitment to a whole-house approach for low-income new construction. The initiative is committed to achieving both a broader market penetration of energy-efficient homes as well as moving builders toward deeper energy savings where possible. The PAs will strive to both retain existing participating builders and recruit additional homebuilders and contractors. The PAs will train builders on EPA ENERGY STAR <sup>®</sup> Version 3 in support of the 2012 Massachusetts Stretch Energy Code.						
	The initiative will provide incentives for projects exceeding the UDRH:						
	• Prescriptive Option 1 – a bundle of prescriptive measures that address heating, cooling, and hot water equipment, lighting, water use reduction, efficient appliances, and enhanced envelope air tightness and duct tightness.						
	• Prescriptive Option 2 - a bundle of prescriptive measures that include all Option 1 measures as well as enhanced envelope thermal performance						
	• Performance Tier 1 - 15% improvement or better over the UDRH and compliance with sections 3 and 5 of the ENERGY STAR Thermal Enclosure System Rater Checklist						
	• Performance Tier 2 - 30% improvement or better over the UDRH and compliance with sections 3 and 5 of the ENERGY STAR Thermal Enclosure System Rater Checklist						
	• Performance Tier 3 - 45% improvement or better over the UDRH and compliance with sections 3 and 5 of the ENERGY STAR Thermal Enclosure System Rater Checklist						
	Builders are encouraged to improve a building's energy usage through enhanced envelope measures, energy efficient space and water heating, appropriately sized cooling equipment, programmable thermostats, ENERGY STAR <sup>®</sup> qualified appliances, Water Sense <sup>®</sup> plumbing fixtures, efficient lighting and controls, and proper ventilation. Builders are also encouraged to properly orient homes to take advantage of passive heating and cooling.						
	All homes participating in the initiative are required to install efficient lighting products in appropriate hard wired sockets and pass a final verification inspection. As energy codes become more stringent, the						

	PAs will continue to encourage proper lighting design and the installation of new, cutting edge, lighting products and controls. A single family home is defined as a single family detached house, while a multi-family home is defined as two or more attached units. All low-income new construction projects in the Commonwealth are encouraged to participate in the initiative. Mixed-use and large buildings are addressed on a custom basis in cooperation with the commercial initiatives. The Multi-Family New Construction ("MFNC") core initiative offers incentives to eligible 4+ story multi-family facilities that are located in participating PA territories. The goal of the MFNC core initiative is to provide a seamless transition from the current multi-family pilot to a fully integrated initiative. This initiative will take the lessons learned from the three year pilot and continue to provide a single point-of-contact for the participants and service for all fuel sources and meter configurations. A suite of offerings will include a comprehensive list of measures to maximize energy savings above Massachusetts energy code.					
Marketing Overview	Target Market:         • Homebuilders/Developers         • Contractors         • Architects/Designers         • Trade allies         • HERS raters         • Homebuyers         • Realtors         • Code Officials         • Appraisers/Mortgage bankers					
	<b>Strategy:</b> The initiative will use a combination of the following to reach the target markets: Trade shows, builder training (on-site and lecture), lumber yard outreach, strategic partnerships such as Home Builders Associations ("HBA"), geo-specific targeting based on construction activity.					
Technologies/Incentives	The following is a list of packages, recommended technologies, and incentives offered:PackageRequirementsIncentive					

Performance Path		Single Family	Multi Family		
			2-99 units	100-199 units	200+ units
Tier 1	15% improvement or better over the UDRH and compliance with sections 3 and 5 of the ENERGY STAR Thermal Enclosure System Rater Checklist	\$750	\$650	\$500	\$350
Tier 2	30% improvement or better over the UDRH and compliance with sections 3 and 5 of the ENERGY STAR Thermal Enclosure System Rater Checklist	\$1,250	\$1,150	\$850	\$550
Tier 3	45% improvement or better over the UDRH and compliance with sections 3 and 5 of the ENERGY STAR Thermal Enclosure System Rater Checklist	\$7,000	\$4,000	\$3,000	\$2,000
Prescriptive Path					
Prescriptive Option 1	heating, cooling, and hot water equipment, lighting, water use reduction, efficient appliances, and	\$1,250	\$1,150	\$850	\$550

	Prescriptive Option 2	<ul> <li>enhanced envelope air tightness and duct tightness</li> <li>a bundle of prescriptive measures that include all Option 1 measures as well as enhanced envelope thermal performance</li> </ul>	\$7,000	\$4,000	\$3,000	\$2,000
	Multi-family proje The PAs are curre offerings and have	ENERGY STAR® qualified refrigerator efined as a detached unit. T ect must be three stories or b ntly modeling the multi-fam e not yet finalized specific m	elow and res ily (four stor easures or in	identially permit ies and above) n centive levels.	tted to qualify.	initiative
Delivery Mechanism	The PAs will work with the MTAC to include new measures or technologies as appropriate. The initiative is administered statewide by the PAs (both gas and electric).Through a competitive bid process, the PAs chose a statewide implementation vendor to oversee the day-to-day operations. The vendor is responsible for tracking and reporting program activity to each PA. Throughout the planned timeframe, the PAs will continue to work with the market-based network of trained raters who offer energy-efficiency and rating services to homebuilders. The PAs will deliver in-depth trainings to the target market in the fundamentals of building science, energy codes, and the latest emerging technologies to promote the initiative, as well as support workforce					

	development efforts through the Green Jobs Act.						
Three-Year Deployment Strategy/Roadmap	For low-income new construction, the efforts to achieve both deeper savings and gain broader market penetration will continue through multiple channels of participation, each of which continues to push homes closer to net zero energy. The initiative is dedicated to promoting energy efficient new construction by supporting the target market.						
	For the three-year deployment, the PAs will focus on the following:						
	<ul> <li>Streamline and simplify initiative offerings to reduce complexity and increase participation</li> <li>Support target market in achieving deeper levels of energy savings with relevant trainings</li> </ul>						
	• Expansion of the base of participating low-income builders/homeowners						
	Continued coordination with existing and new market allies						
	Continue to promote consumer awareness through statewide marketing						
Special Notes							

SECTOR	PROGRAM	CORE INITIATIVE	ADMINISTERED BY		RED BY		
		LOW-INCOME	ELECTRIC &	•	JOINT		
LOW-INCOME	WHOLE HOUSE	SINGLE FAMILY	GAS PAs		PA - SPECIFIC		
Core Initiative Overview	Key Objectives:						
	The Low-Income	e Single Family Core Initiative im	plements cost-effect	ive,	energy		
	efficiency produce	cts and services directly for reside	ntial customers livin	ıg in	1 to 4		
	unit dwellings in	which at least 50 percent of the o	ccupants are at or be	elow	60		
	percent of the state median income level. The initiative leverages all applicable						
	revenue streams and piggybacks on the current Department of Housing and						
	Community Dev	elopment ("DHCD") Weatherizat	ion Assistance Progr	ram			
	("WAP"), consistent with a comprehensive, whole house approach generally with						
	no co-payment re	equired from participating custom	ers.				
	New Enhancements:						
	• The PAs will continue to work with the Best Practices Working Group to identify new cost- effective energy efficiency services, measures and technologies that are appropriate to offer t income-eligible customers. LED lighting is one of the primary new measures that has been an continue to be examined as the technology evolves and pricing declines. The Heat Pump Wa Heater (50 gallon and 80 gallon tank) is also a new measure for the initiative as it was deeme cost-effective for use when replacing an electric water heater of equivalent size. While this measure provides excellent savings potential, installations are required to meet manufacturer						

	recommended temperature and space specifications as well as condensation removal criteria. Ongoing throughout program years 2013-2015. PAs will work with the Low-Income Energy Affordability Network ("LEAN"), state organizations such as the DHCD, lead vendor, and Community Action Program ("CAP") agencies to increase qualified contractor participation in the initiative through training and workforce development. The PAs also plan
	<ul> <li>contractor participation in the initiative through infining and workforce development. The Frist also plant to continue to support contractor and auditor training as needed. Ongoing throughout program years 2013-2015.</li> <li>PAs will work with LEAN in the design of the Efficient Neighborhoods + initiative and its implementation phases. It is expected that the targeted neighborhoods in this initiative will include low-income qualified/eligible consumers; thus the Program Administrators plan to work with LEAN to ensure a fully integrated cross-sector approach. Efforts will be prioritized during program year 2013 but ongoing throughout 3-year filing.</li> </ul>
Core Initiative Design	The PAs will work in collaboration with the Best Practices Working Group, including LEAN, DHCD, lead vendor (where applicable), and CAP agencies to coordinate statewide on all aspects of the Low-Income Single Family Core Initiative, including but not limited to planning, delivery, implementation, education, marketing, training, cost-effectiveness, evaluation, and quality assurance.
	Once customers are deemed eligible, they will receive an in-home energy assessment from their local CAP agency. The assessment evaluates the building shell, efficiency and appliance conditions (for electric PAs only), as well as home health and safety. The CAP agency will then arrange for all applicable measures and services to be installed by a qualified contractor. Savings will be deepened by installing additional efficiency measures; to the extent the overall initiative remains cost-effective.
	The initiative piggybacks on the current DHCD WAP. All applicable revenue streams available are leveraged to enhance services consistent with a whole-house approach. PA funding will primarily be used to address more items on the cost-effective priority list, including approved weatherization related repairs. Federal money will primarily be used to address health and safety issues, as well as repairs, to allow for cost-effective energy efficient measures to be installed.
	As mandated by DHCD for all projects that receive Department of Energy ("DOE") funding, the CAP agencies perform 100 percent post-installation quality assurance inspection of projects to ensure that all

	work is performed to the program guidelines. The CAP agencies also perform a minimum of 50 percent in-process inspection of projects. Because the PA initiative piggybacks on the DHCD program, many jobs are multi-funded therefore, quality control is completed for both DOE and PA funded projects at the same time. DHCD performs another level of visual inspection for 20 percent of all DOE-funded projects. During these inspections, DHCD reviews both DOE and PA funded work. Additionally, the PAs have an independent third-party vendor perform quality assurance inspections for an additional level of quality control. PAs require a specified percentage of all jobs exclusively funded by the PAs to be inspected. Energy efficiency education and information is provided to all participating customers. The primary form of energy education is verbal communication between the auditor and the client along with leave-behind materials. The Low-Income Single Family Core Initiative plans to review the opportunity of developing common education materials with the Best Practices Working Group.		
Marketing Overview	Target Market:		
	Residential customers living in 1 to 4 unit dwellings who are at 60 percent of the state median income level or who are qualified to receive fuel assistance and/or utility (or municipal aggregator) discount rates. For 2 to 4 unit dwellings, 50 percent of the occupants must qualify as low-income in order to be served by the Low-Income Single Family Core Initiative.		
	Any changes to eligibility criteria will be addressed collectively between the PAs, LEAN, DHCD, lead vendor (where applicable) and CAP agencies.		
	Strategy:		
	Marketing outreach designed to reach more income-eligible customers and maximize energy savings opportunities will continue to expand through the 2013 – 2015 Low-Income Single Family Core Initiative (where applicable). PAs, in collaboration with lead vendor (where applicable) and CAP agencies, will continue to engage in targeted, localized outreach efforts to notify customers of the availability and value of energy efficiency services. Marketing consists of contacting qualified income-eligible customers subscribing to the discount rate who have not received prior energy efficiency services. Telemarketing, direct mail, bill inserts, and literature distributed through social services agencies, government offices, and other networks are also used to market the initiative. In addition, PAs are participating in statewide		

	<ul> <li>marketing efforts to encourage all customers to participate in energy efficiency initiatives. Those efforts will assist in driving income-eligible customers to take advantage of not only energy efficiency programs but also discount rates, fuel assistance and other social programs. Awareness of the initiative is also gained through participation in local community events such as job fairs, senior centers, and employee presentations, which may include case studies.</li> <li>Outreach and marketing efforts as well as PA collaboration will be expanded as needed. Approaches may include building relationships with unemployment centers, medical service providers, and other venues that could reach potential income-eligible customers. PAs will continue to examine other potential service providers and venues such as community-based outreach that could reach income-eligible customers.</li> </ul>		
Technologies/Incentives			
	be limiting) offered where qua Targeted End Use	alified: Technology	Incentive
	Building Shell	Insulation (Attic, Wall, Pipe, & Duct)	
	Building Shell	Air Sealing / Duct Sealing	
	Heating	Heating System Repair & Replacement	
	Domestic Water Heating	DHW Measures (Low Flow Showerhead, Faucet Aerator, & Pipe Wrap)	
	Domestic Water Heating	50 and 80 gallon Heat Pump Water Heater (Electric)	
	Comprehensive, Whole House Approach	Weatherization Repairs (electrical repairs, roofs, etc.)	No cost to customer with established caps (where
	Comprehensive, Whole House Approach	Health and Safety	applicable)
	Lighting and Appliances	LEDs	
	Lighting and Appliances	CFLs	
	Lighting and Appliances	Lighting Fixtures	]
	Lighting and Appliances	Torchieres	
	Lighting and Appliances	Refrigerator Replacement	
	Lighting and Appliances	2 <sup>nd</sup> Refrigerator Removal	
	Lighting and Appliances	Freezer Replacement	

	Lighting and Appliances	"Smart" power strips	
	HVAC/Mechanical Systems	Window Air Conditioner Replacement	
	In coordination with LEAN, the as appropriate.	e PAs will work with the MTAC to include ne	ew measures or technologies
Delivery Mechanism	PAs, when appropriate, use a lead vendor to administer the initiative. The PAs work closely with their lead vendor and/or respective CAP agencies on all aspects of the initiative design and implementation. The lead vendor/CAP agencies are responsible for providing coordination of energy efficiency services to the customer. The lead vendor/CAP agencies work with installation contractors to ensure that the proper initiative guidelines are enforced. These agencies are also responsible for ensuring that the customer meets the eligibility requirements for initiative participation and providing the lead vendor and/or PA with the required documentation of all work performed. Quality assurance is completed by the CAP agencies, DHCD, as well as by a PA funded independent third party vendor.		
Three-Year Deployment Strategy/Roadmap	The PAs will coordinate efforts through the existing low-income weatherization and fuel assistance program via LEAN to ensure consistent implementation throughout the state and retain the advantages of the existing infrastructure of central coordination while avoiding the creation of a new or central entity. Training and workforce development will be accomplished by the PAs working with LEAN, DHCD, lead vendors and CAP agencies to increase the number of qualified contractors, energy auditors, and administrative staff. The PAs in conjunction with LEAN, the lead vendors and the CAP agencies will continually review and evaluate new measures and technologies. All applicable revenue streams available will be leveraged to enhance services. Through marketing and outreach efforts, the PAs will attempt to broaden initiative participation. PAs will attempt to deepen efficiency penetration consistent with a comprehensive, whole house approach.		
Special Notes			

SECTOR	<b>PROGRAM</b>	CORE INITIATIVE	ADMINIS	STERED BY
LOW-INCOME	WHOLE HOUSE	LOW-INCOME MULTI-FAMILY	ELECTRIC & GAS PAs	• JOINT
				PA - SPECIFIC
Core Initiative Overview	<ul> <li>provides cost-effective, resident and owners of multi-family buil the dwellings of residential, incoattached units), in which at least income level. The Program Ada with established caps based on p</li> <li>New Enhancements: <ul> <li>In 2012, the funding of t Family Core Initiative w the Low-Income Multi-F flexibility in servicing th one initiative surpasses t the disproportionate elect 2013-2015.</li> <li>The PAs will continue to effective energy efficien income-eligible custome</li> </ul> </li> </ul>	Retrofit Core Initiative leverages ial energy efficiency improvemendings. Energy efficiency products ome eligible customers living in m t 50 percent of the occupants are a ministrators will provide up to 100 projected savings. The Low-Income Multi-Family Con- tranily and Single Family Core Ini- te greatest potential number of inc the other. Additionally, the PAs are extric and gas Multi-Family budgets to work with the Best Practices Wo cy services, measures and technol- pers. Common area lighting controls nergy in common-area application	that benefit income and services are impoulti-family facilities at or below 60 percerent of the cost- percent of the cost-percent of the cost- percent of the cost-percent of the cost-percent of the cost- percent of the cost-percent of the c	w-Income Single mbine funding for 15 to offer more mers if demand for ore ways to address out program years

the area is unoccupied. All PAs will include best practices within the 2013-2015 Low-Income Multi-Family Core Initiative. LED lighting is a new measure that has been and will continue to be examined as the technology evolves and pricing declines. The Heat Pump Water Heater (50 gallon and 80 gallon tank) is another new measure for the initiative as it was deemed cost-effective for use when replacing an electric water heater of equivalent size. While this measure provides excellent savings potential, installations are required to meet manufacturer recommended temperature and space specifications as well as condensation removal criteria. Ongoing throughout the program years 2013-2015.

- As a new initiative in 2010, the Low-Income Multi-Family Core Initiative focused on multi-family properties that were non-institutional dwellings owned or operated by non-profit entities or public housing authorities. In 2012, based upon available funding, some PAs also served "for profit" properties under the same guidelines in which at least 50 percent of the occupants were at or below 60 percent of the state median income level. With better data and more experience in this sector, the Low-Income Multi-Family Core Initiative for 2013 2015 will broaden participation and plans to serve "for profit" multi-family properties in addition to "non-profit" multi-family properties based upon an individual PA's budget constraints with prioritization for the "non-profit" properties by Q1 2013.
- PAs will work with the Low-Income Energy Affordability Network ("LEAN"), the Low-Income Multi-Family Advisory Committee, state organizations such as the Department of Housing and Community Development ("DHCD"), and Community Action Program ("CAP") agencies to increase qualified contractor participation in the initiative through training and workforce development. The PAs also plan to continue to support contractor and auditor training as needed. Ongoing throughout program years 2013-2015.
- Currently, the Low-Income Multi-Family Core Initiative serves properties that are heated by gas and electricity; however, facilities heated by deliverable fuels are excluded from participating in all of the available energy efficiency measures that are offered within the initiative, specifically weatherization improvements and heating system repairs and replacements. The 2013-2015 Multi-Family Core Initiative plans to explore the potential of offering all available measures and incentives to any eligible multi-family facility regardless of fuel type. Efforts will be prioritized

	during program year 2013.
Core Initiative Design	The Low-Income Multi-Family Core Initiative services properties that have five or more units in which at least 50 percent of the occupants are at or below 60 percent of the state median income level. Eligibility for the initiative measures and services will be based on the established cost-effectiveness test, which includes agreed upon non-energy benefits, and will not be restricted, to the greatest extent possible, by rate class associated with the meter(s) for the facility. Eligible projects involve efficiency upgrades for buildings with currently high energy consumption and require that applicants participate in benchmarking their building's energy usage post-improvements. The Low-Income Multi-Family building inventory has been an innovative component of this initiative to both help identify potential participants and help determine usage patterns in this sector.
	The PAs will work in collaboration with the Best Practices Working Group including LEAN, the Multi- Family Advisory Committee, DHCD, lead vendors, and CAP agencies to collaborate and coordinate statewide on all aspects of the Low-Income Multi-Family Core Initiative, including but not limited to planning, delivery, implementation, education, marketing, training, cost-effectiveness, evaluation, and quality assurance. When topics to be discussed apply to both market-rate customers and low-income customers, PAs will further coordinate between initiatives as needed.
	The initiative will be structured to ensure that participants are provided with a "whole building"; fully integrated offering that targets both gas and electric end users. Once a property is deemed eligible, it will receive an energy assessment through a lead vendor or local CAP agency. The assessment evaluates the building shell, efficiency and appliance conditions (for electric PAs only), as well as home health and safety. The CAP agency will then arrange for all applicable measures and services to be installed by a qualified contractor. Savings will be deepened by installing additional efficiency measures; to the extent the overall project remains cost-effective.
	The initiative piggybacks on the current DHCD low-income energy efficiency programs and all other eligible funding sources ( <i>i.e.</i> , federal and state) to enhance services consistent with a whole-building approach. PAs will use a lead vendor or local CAP agency to administer the initiative. Sub-contracting will be appropriate to the complexity of the work required and will be based on a similar audit tool as in

	the Multi-Family Retrofit Core Initiative. Low-income customer inquiries will be referred to the lead vendor/CAP agency, the Multi-Family Advisory Committee, or PA by the Multi-Family Market Integra ("MMI"), as defined in the Multi-Family Retrofit Core Initiative. Low-income customers may also app directly to the initiative via their PA and/or local CAP agency. An essential element of this initiative is that interested customers also have the option, at their discretion; of electing to participate in the Multi- Family Retrofit Core Initiative. This approach helps ensure that there are multiple paths to participation energy efficiency initiatives in this unique market sector that has also been served over many years by skilled contractors and engineering firms. These firms will continue to be eligible to provide services in this sector, both through the Multi-Family Retrofit Core Initiative (and its terms and conditions) and, where qualified, as providers for the Low-Income Multi-Family Core Initiative under the terms and conditions of this initiative.	
	<u>Customer Education</u> Energy efficiency education and information are included in all PAs' energy efficiency initiatives. The primary forms of energy education are benchmarking building inventories and verbal communication between the auditor and the participants. The Low-Income Multi-Family Core Initiative plans to develop/improve education materials and material distribution which will include education for landlords, property managers, building occupants, and property management personnel as well as development of case studies.	
Marketing Overview	Target Market:         Residential customers on the discount rate and/or customers living in multi-family facilities with five or more dwelling units in which at least 50 percent of the occupants are at or below 60 percent of the state median income level in addition to the landlords and property managers of these buildings.         Any changes to eligibility criteria will be addressed collectively between the PAs, LEAN, lead agencies and CAP agencies.	
	Strategy: Demand for the Low-Income Multi-Family Core Initiative will be managed jointly by the PAs and the Multi-Family Advisory Committee.	

Technologies/Incentives	The PAs will engage in outreach efforts to notify customers of the availability and value of energy efficiency services to stimulate interest in the initiative and operate within budgets. Marketing will consist of contacting landlords or property managers of income-eligible tenants. Direct mail, bill inserts, case studies and literature distributed through social service agencies, housing funders, government offices, community outreach, and other networks are also used to market the initiative. PAs will use their relationship with PHAs, CDCs, community based outreach and other income-eligible property managers to market the benefits of the initiative. In addition, PAs are participating in statewide marketing efforts to encourage all customers to participate in energy efficiency initiatives. Those efforts will assist in driving income-eligible customers to take advantage of not only energy efficiency programs but also discount rates, fuel assistance, and other social programs when appropriate.			
	be limited) offered: Targeted End Use	Technology	Incentive	
	Building Shell	Insulation (Attic, Wall, Pipe, & Duct)	PAs will pay up to 100	
	Building Shell	Air Sealing	percent of the project cost	
	Heating	Heating System Repair & Replacement	with established dollar caps	
	General Waste Heat	Programmable Thermostat	where applicable. Larger	
	Domestic Water Heating	DHW Measures (Low Flow Showerhead,	capital investment projects	
		Faucet Aerator, Pipe Wrap, & Tank	will be screened for cost-	
		Wrap)	effectiveness (with the Multi-Family Advisory	
	Domestic Water Heating	Water Heating Equipment	Group.	
	Domestic Water Heating	Heat Pump Water Heater (Electric) LEDs	Group.	
	Lighting and Appliances Lighting and Appliances	CFLs	-	
	Lighting and Appliances	Lighting Fixtures	-	
	Lighting and Appliances	Common Area (Interior & Exterior)	-	
		Lighting Upgrades & Controls		
	Lighting and Appliances	Torchieres		

	Lighting and Appliances	Refrigerator Replacement		
	Lighting and Appliances	Freezer Replacement		
	Lighting and Appliances	ENERGY STAR <sup>®</sup> Clothes Washer		
	Lighting and Appliances	Power Smart Strips		
	HVAC/Mechanical Systems	Window Air Conditioner Replacement		
	HVAC/Mechanical Systems	Energy Management System (EMS)		
	HVAC/Mechanical Systems	Motors and drives		
	HVAC/Mechanical Systems	Chillers		
	HVAC/Mechanical Systems	Air Compressors		
	HVAC/Mechanical Systems	Ventilation system repair, adjustment, replacement		
	HVAC/Mechanical Systems	Heat Recovery Ventilation/Energy		
		Recovery Ventilation		
	HVAC/Mechanical Systems	Redistribution systems		
	HVAC/Mechanical Systems	Temperature Building Controls		
	Comprehensive, Whole	Weatherization Repairs (electrical repairs,		
	House Approach	roofs, etc.)		
	Comprehensive, Whole	Health and Safety		
	House Approach			
	The PAs will work with the MTAC to include new measures or technologies, as appropriate, and in coordination with LEAN's other efforts.			
Delivery Mechanism	The initiative will be administered cooperatively by the gas and the electric PAs in conjunction with interested stakeholders. <u>Enrollment</u> Participants for this initiative may enroll through a local CAP agency, statewide website, the multi-family statewide toll free number, PA(s), the Low-Income Multi-Family website or other venue (use of the low-			
	income multi-family website is required in most cases).			

Participant Screening Currently, the Multi-Family Advisory Committee comprised of LEAN, Community Development Corporations ("CDCs"), other non-profit owners of low-income non-institutional multi-family housing, and Public Housing Authorities ("PHAs") are tasked with prioritizing low-income multi-family projects for each PA. The Advisory Committee integrates flexibility into their planning to handle unique needs of PAs and their customers or potential participants. The Multi-Family Advisory Committee may include representatives of other sectors.
Due to the nature of this market segment, most leads will be generated through the Multi-Family Advisory Committee; however, leads coming in via other venues will be screened by the MMI and forwarded to the Multi-Family Advisory Committee for eligibility confirmation.
Upon confirmation of a project, the lead vendor or CAP agency is responsible for coordinating the appropriate parties to address the project needs based on protocols agreed to by the specific PA(s) and in consultation with the specific PA(s) to move the project forward.
Whole Building Assessment Based on the outcome of the screening process, the appropriate technical resources will be assigned to conduct a whole building, (fuel blind) assessment. The lead vendor or local CAP agency will attempt, through the screening process, to identify all resources required for the assessment; however, there may be instances where additional expertise is required and therefore more than one site visit is necessary. Technical assessments and engineering studies will be conducted as needed. At the time of the assessment, education will be provided to participants and instant saving measures will be installed, as appropriate and authorized by the customer.
Integrated Proposal for Energy Efficiency Services Using the findings from the site-specific assessment, the appropriate parties will draft a project proposal that will include gas and electric cost-effective measure opportunities and other available services where applicable. Where appropriate, the project proposal will be forwarded to the appropriate PA(s) for approval. Once the comprehensive offer has received PA approval (if necessary), it will be presented to the participant by the parties required to help the customer fully understand the offering.
Delivery of Measures and Services

	<ul> <li>The lead vendor or CAP agency will coordinate the delivery of the measures and services. The installation contractors will strive to have all dwelling unit measures installed in a single visit to minimize disruption for the tenants; however, multiple visits may be required for the installation of common area measures. All installations are coordinated with the owners, property managers and the tenants.</li> <li><u>Quality Assurance/Quality Control</u></li> <li>Quality assurance will be performed in support of this initiative. Quality assurance is completed by the CAP agencies, as well as by a PA funded independent third party vendor.</li> <li>The delivery mechanism serves to minimize lost opportunities and encourage deeper savings in the following ways:</li> <li>The increased incentive amounts may allow for achieving energy savings that would not be possible if this population had to provide a significant co-payment.</li> <li>Having the PHAs and CDCs and other owners of non-institutional low-income multi-family housing involved in the process helps facilitate access to the tenant spaces, which has been traditionally cited as a potential barrier in the multi-family market.</li> </ul>
Three-Year Deployment Strategy/Roadmap	The PAs will coordinate efforts via LEAN to ensure consistent implementation throughout the state and retain the advantages of the existing infrastructure of central coordination while avoiding the creation of a new or central entity. Participants may inquire for enrollment through a CAP agency, statewide website, low-income multi-family website, multi-family statewide toll free number, PAs or other venue. Many leads will be generated through the Multi-Family Advisory Committee; however, leads coming in via other venues will be screened by the MMI and/or the PAs and forwarded to the lead vendor/CAP agency for eligibility confirmation. Once eligibility has been confirmed, the Multi-Family Advisory Committee prioritizes the low-income multi-family projects for each PA. Training and workforce development will be accomplished by the PAs working with LEAN, DHCD, and CAP agencies to increase the number of qualified contractors, energy auditors, and administrative staff. The PAs in conjunction with LEAN and the CAP agencies will continually review and evaluate new measures and technologies. All applicable revenue streams available will be leveraged to enhance services. Through marketing and outreach efforts, the PAs will attempt to broaden participation. PAs will attempt to deepen efficiency penetration consistent with a comprehensive, whole building approach.

Special Notes	
---------------	--

d. C&I Program Descriptions

### **Overview of C&I Efforts**

#### **Lessons Learned**

Over the past three-year program delivery period, the Program Administrators achieved success by both expanding and accelerating existing program "through put", and by targeting new initiatives and strategies to identifiable market pockets where a local market assessment or the experiences of other programs indicated that unrealized efficiency potential could be captured. The PAs actively sought out examples of program or initiative success from other jurisdictions and incorporated promising models into local program design and delivery. For example, the PAs moved some lighting incentives upstream to capture a demonstrable share of the new construction/equipment replacement opportunities not being captured by the established program.

The PAs were also quick to exploit new opportunities as they appeared, and pioneered program delivery models that are now being emulated elsewhere. An example is in the dynamic and rapidly-changing lighting market, where the PAs must balance marketplace enthusiasm for LEDs with the need to ensure product reliability and appropriate incentives as a percentage of product price. For example, the convergence of a reliable and appropriate product and a suddenly very competitive market price allowed the PAs to rapidly deploy a targeted initiative to a niche market - LED replacements into sockets in the hospitality industry.

In addition, the Massachusetts PAs pioneered some delivery concepts, such as creating multi-year agreements with the largest customers, which are now being examined for application in other parts of the country. At a higher level, the PA model for managing the multi-entity delivery of a dual-fuel statewide program has drawn inquiries from other emerging statewide efforts around the country.

ARRA funding created a time-specific stimulus and unique opportunities to forge creative partnerships with municipalities and there are expected to be some continuing effects of this program that can be applied to "second generation" partnership efforts. The collaborative working relationship established with state and federal agencies (e.g., Mass Energy Leaders, DOER, DCAM, DEP, Green Communities Division, EPA) during the ARRA stimulus period has created lasting improvements in mission alignments and process efficiencies benefiting multiple stakeholders. These efforts will continue to be enhanced and leveraged going forward.

Financing was also a focus of PA efforts over the past several years as lack of financing was identified as a potential barrier to increased participation. As a result, a financing offering was developed in collaboration with the Massachusetts Bankers Association ("MBA"). The financing design was well-researched, drawing on the lessons learned from the myriad of financing approaches put forth in Massachusetts and in other states over the last twenty years. The Massachusetts offering provides a very streamlined process. Additional concepts of "off-

balance sheet" financing have been discussed; however, these concepts can prove challenging under GAAP (Generally Accepted Accounting Principles).<sup>22</sup>

Moving forward, the PAs will increase efforts to highlight the favorable investment attributes of efficiency and promote the MBA offering, as well as Performance Contracting and other financing vehicles, for the minority of customers for whom lack of capital is an obstacle to engagement. In addition, the PAs will develop tools to provide customers with additional financial perspectives to evaluate efficiency investments which can be used by account managers as well as third parties.

One of the benefits of having multiple Program Administrators is the ability to test different models and to share best practices. Two recent examples include NSTAR's Municipal Program to test a direct-install model tailored to the specific needs of municipal customers and National Grid's test of a comprehensiveness initiative that increases their multiple measure bonus from 10% to 25% for a limited time during the summer of 2012 – this enhanced incentive is intended to both to encourage greater comprehensiveness and to smooth out participation during the year. Each company shares the progress of these efforts with the C&I Management Committee, and will formally report results in the fourth quarter of 2012. Depending on the success of this effort, the other PAs may adopt similar approaches in 2013.

The PAs have also largely succeeded in moving from separate, siloed electric and gas delivery to an integrated gas/electric delivery model. Cross training has been conducted for both internal and external personnel. Post audits have been conducted to confirm Direct Install vendor compliance and customer satisfaction. Multiple-PA, multi-year duel fuel MOUs have been signed, and a number of co-funded technical assistance ("TA") studies and projects have been implemented. As the effects of this integration become recognized, the marketplace has responded – with vendors hiring new technical staff and partnering and merging in order to acquire integrated delivery capabilities. The PAs continue to focus on expanding the pool of technical assistance vendors and program expediters ("PEXs") who have the ability to pursue comprehensive electric and gas opportunities for the participating customer. Integration is an ongoing and dynamic process, and the C&I Management Committee, as well as MTAC and the various specialized working groups and subcommittees, all include representatives from both electric and gas PAs and they all continue to focus on opportunities to further streamline efforts for customers, enhance comprehensiveness, and to move forward with enhancements in the integration effort.

### **Structural Changes**

PAs will be consolidating the former freestanding Direct Install program as an initiative under the Retrofit program. The purpose of this change is to provide improved clarity for customers. Post-consolidation, non-residential customers will have two clear umbrella options to participate: a Retrofit Program or a New Construction Program. This clarification also helps stakeholders distinguish the different characteristics (*e.g.*, incentive basis, decision makers,

<sup>&</sup>lt;sup>22</sup> National Grid and WMECO will continue to offer on-bill repayment to small businesses and other nonresidential electric customers as a tool for addressing this barrier to participation. A portion of National Grid's budget includes funding for this purpose.

barriers, market actors, and project timeframes) of these two large programs and direct go-tomarket strategies for each.

## **Moving Forward**

In order to both sustain current program activity levels, and ramp up to new levels of savings, the PAs will continue to expand current efforts while focusing on several new initiatives that are described in detail below. The intent is not to add new "programs", which best practice research concludes only lends to customer confusion, but rather to increase customer participation within the existing framework by identifying, understanding and developing strategies to overcome barriers to participation. The PA strategy is to promote broader and easier adoption of appropriate efficiency services and solutions, not specific programs.

SECTOR	PROGRAM		AD	MINISTERED BY	
COMMERCIAL &	RETROFIT	ELECTRIC & GAS		JOINT	
INDUSTRIAL	KE1KUF11	PAs		PA - SPECIFIC	
Program Overview	Key Objectives:	ves:			
	This program increasingly will focus on comprehensive gas and electric energy efficiency opportunities associated with mechanical, electrical, and thermal systems in existing commercial, industrial, governmental and institutional buildings. The Retrofit program provides technical assistance and incentives to encourage the retrofitting of equipment that continues to function, but is outdated and inefficient, and can be replaced with a premium efficient product. The program includes both prescriptive and custom measures. The program provides technical assistance (to identify and quantify opportunities) and financial incentives based on a percentage of project costs (both material and labor) to make equipment removal and replacement attractive to building and business owners in terms of conventional business payback requirements. Given the current low cost of gas, this will likely require an increase in incentives currently offered for gas energy efficiency measures.				
	recognize the value of creating demand savings that can be bid into the FCM, providing enhanced funding for efforts.				
	New Enhancements:				
	<b><u>Program Definition</u></b> - Move the Small Business Retrofit Program (Direct Install ("DI") into the overall C&I Retrofit Program, as a sub-program/initiative targeted toward smaller C&I customers with combined				

peak demand	of 300kW	or less
-------------	----------	---------

**Financing/Energy Efficiency Investment:** Provide additional financial tools for use starting in Q1 2013 for improved customer evaluation of financial benefits and continually assess additional opportunities to address competition for internal customer resources for energy efficiency investments in 2013 – 2015.

<u>Municipalities</u>: Review and adopt, as appropriate, a focused turn-key Municipal Track model in which contracted vendors will be dedicated to serve Municipal customers.

**Expanded Service Offerings**: Improve customer experience and broadening service offerings by exploring new streamlined and lower cost delivery pathways for both small and medium sized customers, as well as for larger customers who choose a more limited engagement in energy efficiency. The new delivery pathways may potentially include:

- A web based portal to provide one-stop-shopping for customer efficiency opportunities;
- Self-assessment through an internet portal that provides an interactive response to customer submitted data;
- Personal assistance via web-based (chat) or telephone support services that would screen potential customers/facilities for services that best address their specific needs; and
- Fee-Based on-site assessment to evaluate energy efficiency opportunities when savings potential appears limited and/or customer commitment to implementation is uncertain.

<u>Community Based Implementation Campaigns</u>: Expand on pilot "Main Street" models to overcome challenges to cost-effective service to some of the smallest customers by targeting geographical areas with high densities of small customers for highly focused, time-limited delivery of program services in order to achieve economies of scale in implementation cost.

**LED Street Lighting**: Continuation or launching of major retrofit initiatives for municipally-owned streetlights by several PAs, and evaluation by others. New PA working group to focus on addressing and overcoming the regulatory and technical issues surrounding the implementation of efficiency options for utility-owned street lighting.

	<ul> <li><u>Market Segmentation</u>: Continued analysis and adoption of industry-segmented marketing approaches, delivery systems, value propositions and offerings to better meet the needs and interests of those segments. Initial examples include Healthcare and Commercial Real Estate which have been described above.</li> <li><u>Five Largest Gas and Electric Customers Accelerated Rebate Pilot</u>: The PAs are committed to implementing a voluntary accelerated rebate pilot program for their five largest gas and electric customers, in accordance with Sections 5 and 54 of An Act Relative to Competitively Priced Electricity in the Commonwealth, St. 2012, c.209, approved August 3, 2012.</li> </ul>
Program Design	Key strategies of the Retrofit Program as planned for 2013-2015 include:
	Technical Assistance Services:
	Solid, professional, unbiased, and independent technical advisory services will continue to provide the foundation for the achievement of deep and broad savings in existing buildings. The Technical Assistance ("TA") Services component of the program provides technical support matched to the specific needs and capabilities of each commercial or industrial customer. Services include walk-through audits, detailed energy-efficiency studies for buildings or building components, and specialized technical studies, such as studies of industrial process improvements and compressed air projects.
	Study proposals are typically assigned to and performed by TA consultants who have been selected as preferred vendors through a competitive procurement process by the PAs. TA consultants will be assigned based on an assessment of their expertise with the technology area under consideration. Customers can also elect to use a TA provider of their own choosing as long as the co-funding PA approves the firm's qualifications and cost-estimate. Non-preferred vendors must comply with the same level of detail and quality as preferred vendors.
	In many instances, commercial and industrial customers may have both gas and electric equipment options for a particular end-use. In order to (a) encourage more comprehensive, integrated, and balanced consideration of all the energy efficiency options available, and (b) ensure that customers have open choices, the gas and electric PAs delivering the statewide program will continue to provide coordinated

TA studies. In addition, starting in 2013, PAs will *require* the consideration of both gas and electric opportunities in order for customers to be eligible for TA funds. In general, as previously, the study costs will be shared between gas and electric PAs according to the proportionate share of the analysis and/or opportunities found through the analysis. Study opportunities are likely to appear in larger complex buildings and industrial facilities.

**Municipalities**: Municipalities often have unique barriers and the Program Administrators recognize an integral role they can play to helping to overcome such barriers. These barriers can include capital and staff limitations and procurement processes which were not designed to easily accommodate the vendordriven process of energy efficiency. Municipalities may lack the technical resources to become familiar with complex energy efficiency options, and requirements for governing body approval of all capital budget items can make it difficult for municipal officials to act on opportunities to reduce energy costs. Also, many cities and towns have old public facilities with outdated systems. Local government structures also delegate responsibility for energy upgrades to the individual department level, while payment of bills often resides at a central finance office. Thus, there is little incentive for departments to upgrade the energy efficiency of their buildings because the reward for reduced energy bills may simply be a reduced operating budget in the subsequent year.

The cumulative consequence is that municipal customers often have very outdated and inefficient energy systems. Because savings per building may be low and the transaction costs of public procurements are high, energy service companies have little or no incentive to market to these customers.

The Green Communities Act (GCA) provides a new streamlined contracting process that allows cities and towns to sole-source efficiency projects to a PA, or the PA's delivery contractors, if the total work is less than \$100,000. By providing upfront competitive bidding, enhanced financial incentives, and PA financing options, including on-bill payment, some PAs have been able to provide a turnkey service with incentives structured to create positive cash flow and to encourage comprehensive projects. This addresses many of the implementation barriers cited above. The Program Administrators are committed to supporting the Green Communities Initiative and assisting new communities in entering the process. We will continue to assist prospective communities by offering a high level assessment of their apparent energy savings potential based upon a walk through of their facilities. Support is also committed in providing data to the community's hired assessment vendor to support the municipalities more detailed audit.

The Program Administrators will continue their successful and highly productive working relationship with the DOER Green Communities Division by sharing municipal efficiency data on a quarterly basis and meeting with DOER staff to discuss municipal specific issues on an established quarterly meeting schedule. In addition to working closely with the Green Communities Division, the PAs will expand their direct, targeted outreach to municipalities to ensure that each city and town is aware of all energy services and customized assistance available to them to facilitate and expedite their participation. The PAs are committed to make every effort to simplify transaction and administrative burdens for this key customer segment. To aid in this effort, the Program Administrators have agreed to a common direct install municipal initiative starting in Q1 2013, which will identify both immediately actionable measures and those requiring further study, as part of a uniform municipal statewide offering.<sup>23</sup> All PAs will offer financing to municipalities. Utilities will advise and assist municipalities in working with Section 44 of the GCA to navigate the exemption authority they have to expedite procurement of efficiency services. The sections below on Wastewater and Water Treatment Segment and Street Lighting contain additional information on these initiatives.

<u>Wastewater and Water Treatment Segment:</u> The PA's will build on the success of our on-going partnership with the Massachusetts Department of Environmental Protection (DEP) to achieve implementation of additional efficiency measures among the 120 municipal / district wastewater treatment plants and 250 municipal / district drinking water treatment plants. The PA's previously provided comprehensive energy assessments at many of these facilities in this partnership under the Energy Action Program and the Energy Leaders Program. A major success of this partnership included a PA efficiency study completed under the Energy Action Program being used as the major documentation to leverage the award of a multi-million dollar AARA grant resulting in the Pittsfield waste water treatment plant now self-producing 80% of its annual electric energy. This was achieved through the installation of aggressive efficiency upgrades to their aeration system, CHP utilizing waste methane gas, and a large photovoltaic system, all of which were analyzed in the PA study.

The PAs and DEP have targeted wastewater aeration and drinking water pumping as area of enhanced focus efficiency. DEP recently informed the PA's that they are developing a Sustainable Financial Assistance Model for this specific market segment as a supplement to Mass Save efficiency incentives.

<sup>&</sup>lt;sup>23</sup> Cape Light Compact incentive levels will continue to differ.

Local facilities often are severely constrained in their ability to raise funds for capital improvements. In recognition of that reality, and in an effort to accelerate energy efficiency project development at wastewater and drinking water facilities across Massachusetts, DEP and the PA's have agreed to combine and leverage the capacities of our individual financial assistance programs. The agreed timeline includes an interagency / PA workgroup to hold in the last quarter of 2012 and development of specific financial assistance recommendations by the second quarter of 2013. Both the PAs and DEP recognize that early engagement of municipal / district key decision makers is a key to achieving implementation, and leveraging the existing permitting process to include efficiency is one such opportunity.

<u>Multifamily Commercial:</u> It is not uncommon for large multifamily properties to be classified as commercial customers. Even if individual condo or apartment rental units have residential electric or gas accounts, common areas, and in some cases, the entire building, may be on a commercial rate class even if the individual units are residential in nature. To classify these mixed use sites as either Residential or Commercial can lead to numerous lost opportunities and an under-served customer base. In order to alleviate these concerns, the PAs created the Multifamily Working Group in 2010 (Note: See additional description in the Residential Program section) and launched the concept of using a Multifamily Market Integrator (MMI). The MMI is the vendor, selected through a competitive procurement process that takes leads for multi-family sites and determines how to best serve the customer given the various program options.

While this process has been working increasingly well since its launch in 2010, a recent evaluation conducted by The Cadmus Group indicated that some commercial-type opportunities remained unaddressed. In order to address this in the 2013-2015 plan, the commercial program managers are increasing their commitment to working jointly with residential program managers, and are increasing their active representation on the Multi-Family Working Group. The Multi-Family Working Group is redoubling its efforts to review protocols and procedures, particularly for lead processing, to ensure that every cost-effective opportunity for energy savings is addressed. The C&I Management Committee places a priority on continuing cross-sector efforts to ensure that this important customer sector is effectively served.

<u>Compressed Air</u>: Significant energy savings can be achieved from optimizing compressed air systems in industrial facilities (over 100 HP). The focus is on the efficiency of the compressor system elements and recovery of waste heat generated by these systems.

**Industrial**: Small and large industrial customers will be targeted with a combined gas and electric delivery model. Industrial energy savings opportunities will be viewed comprehensively and all the potential cost and savings streams will be quantified. To support deeper savings with industrial processes, the PAs will seek out specific TA vendors with expertise in certain target industrial processes and customer segments commonly found within PA service territories. The approach will incorporate measures like heat recovery and process improvements, as well as the DOE Steam Assessment and Savings program. Non-gas/electric energy benefits or additional costs related to improvements will be quantified to the extent possible. Examples of additional benefits will include but will not be limited to: raw material, scrap and increased through-put. The PAs will target industrial opportunities aggressively and will endeavor to more routinely quantify the non-energy benefits of efficiency measures and educate customers about them. This effort will also take into account best practices experience from other PAs across the country.

**<u>Retro-Commissioning</u>**: Deferred maintenance, piecemeal upgrades, "sensor drift" and other factors affect, and degrade, building operation over time. Retro-commissioning allows a thorough evaluation of all building systems to ensure they are operating as designed. Remedial actions resulting from these studies are usually low cost or no cost and have an immediate impact on the energy use and quality of the building's operation. Typically, these studies require a significant time investment by a higher level engineer and are may not be not cost-effective. In order to look for ways to reduce such study costs, PAs will examine best practice approaches of other utilities in the US and consider adoption of more cost-effective approaches in Massachusetts in the first quarter of 2014.

**Lighting Retrofit Redesign:** Most spaces have lighting that was installed without benefit of a customized lighting design matched to the work requirements in the space or with limited or no consideration for comprehensive energy performance. By combining better fixtures, lamps and controls, and altering layout where cost-effective, there is often significant opportunity for both greater energy savings and an improved visual and working environment. Although lighting redesign provides a significant opportunity for deeper savings in many facilities, the costs to achieve them are several orders of magnitude greater than the standard equipment replacement retrofit alternative. The PAs will research and experiment with new delivery models that match lighting design expertise with lighting retrofit opportunities in an attempt to identify lower cost delivery models that would allow this opportunity to be scaled. This will be offered on a limited basis to begin in Q4 2013, and projects will be evaluated through the custom path to determine the potential for a broader customer application and cost effectiveness in 2014.

<b><u>CHP</u></b> : The Program Administrators have had substantial success with the Combined Heat and Power ("CHP") Program during implementation of the first Three-Year Plan making Massachusetts' CHP Program the most successful in the country to date. The PAs attribute that success to our screening process that has allowed customers to make informed decisions regarding CHP and energy efficiency investments and the CHP Guidebook that delineates the process for achieving a successful CHP project and qualifying for an energy efficiency incentive.
Individual CHP projects can produce dramatic savings at a single site and have the potential to significantly impact overall PA savings results with a low cost per kWh. As such, good CHP installations are highly desired. At the same time, CHP systems typically have BCRs between 1.0 and 1.5, which means that deliberate care needs to be taken in identifying appropriate opportunities and in proper engineering of installations, which makes them hard to plan for with any accuracy. A number of key lessons have emerged from the PAs' experience to date to guide CHP program efforts during implementation of this 2 <sup>nd</sup> Three Year Plan. These include:
1. Focusing on CHP candidates that have a thermal load requirement that is year-round and in excess of 5,000 hours per year is necessary to ensure cost-effective systems. Such candidates include facilities with significant daily laundry requirements like hospitals, nursing homes and some hotels, as well as others with thermal process requirements like food processors and other manufacturers.
2. Understanding that CHP projects require significant investment by the customer in time, engineering planning, and capital costs, and as such, often require greater sustained customer commitment and involvement than other EE projects and programs. PA account executives play a key role in enabling CHP projects to be successful, with involvement through several stages of the customer's CHP process: a) in the initial identification of CHP opportunities; b) in the active advocacy for appropriate CHP projects with the customer; and c) in the overall shepherding of customers through the process to successful conclusion. <sup>24</sup> PA involvement has been designed to assist the customer throughout the process (see below).
3. Proper sizing of CHP systems is essential to their being cost-effective, so that virtually all thermal

<sup>&</sup>lt;sup>24</sup> At least one PA provides account management staff with significant incentive to identify and complete CHP installations in their assigned territory.

output is used by the facility. Key to correct sizing is making sure any significant opportunities to reduce load through energy efficiency are pursued prior to final sizing of the CHP system. Otherwise, the customer can be left with an oversized system producing excess heat, which will not be cost-effective. The PAs, therefore, will continue to educate customers that the first step to take prior to conducting a CHP engineering study, is to implement electric and thermal energy efficiency measures as their first priority. "Energy Efficiency First or Simultaneously" continues to be our professional recommendation because efficiency is by far the more cost-effective savings opportunity and has the potential to reduce the required size of the CHP system.

Based on this experience, the CHP Program process has evolved to ensure more successful identification and completion of CHP installations. The PAs survey customers for CHP potential and offer significant technical assistance where appropriate. This begins with an initial scoping assessment of electric and thermal loads, and where this initial scoping indicates that a reasonable potential exists, an offer is made to co-fund an in depth engineering analysis. PAs provide continuous active assistance with the objective of providing customers an unbiased partner in evaluating their CHP potential. This includes clearly communicating about CHP incentive eligibility requirements very early in the process, identifying qualified consulting engineers for the customer to select for the analysis, reviewing the analysis for accuracy, and providing a professional opinion of the feasibility of the CHP opportunity indicated by the analysis.

In addition, in Q2 of 2013, the CHP Working Group will fully vet and refine the results of the KEMA CHP Market Characterization study, which identified an initial list of potential CHP prospects. A small number of customers were deemed to be appropriate leads and are being aggressively pursued. The PAs have added to the list based on marketing the program to other potential CHP candidates.

**Street Lighting:** A key component of the PA role for street lighting is to provide stakeholders with knowledge and guidance on the appropriate replacement of older street lighting technologies with more efficient street lighting technology. The Program Administrators will continue to promote efficient street lighting technologies to private and municipal entities. Program Administrators will expand and accelerate the current collaboration with all stakeholders to address barriers, such as regulatory tariffs, which impede implementation of efficient LED and induction street lighting technology.

The streetlight market is divided into customer-owned and utility-owned sub-markets. For customerowned street lights, the current program offers technical assistance to address equipment selection and site considerations and both custom and prescriptive incentive options. The first cost of LED technology was a barrier to achieving cost-effective product eligibility in the initial period of the first Three Year Plan, however, the price of LED street light technology has fallen dramatically in 2012, making broader application of this technology more feasible. In response, several PAs have embarked on major retrofit initiatives for municipalities in their territories and others are evaluating similar efforts.

The utility-owned street lighting market has the additional challenge of addressing regulated street lighting rate tariffs. A PA Street Lighting Efficiency Working Group will be convened in Q4 2012 with PA-specific follow up with relevant areas of each organization taking place to collaboratively address regulatory and technical issues. Upon a successful resolution of the tariff issues involving utility owned streetlights, the PAs plan to have a formalized program rolled out across the state within six months. The PAs plan to provide a status update to the Council in Q4 2012.

**Expanded Service Offerings**: The Program Administrators place a high priority on bringing offerings to customers that are timely, uncomplicated, cost-effective, consistent and tailored to their needs and investment criteria. The Program Administrators currently provide dedicated customer account management for their largest customers and Direct Install ("DI") services for small businesses where the opportunities are cost effective. The intent of the expanded service offerings initiative is to improve the customer experience and broaden service offerings by exploring new delivery pathways for both small and medium sized customers, as well as for larger customers who choose a more limited engagement in energy efficiency. The hope is that this will lead to greater and deeper program participation, while managing costs. The new delivery pathways may include:

- A web based portal to provide one-stop-shopping for customer efficiency opportunities including information on energy efficiency measures targeted to specific segments. A requirements document will be developed by the fourth quarter of 2012, with initial implementation targeted for the end of Q2 2013.
- Self-assessment through the internet portal to provide a more interactive experience where a customer can be guided to independently assess their individual operations, benchmark themselves against similar businesses, and learn about energy efficiency opportunities available to them without requiring an on-site visit. A requirements document is planned for Q2 2013 with rollout anticipated for early

2014.

- Personal assistance via web-based (chat) or telephone support services that would screen potential customers/facilities to identify services that best address their specific needs. This screening may lead to a referral back to the self-service portal, or lead to more interaction in advance of scheduling additional individualized services. This additional level of service will benefit from earlier experiential learning from the customer portal. Writing of a requirements document is targeted to commence by the Q3 2014 with an anticipated roll out in 2015.
- Fee-Based On-site assessment will be developed to evaluate energy efficiency opportunities when savings potential appears limited and/or customer commitment to implementation is uncertain. The fee structure will be designed to ensure that it is not a barrier to participation, but engages the customer to encourage implementation. This on-site assessment may lead to a DI vendor visit or the provision of other services available through the C&I Retrofit Program. Development of the fee structure will commence in the fourth quarter of 2012 with roll out anticipated for the first quarter of 2013.

**Community-Based Implementation**: For the smallest customers, challenges exist for both the customer and the Program Administrators given limited incremental savings opportunities relative to the cost of acquisition. For the customer, there is often insufficient economic motivation to take part in available energy efficiency services. For the Program Administrators, the implementation costs are relatively large compared to the potential savings. Although the intent is to serve a broad base of customers through the self-service portal, there are opportunities to scale efforts through a version of the tested Main Streets or community-based campaign model. This model targets geographical areas with high densities of small customers in order to achieve economies of scale in implementation cost. Typically such models include roll-out for a predetermined campaign period, during which customers in the defined area are offered a limited suite of services at little or no charge. These measures might include lamp and ballast retrofit, spray valves, exit sign retrofits and other energy efficiency measures that lend themselves to simple, rapid bulk delivery in a small to medium retail corridor. Larger opportunities are identified and referred to the traditional DI initiative for follow-up. Customers not able to participate during the promotion are also referred back to the traditional program offerings for later participation.

Several field tests have been conducted using this model with variations in delivery and demographic location. To date, third-party promotion and delivery field tests have produced dramatically lower participation and customer satisfaction rates than PA-based delivery models. Given these results, the PAs

intend to pursue the PA-driven model for the next phase of community-based campaigns. It should also be noted that although streamlined delivery in these field tests did reduce the impacts of a higher incentive, costs were approximately 15% higher than the traditional Direct Install program. Fully scaled, expectations are that this effort could have about a 5% increase in savings for the customer class serviced under DI.

By Q1 of 2013, a list of suitable geographical areas will be identified for each PA service territory for community-based campaign delivery. Sequencing will be determined based on several factors including soft roll-out, ramp up and integration into overall marketing/promotional activities. Milestones and success indicators will also be established and included in the plan. In Q2 of 2013, a Request For Proposal for services will be created and released. Rollout is targeted for Q4 of 2013 and continuing through 2015. Although this effort has been field tested, measurements of customer satisfaction, customer acquisition rates, costs and other program impacts will be reviewed at various milestones and appropriate corrections will be implemented.

<u>Market Segmentation</u>: In order to achieve greater participation and savings, the Program Administrators will increasingly use market segmentation to inform go-to-market strategies. Customers will be divided into meaningful segments according to a variety of characteristics including usage and demand and industry classification. Based on the specific characteristics of defined segments, marketing approaches, delivery systems, value propositions and offerings can be customized to better meet the needs and interests of individual companies in those segments.

The healthcare sector is a specific market segment in which the PAs have already initiated an analysis of efficiency opportunities. The Massachusetts Technical Advisory Committee ("MTAC") has engaged the Fraunhofer Center for Sustainable Energy Systems to identify efficiency opportunities in the healthcare industry with a specific focus on large medical equipment. A contract has been signed between MTAC and Fraunhofer for analysis to be completed in the first quarter of 2013. After completion of this analysis, sharing with key stakeholders, and appropriate implementation action, MTAC will determine the next area of healthcare efficiency to be analyzed with a focus on opportunities common to small and large healthcare facilities.

Segmentation by size, as measured by energy usage and/or demand, plays a dominant role in determining the appropriate delivery model, with the largest customers supported by dedicated account executives

while smaller customers are supported by a network of direct install vendors. An increasingly important tool available to account executives managing the largest C&I customers is the Memorandum of Understanding ("MOU")/Strategic Energy Management Plan ("SEMP"). An MOU offers a way to document a commitment between the customer and PA to work together to achieve mutually stated goals through specific actions that are tailored to the customer's facilities over a multi-year planning horizon. As such, an MOU can set the stage for achieving deeper and more comprehensive energy efficiency savings, and is more likely to succeed than a "one measure" or "one year" approach. Typically, MOUs include participation by upper management, the establishment of specific, very aggressive energy efficiency saving targets, and measurement and verification strategies to document savings throughout the target facilities.

Segmentation by industry classification, which enables greater insight into the mix of end uses, energy intensity and decision making criteria is invaluable for developing value propositions and offerings and creating materials and messaging. For example, hospital facilities have much different operating characteristics and business drivers than grocery stores. Urban hospitals tend to be large, campus-like operations with large energy loads and a wide range of end uses. They have a relatively high level of in-house energy and engineering expertise, and longer-term planning horizons. By comparison, grocery facilities are considerably smaller, operate in a single building, and their energy usage is dominated by refrigeration and lighting They have little or no on-site energy and engineering expertise, and they operate in an industry with very small margins and thus have much shorter planning horizons and tighter requirements for making financial investments in energy efficiency. As a result, approaching hospitals and grocery stores in the same way, with the same energy efficiency message and project offer <u>is not</u> likely to lead to equally successful results.

Some PAs are exploring strategic outreach to specific segments of their customer base in collaboration with industry partners who have demonstrated success in the identification of comprehensive energy efficiency opportunities leading to greater depth and comprehensiveness of savings in specific segments. By way of example, some PAs are currently developing go-to-market approaches that combine elements of prescriptive, custom and upstream offerings for the grocery segment. The PAs plan to have these approaches in the market before year-end 2013.

Lessons learned from these and related efforts will continue to be shared with view toward identifying best practices that can be adopted by the broader PA team.

**Property Management/Real Estate Segmentation:** The PAs have identified several barriers that have limited full participation in energy efficiency opportunities in the property management/real estate segment. These barriers include but are not limited to:

- Customer focus on Simple Payback
- Increased complexity of deeper savings measures
- Segmented service providers that focus on only one fuel or only "simple" measures.
- Lack of knowledge of how to acquire deep savings measures.

The PAs are exploring tactics to overcome these barriers, working within the C&I Management Committee in development of a project plan to be presented to the EEAC in Q2 of 2013.

**Gas and Electric Integration**: The Program Administrators have made a tremendous amount of progress in their efforts to integrate electric and gas energy efficiency services with a view toward enhancing the customer participation experience, focusing on increased comprehensiveness (i.e., going deeper), and also reaching more customers (broader). Efforts to date have included program design modifications, a clear focus on integration in both the Commercial and Industrial Management Committee and working groups, the development of express tools and custom screening tools that facilitate joint consideration of both electric and gas opportunities, annual training for PA staff and the vendors that support efforts, and stakeholder engagement that has included, but was not limited to, vendor open houses, energy expos, and the Appreciative Inquiry Summit that took place in May 2012. These efforts have fostered a strong and dynamic culture where a focus on integrated facility-wide energy efficiency opportunities has replaced the electric or gas measure driven approach that was previously more prevalent in the field. The PAs are now addressing their customer's total energy needs. This includes gas, electric, oil, propane and other non energy impacts such as water and sewer savings.

The PAs are committed to further integration of their gas and electric energy efficiency services for commercial and industrial customers. In support of these efforts, the PAs are continuing to focus on training for both PA staff and for the trade allies that support efforts. Ongoing training will focus on knowledge regarding both electric and gas energy efficiency technologies and practices, skills to identify appropriate sites where an energy efficiency investment is appropriate, and training on the process for

coordinating across PA organizations. The PAs anticipate that this focus on training will further enhance their seamless delivery of services and will promote deeper and broader acquisition of energy savings.

**Gas Savings:** Given historically low natural gas prices (currently 30 percent below 2011 levels and 80 percent below 2008 levels), customer motivation to reduce natural gas usage has diminished significantly. As a result, the PAs are focusing on identifying new strategies that will support the achievement of savings goals proposed in this Plan by overcoming this barrier to participation. In July of 2012, the Gas Subcommittee of the C&I Management Committee convened a strategy session to explore new and improved approaches to increasing gas savings both in the near-term and over the course of the next three years. In addition to these ongoing efforts to improve and streamline cross-PA collaboration in overlapping service territories, the PAs are planning the addition of gas technologies to the upstream delivery model in late 2012/early 2013. With the possible inclusion of additional gas measures in the DI program, and the proposal to restrict access to technical assistance funding unless gas technologies are considered, the Gas Subcommittee intends to develop additional recommendations for PA-wide consideration and implementation, including such strategies as the introduction of enhanced incentives for customers to make gas energy efficiency investments a more attractive investment.

The PAs C&I programs will continue to support and assist their customers who operate steam boilers for both space heating and for process steam. The PAs promote custom solutions for boiler replacement or burner upgrade when they are shown to be cost effective. Comprehensive steam trap surveys are also encouraged with the cost of surveys co-funded when appropriate. Depending on the number of traps, steam system operating pressure, or the customers need for a rapid repair, the customer can follow either the custom incentive option or the prescriptive rebate option. Boiler controls, boiler room upgrades and heating pipe insulation are also part of this measure offering.

**Program Consistency and Best Practice Sharing:** The Program Administrators recognize statewide consistency to be an important priority. Likewise, it is important that innovation be encouraged by individual PAs so that costs and results can be evaluated in a limited, low-risk environment, with the results then shared and scaled up statewide as appropriate and practicable. The C&I Management Committee serves as the central forum for sharing of individual innovation proposals and results and for determining how to best propagate successful approaches consistently statewide. The C&I Management Committee regularly reviews its processes and operations in order to continuously optimize the balance between innovation and consistency and will continue these efforts over 2013-2015.

**Five Largest Gas and Electric Customers Accelerated Rebate Pilot:** Sections 5 and 54 of An Act Relative to Competitively Priced Electricity in the Commonwealth, St. 2012, c.209, approved August 3, 2012, requires the PAs to implement a pilot program for their five largest gas and electric customers based upon specific customer locations in their respective service territories known as the voluntary accelerated rebate pilot program. Customers electing to participate shall be eligible for financial support of up to 100 per cent of the cost for qualified energy efficiency measures, as determined by the Program Administrator, using criteria included in the Three Year Plan. In addition, up to 15% of any accelerated rebate may be used for other improvements that support energy efficiency improvements made under a program approved by the department or emission reductions, including, but not limited to, infrastructure improvements, metering, circuit level technology and software. Total rebate levels for participating customers in any year of the pilot program shall not exceed 90 per cent of the amount the customer was charged for energy efficiency programs during calendar year 2012. The Program Administrator will retain at least 10 per cent of the customer's energy efficiency funding contributions for administration costs. The five largest customers of a PA for these purposes will be determined based on their 2011 usage.

A customer that elects to participate in the voluntary accelerated rebate pilot program in 2013 may aggregate rebates in amounts not to exceed 270 per cent of the amount charged to that customer for energy efficiency programs in calendar year 2012. A customer that elects to participate after January 31, 2013 but before January 31, 2014 may aggregate rebates in amounts not to exceed 180 per cent of the amount charged to that customer for energy efficiency programs for calendar year 2012. Participants in this pilot will not be eligible to receive incentives through any other energy efficiency program beginning in the years they participate in the pilot through 2015.

Each PA will determine the amount of funding available to each eligible customer and will determine the effect the pilot will have on the funding for other customers. The PAs will budget accordingly prior to the October 31, 2012 filing deadline. Since participating customers may receive 100% of the cost of approved projects, the cost of savings in each PA's portfolio of programs will rise compared to what it would be without the pilot. This effect is likely to be more pronounce for smaller PAs than for larger PAs.

Projects funded through this pilot, including funding for "other improvements" described above, will be

	screened for cost-effectiveness using the Total Resource Cost (TRC) Test as required by the Department of Public Utilities. Approved projects will be required to have a projected benefit cost ratio of at least 1.0. The application process for pilot participants will be the same as for all other retrofit program participants. Customers will not be required to make a copayment but may choose to if their project is more costly than their available funding in the pilot. Customers seeking a technical assistance study will need to fund those assessments themselves without efficiency funds. The PAs must reserve the right to revisit overall savings goals and costs in the event of participation in the Debate Pilot her large partement.		
Marketing Overview	Rebate Pilot by large customers.         Target Market:		
	The target market is all non-residential customers - commercial, industrial, governmental, and institutional. Multi-Family (residential) customers will be channeled through the separate residential Retrofit program described separately in this filing.  Strategy:		
	While a variety of marketing approaches will be employed, the consistent experience of the Massachusetts PAs, and their counterparts nationwide, is that the most successful avenue to reach non-residential customers is through one-on-one communication through account executives (in partnership with trade allies), who can both identify gas and electric opportunities and gauge customer interest in pursuing these opportunities, based on the individual PAs knowledge of their customers' business requirements and investment criteria and horizon. The PA account managers leverage their intimate, long-term relationships with customers and their knowledge and analysis of customer data (energy use, demand, sector analysis, etc.). Trade allies such as equipment vendors, consulting engineers and energy service companies, or "channel partners" are additional key actors in promoting, identifying, and delivering services to customers. Account managers conduct dual sales calls, open houses, training, and new product and service demos with trade allies. All Mass Save programs are "open", allowing significant flexibility to vendors and customers in determining the optimal implementation strategy and partners for their particular project. The Program Administrator experience with non-residential customers has established that this kind of one-on-one "relationship marketing" is most successful in moving businesses and		

	institutional/government customers to action.		
	In addition to channel partners, Program Administrators will also leverage closer alliances with turnkey installation contractors. These are firms that have been chosen through a formal bid solicitation and act as agents to the Program Administrators in performing specific program functions. Program Administrators use these firms to strategically market to specific customers, sectors and/or technologies. While channel partners provide marketing and maintain customer flexibility, turnkey installation contractors allow for targeted, coordinated sales along with pre-approved turn-key solutions to customers. In 2013 the Program Administrators plan to expand the statewide website and statewide media marketing. Additional marketing approaches may be used by one or more Program Administrators to increase participation and capture deeper, broader savings with their customers. These could include: direct mail, seminars and training sessions, breakfast meetings, webinars, participation in trade shows and conferences, co-marketing through trade industry, public interest and civic groups that represent the target market and have extensive outreach capabilities, "earned media" articles in professional and trade publications, and informational meetings with energy service companies ("ESCO") and other contractors and potential trade allies.		
	In addition, Program Administrators expect to supplement these strategies with broad-based radio, print and email outreach. Email alerts and other low-cost means to reach customers will also be used to advance customer participation. Program Administrators are currently using on-line communications to bring new and emerging technologies to the attention of their customers. Other social marketing techniques will be used to increase customer awareness of program services and the means to access these services. All these strategies will be integrated into a common marketing plan that will identify key drivers, objectives, strategies, and tactics to increase customer participation.		
Technologies/Incentives	The following is a list of targeted end uses, recommended technologies, and incentives offered:		
	Targeted End Use	Technology	Incentive

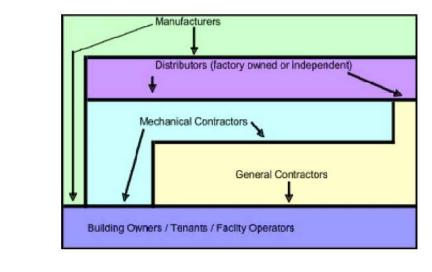
Lighting &	Efficient lamp	Financial incentives cover a portion of the total installed
Lighting Controls	technologies	project costs, typically by providing up to 50% of labor
		and equipment costs, or by incentivizing the installed
Lighting &	Efficient Lighting	costs down to the equivalent of a fixed payback period.
Lighting Controls	Fixtures	Financial incentives may also include co-funded
		engineering and commissioning studies and/or design
Lighting &	Lighting Controls	incentives covering a portion of incremental
Lighting Controls		architectural and design costs for efficiency
		improvements. Each PA retains the ability to adjust
Motors & Drives	Efficient Motor Drive	incentives to address unique barriers encountered when
	Systems	working with customers.
HVAC	Efficient HVAC systems	
Equipment	5	Smaller non-residential customers (up to 300 kW) will
Energy	Energy Management	continue to be served through the DI initiative where
Management	Systems	turnkey services are available for the identification and
Systems	5	installation of cost-effective measures, primarily
Compressed Air	Compressed Air systems	lighting, refrigeration, spray valves, faucet aerators,
& Unique	1 5	thermostats, shower heads and some pipe insulation.
Industrial		Incentives for DI participant tend to be higher than for
Processes		other Retrofit participants, typically 70% of installed
Furnaces &	Advanced Gas	cost on average.
Boilers	Technologies	
Steam	Steam Traps, Boiler	
Opportunities	Control Upgrades,	
	Burners, Boiler Room	
	Optimization	
СНР	СНР	
Site Specific	Energy Recovery	
Custom Measures	Ventilation Units	
	(ERV's)	

	Site Specific Custom Measures	Dehumidification and Humidification	
	Additionally: Additional custom measures are supported after evaluation through MTAC and internal PA engineering analysis. The Program Administrators anticipate that some incentives will be adjusted higher to support emerging or underutilized technologies in order to accelerate market acceptance and sales volume. Over time, this strategy is intended to bring down the cost of these measures, and thus the incentive requirements. Incentives for more accepted efficient electric and gas end use technologies may also be increased when they are used in combination with other measures to promote broader and deeper savings. This is the so-called "Multi-Measure Incentive."		
Delivery Mechanism	Program Administrator staff, trade allies and project administrators perform most sales, marketing, program administration, and implementation functions. In some cases, internal staff is supplemented by external trade allies. In addition, outside contractors are retained for technical review of applications, on-site energy analysis, technical and design assistance for comprehensive projects, project commissioning services, and the actual installation of measures and, where appropriate, turn-key services.		
Special Notes			

SECTOR	PROGRAM <u>ADMINISTERED BY</u>			ED BY			
COMMERCIAL & INDUSTRIAL	NEW CONSTRUCTION		•	JOINT			
	NEW CONSTRUCTION	ELECTRIC & GAS PAs		PA - SPECIFIC			
Program Overview	The C&I New Construction program is designed to optimize the efficiency of new equipment, building design and systems in new construction and major renovation of commercial, industrial, institutional and government facilities. Other energy efficiency opportunities are also addressed through this program, including the initial purchase of equipment and equipment replacement upon failure. This program focuse on offering a comprehensive set of electric and gas efficiency options that are specific to the needs of each unique facility. The program also addresses the limited window of opportunity available to install premiut grade replacements when equipment fails or is near the end of its useful life. The Program Administrators partner with advocates, building scientists, and regulators to ensure that the best practices in building design and equipment specifications are introduced and used, resulting in the beneficial evolution of building requirements.						
	<ul> <li>Expanding Upstream Initiatives: The upstream model leverages existing distributor networks and infrastructure to influence thousands of customers and contractors, cost-effectively accelerating the introduction and sale of more efficient equipment, helping to transform markets. This streamlined approach accelerates the adoption of more efficient technologies by removing or reducing the initial cost hurdle at the point of sale without the need for the end user to submit paperwork or rebate forms. It complements the traditional downstream approach in which Program Administrators work directly with customers and installers but, importantly, is able to reach a broader pool of savings opportunities at a much lower cost than would be possible through the traditional downstream approach.</li> <li>Additionally, influencing the replacement-on-failure market through traditional marketing approaches can be very costly. Using an upstream approach in which marketing is focused primarily on distributors can be a much less costly alternative in cases where deemed savings can be applied to discrete equipment purchases. In addition, it virtually eliminates the need for educating downstream market actors.</li> </ul>						

The Program Administrators began the new upstream approach in November 2011, focused specifically on LED screw-in and both compact and linear fluorescent lamps. Using this model, the PAs have partnered with electrical distributors and lighting manufacturers to offer LED and reduced wattage linear fluorescent lamps to Massachusetts non-residential facilities. The goal is to transform the market from less efficient standard lighting technology to more efficient technologies such as reduced wattage linear fluorescent and LEDs.

The Program Administrators plan to expand this model with other technologies within the replacement-onfailure market. Current plans call for an assessment of appropriate gas technologies to offer through an upstream approach that will be undertaken during the summer of 2012. Additionally, the selection of a partner to provide support in gas upstream efforts will take place in the fall of 2012, with program rollout in Q1 2013.



**Property Management/Real Estate Segmentation:** The Program Administrators are developing a comprehensive "go-to-market" strategy for the commercial office market with the goal of achieving higher savings in this segment.

**Program Design** In 2013-2015, the Program Administrators will continue to expand and improve upon current suite of

services offered within the New Construction Program:

**Technical Assistance ("TA") Services**: The provision of timely, high-quality, independent technical advisory services to design teams is central to the achievement of comprehensive savings in new construction. The TA Services component of the program provides technical support matched to the specific requirements of each project and the needs of each design team. Services may include detailed energy modeling of the performance of the proposed building using various configurations of design and equipment, targeted studies and recommendations for specific building components or systems, or specialized technical studies, such as proposed industrial process improvements and compressed air projects.

In general, study proposals will be assigned to, and performed by TA consultants who have been selected as preferred vendors through a competitive procurement process by the Program Administrators. TA consultants will be assigned by the PA based on an assessment of their expertise with the technology under consideration. Customers can also elect to use a TA provider of their own choosing, as long as the co-funding Program Administrator approves the firm's qualifications and cost-estimate. Non-preferred vendors must comply with the same level of detail and quality as preferred vendors.

In many instances, customers may have both gas and electric equipment options for a particular end-use. In order to (a) encourage more comprehensive, integrated, and balanced consideration of all the energy efficiency options available, and (b) ensure that customers have open choices, the gas and electric Program Administrators delivering the statewide program will provide coordinated TA studies. In general, the study costs will be cost-shared between the gas and electric Program Administrators according to the proportionate share of the analysis and/or opportunities found through the analysis regarding each form of energy.

<u>Advanced Buildings Core Performance</u> is a comprehensive, prescriptive program for small commercial new construction built around delivering the New Building Institute's national Advanced Buildings Program.

The Advanced Buildings *Core Performance Guide* applies proven and available energy efficient technology and building science to the design of commercial and institutional buildings in the 10,000–100,000 square foot range. The Core Performance criteria address better performance characteristics in the building envelope, dedicated mechanical heating, cooling and lighting systems, multiple demand control ventilation practices, indoor air quality improvements, and domestic hot water system efficiency. These criteria are

based on the results of 30,000 energy modeling evaluations of three major building prototypes (retail, office, and school), with four high-efficiency thermal and HVAC system permutations for each prototype. That analysis identified a package of consistent strategies (the "core" in Core Performance) leading to predictable energy savings across all climate zones. In Massachusetts, application of all Core Performance criteria will result in buildings with energy savings that exceed the Massachusetts Energy Code by 20-30 percent. In addition, peak energy reduction techniques will be employed to allow participants with either third-party energy supplier time sensitive rate offerings or those enrolled in the ISO-NE Price Response Program additional savings opportunities. Core Performance is accepted by the US Green Buildings Council as an alternative pathway to achieve the energy and environment points required to qualify a smaller building for Leadership in Energy and Environmental Design ("LEED") certification.

Program Administrators may provide: technical assistance consultants to assist customer design teams to incorporate all the Core Performance features in their buildings, incentives (presented to the customer in easy-to-comprehend \$ per square foot (sift) terms), independent third party verification of Core Performance compliance, and recognition via certification of the building as an "Advanced Building" as well as ancillary publicity as jointly agreed to by the Program Administrator and the client.

The Core Performance model is best applied in small office, retail, public assembly, and school/preschool applications. (The benefits diminish in lodging, large multi-family and assisted living circumstances.) The economics are based on buildings with central mechanical cooling systems. Building owners and their design teams must agree to comply with all of the essential requirements of the program (the "core") in order to participate, and they may select other features ("Enhanced Performance Strategies") to exceed the base savings potential.

In the second half of 2012 the cost-effectiveness of the New Buildings Institute program brand will be reviewed and compared to alternatives. By the end of 2012 a recommendation for best practice will be presented to the C&IMC for implementation in 2013.

**Performance Lighting:** The Program Administrators promote high performance lighting technologies and design practices that are either more efficient than standard practice and/or the requirements of the Massachusetts Building Code through incentives for better lighting design. The Performance Lighting option promotes the thoughtful combinations of energy efficient lighting fixtures and lighting controls in

	site-specific lighting designs that produce quality lighting using lower watts per square foot than the curre commercial Massachusetts building code.			
	<b><u>Gas Technology and Application</u>:</b> The Program Administrators will continue to jointly deliver state-wide initiatives that target high efficiency heating, water heating, and kitchen equipment and control systems. Program Administrators will continue to identify and evaluate high efficiency gas technologies, as well as energy saving electric technologies, as joint offerings to customers.			
	<b>Property Management/Real Estate Segmentation:</b> The Program Administrators are developing a comprehensive "go-to-market" strategy for the commercial office market with the goal of achieving higher savings in this segment. This effort includes working with leading real estate consulting firms to understand building stock, key industry actors, and market characteristics, in order to better sub-segment the market and identify strategies to target these sub-segments with offerings that address specific needs. These efforts are being targeted comprehensively through an MOU strategy. In order to achieve persistence, multi-year corporate engagement is critical. NSTAR and National Grid have been working with several large commercial property owners/operators and are currently testing some of these concepts. By second quarter of 2013, progress will be reviewed and actions adjusted in response to lessons learned.			
	In parallel, National Grid and NSTAR are also progressing on the Office of the Future effort. National collaboration has provided several initial technical projects focused on system integration techniques to provide deeper savings. Although cost effective, these projects were several orders of magnitude more costly than traditional approaches. Opportunities to fine tune the balance between budgets and savings exist. NSTAR and National Grid are in talks with several commercial property owners to implement up to 12 projects which will guide efforts forward. An external project manager and consultant team has been retained. With buy-in from property owners, implementation will be targeted for 2013 and results available for review and presentation to the council in 2014.			
Marketing Overview	Target Market:			
	The target market is all time-dependent gas and electric energy efficiency opportunities in the C&I sector – commercial, industrial, institutional, and government customers. Key market actors are architects, engineers, commissioning agents and owners/ developers of new buildings, and manufacturers and			

distributors of energy efficiency gas and electric technologies.

# Strategy:

Projects involving new construction have significantly different dynamics than retrofit projects. New construction typically requires longer lead-times and involves more decision makers and influencers than retrofit projects. In addition, while retrofit projects typically involve turn-key vendors selling a project specifically on efficiency attributes, a parallel market actor does not exist in new construction. Products are usually specified, not sold.

While the customer is still a key decision maker, it is critical that all stakeholders are included and are informed and influenced toward a common goal of energy efficiency. Although this process starts with the customer and the architect, the final design/product may be changed (value-engineered/alternate specification) by the design engineer or general contractor. To address these dynamics, specific outreach strategies are designed for each of these stakeholder groups. Extensive one-on-one communication is the primary outreach strategy – building relationships by partnering on successful projects and adding value ensures commitment to energy efficiency. This direct marketing is supported through other channels including brown bag educational seminars, formal training such as Labs21, newsletters, and open houses. Direct marketing pieces have been developed to pursue new construction leads identified through such publications as the REED Construction Database and New England Construction News. Additional marketing approaches used by one or more Program Administrators include direct contact with customers identified through trade publications and advertising in local trade publications, seminars and training sessions. The statewide website and statewide media marketing will continue to build overall awareness of the program.

For time-dependent projects involving replacement of failed or end-of-life equipment, marketing efforts focus on customers and equipment vendors rather than on developers and designers. Program Administrators market the equipment replacement track to customers and vendors through extensive one-on-one communication. Supplemental marketing efforts include distribution of promotional material (such as case studies), attendance at trade shows and conferences, breakfast meetings, and other customer and vendor focused training seminars. Program Administrators are exploring innovative ways to work with equipment distributors and installers to help them in promoting energy-efficient equipment and systems to their

	customers.			
Technologies/Incentives	The following is a list of targeted end uses, recommended technologies, and incentives offered:			
	Targeted End Use	Technology	Incentive	
	Lighting Equipment & Lighting Controls	Efficient Lamp Technologies	All Program Administrators' financial incentives structures will be consistent. Both prescriptive incentives (fixed amounts for	
	Lighting Equipment & Lighting Controls	Direct/Indirect Lighting Fixtures	specific measures) and custom incentives (based on the unique energy savings criteria of a project) are available. Financial	
	Lighting Equipment & Lighting Controls	Lighting Controls	incentives typically cover up to 75 percent of incremental labor and equipment costs. Prescriptive financial incentives are offered	
	Motors & Variable Speed Drives	Efficient Motors and Motor Drive Systems	for selected lighting, motor, variable frequency drive, HVAC measures, heating	
	HVAC Equipment HVAC Equipment	Efficient Cooling Systems Efficient Chillers and Controls	and water heating, controls and commercial kitchen equipment. Other cost effective measures are promoted with custom	
	HVAC Equipment HVAC Equipment	Dehumidification ERVs	incentives based on the incremental equipment and installation labor costs of	
	HVAC Equipment Energy Management	Refrigeration Systems Energy Management Systems	installing high efficiency equipment compared to standard efficiency equipment, or brought down to an equivalent of a fixed payback period.	
	Systems Compressed Air & Unique Industrial Processes	Compressed Air		
	Compressed Air & Unique Industrial Processes	Process Improvements		

	Furnaces & Boilers Building Envelope	Advanced Gas Technologies Building Envelope Measures		
	Additionally: Additional custom measures are supported only after evaluation through MTAC and internal PA engineering analysis. Design incentives covering a significant portion of incremental architectural and design costs associated with comprehensive energy efficient designs are promoted to encourage comprehensive participation. Program Administrators also combine efforts and co-fund targeted engineering and commissioning studies.			
Delivery Mechanism	Program Administrators will work together to market and implement the program through a unified and cohesive statewide effort to maximize the acquisition of potential energy savings (gas and electric) in the ongoing market for new facilities and replacement equipment in the Commonwealth.			
Special Notes				

#### e. Codes and Standards

As described by the Program Administrators in their June 12, 2012 presentation to the Council, as well as during the EM&V webinar of June 25, 2012 and the Codes and Standards webinar of August 30, 2012, the Program Administrators are actively reviewing the possibility of implementing a codes and standards initiative in Massachusetts during 2013-2015. The PAs shared a draft of a detailed codes and standards approach with DOER on August 17, 2012, and DOER has provided feedback on such presentation. At this time, the Program Administrators are continuing discussions, background research and studies that are essential to determine if this effort is viable, and if so, the specific focus that will be taken. If sufficient information is available to support this effort in time to assist the Program Administrators with program design and to inform projected savings, a codes and standards proposal will be included in this Plan in the October 31, 2012 filing with the Department.

In overview, the Program Administrators are considering cost-effective approaches to assist in encouraging the adoption of and compliance with more stringent building energy codes and appliance efficiency standards. The intent is to claim the additional savings generated through the unique efforts attributable to PA actions.

The theory behind a codes and standards effort is to capture efficiency opportunities that can be lost if projects are not 100 percent in compliance with the applicable base or stretch code. As codes become increasingly stringent, the construction community is struggling to interpret requirements and to comply with codes. In addition, code enforcement officials may be challenged to fully enforce the energy use provisions of the code, where their focus is more on health and safety related aspects of the code. The gap in the support of energy codes and the research and advocacy efforts required for advancing appliance standards provides a unique opportunity for the PAs. The PAs have established programs that have a successful history of promoting, educating, and delivering energy efficient products. The PAs are in an advantageous position to support code compliance and code enhancement as they work closely with policy makers as well as with vendors, builders, and upstream manufacturers. The pathways and infrastructure that have already been developed over the years can be leveraged by the PAs to successfully deliver and complement existing energy codes with respect to training and education. Existing infrastructure can also be leveraged to provide the research and advocacy required to promote efficiency standards. The PAs, through codes and standards initiatives, will be the conduit to influence and recommend increases and improvements in existing code. Through their relationship with contractors and builders, the PAs will be able to support the implementation of those improvements.

Codes and standards efforts have been cost-effective in other states including California, where codes and standards account for approximately 20 percent of energy efficiency savings. While experience in other states is not necessarily directly applicable to Massachusetts, it serves as an indication that a codes and standards program might be effective in Massachusetts. Ongoing EM&V research, highlighted during the June 25 webinar, also supports this likelihood.

The Program Administrators are engaged in a thorough and organized process to develop codes and standards initiatives and have been working collaboratively with DOER and Board of

Building Regulations and Standards ("BBRS") on these efforts. Work completed and in progress includes:

- Collaborative PA efforts, both in the residential and C&I areas.
- Hiring of an expert consulting team responsible for codes and standards initiative development.
- Identification of stakeholders and experts (*e.g.*, DOER, BBRS, NEEP etc) and working in collaboration with them.
- Ongoing research to support development of this initiative and to support savings potential.

The potential paths to achieving savings through codes and standards efforts that the PAs are reviewing include:

- 1. <u>Compliance Support for Base and Stretch Code</u>: Within this initiative, the PAs will work with local builders, building enforcement officials and others to increase the number of buildings complying with the locally applicable energy code, generally either the version of the IECC adopted statewide, or the Stretch Code. Activities may include targeted trainings, outreach and technical support in the form of code ambassadors and circuit riders, compliance documentation tool development, and review support.
- 2. <u>Stretch Code Development Support</u>: The stretch code initiative will support the DOER's development of a stretch code that exceeds statewide minimum requirements and is adopted by local governments. A coordinated development approach by the PAs will provide technical support for the DOER's development of the stretch code to avoid wasted energy and costs from duplicated efforts, while also providing leverage for local governments to encourage adoption, and increase the likelihood of adoption and compliance.
- 3. <u>Appliance Standards Advocacy</u>: This initiative's objective would be to accelerate the development and adoption of selected new appliance standards as the target appliances and their advanced levels of efficiency start to become established as current good practice in the marketplace. PAs would provide support including the technical resources necessary for assessment of potential appliance standards and advocacy either at state or regional/federal level.
- 4. <u>Base Energy Code Advocacy</u>: The objective would be to accelerate the development and adoption of new energy code requirements as the target measures and their advanced levels of efficiency start to become established as current industry good practice.

The Program Administrators are in the process of assessing the anticipated benefits and costs associated with codes and standards efforts. As noted above, a detailed approach was shared with DOER on August 17, 2012. DOER is recommending consideration of a pilot approach and the PAs are evaluating whether any pilot-type approach is approapriate given the level of effort entailed. If projections support moving forward, and a full program is proposed, the PAs will seek to claim savings for codes and standards efficiencies directly attributable to their efforts. In order to ensure this result, the EMC is reviewing potential rigorous approaches for EM&V work specifically tailored to potential Massachusetts codes and standards efforts.

The Program Administrators will continue to keep the Council advised with respect to their ongoing codes and standards initiative development activities and the likelihood that a codes and standards proposal will be cost-effective in Massachusetts. The PAs expect to have a definitive decision with respect to 2013-2015 codes and standards initiative in early fall 2012. Because no decision has been reached at this time with respect to a codes and standards initiative, there are no costs or savings attributable to such an effort in this Plan.

### G. <u>Pilots & Hard-to-Measure Efforts</u>

1. <u>Pilots</u>

The Program Administrators will continue to explore new efforts during the 2013-2015 Plan to determine if a pilot would be a useful tool for studying a new effort. A key goal of any pilot is that pilots yield data that assist in determining if the approach explored in the pilot should be implemented on a larger, statewide scale, as a full program, or an element of a program.

2. <u>Hard-to-Measure Efforts</u>

## a. Residential Research and Development ("R&D")

In the continued efforts to explore new technologies and measures through the MTAC, as well as proactive research and development into areas of interest, the PAs propose a consolidated R&D effort to (a) support the work of the MTAC, and (b) pursue technologies of interest in order to remain at the top of the "innovation curve".

From 2013-2015, the PAs have an interest in supporting the following as well as new technologies that may present themselves during the three-year cycle:

- Residential Lighting Controls Although many evaluations have affirmed the value of lighting controls in commercial settings (including multi-family), there is a national interest in assessing the level of savings in lighting controls. The National Electric Manufacturers Association ("NEMA") in association with the Consortium for Energy Efficiency ("CEE") has started to explore this work. This effort provides PAs the opportunity to test measures such as dimmers, occupancy sensors, and vacancy sensors in an effort to include this technology in the residential programs. This effort will also assist with compatibility issues of lighting controls with efficient lighting such as CFLs and LEDs.
- Clothes Dryers Residential "white goods" have historically provided consumers and PAs significant opportunities for energy savings. These savings are directly attributed to the technological advancements and testing procedures introduced into the appliance marketplace, such as refrigerators and clothes washers, over the last decade. Yet, during this same time period clothes dryer energy usage testing procedures remained inadequate and outdated. However, the Department of Energy has recently introduced new clothes dryer testing procedures affording the PAs a new opportunity to test the potential energy

savings in residential electric and gas clothes dryers. While the Energy Factor ("EF")<sup>25</sup> has been developed for different tier levels by technology (including heat pumps), the PAs would like to affirm the level of savings as well as applicability in the market in a limited number of homes before launching the Residential Consumer Products Initiative.

• Smart Thermostats – Home controls such as smart thermostats have recently been highlighted in the news and technology publications. Some of these home controls can be accessed through smart phones and other mobile devices, thus enabling end-users greater control of their major appliances and the potential of achieving energy savings while away from their home. While some efforts have taken place on specific products, there are new entrants into the market such as the "Nest" that have been lauded with great public interest. Determining criteria as well as testing multiple models may help the PAs to garner more savings while engaging with consumers at a new level.

### H. <u>Public Education and Marketing Activities</u>

The Program Administrators plan to focus on creating a culture of sustainability within the Commonwealth using public education and marketing as key tools in this effort. The focus will be to create powerful, engaging, and motivating education and marketing strategies that will increase awareness of the benefits of energy efficiency and drive increased participation in the available energy efficiency programs and services. Proposed public education and marketing strategies will take into account the unique motivational differences between residential and nonresidential customers.

The strategies and messages developed for statewide energy efficiency education, outreach and marketing will augment the efforts already in use and will attempt to complement and leverage program-specific marketing and individual PA efforts across the Commonwealth.

#### 1. Marketing Plan Overview

#### Introduction

In order to achieve the aggressive goals set forth in this Plan, the Program Administrators will continue to undertake a comprehensive energy efficiency public education and awareness outreach campaign. The core goals of the Program Administrators in any public education and promotion campaign include: reaching the maximum level of residential and business customers possible; providing messages that are not overly technical and that clearly describe the benefits of energy efficiency; exploring targeted marketing to unique or specific communities throughout the state (including communities where English is not the primary language); utilizing diverse media (*e.g.*, internet, bill inserts, television, radio, billboards, public transit) to disseminate consistent and clear messages; and ensuring that the various strategies work together to ultimately achieve deeper and broader savings.

The key elements of the Program Administrators' marketing plan for 2013 -2015 are set forth below. As part of this discussion, the Program Administrators also note efforts that they

25

Energy Factor is a measure of the overall energy efficiency of an appliance or equipment.

undertook during 2010-2012. It is worthwhile to remember that as the first plan kicked off there was no statewide PA brand or integrated PA statewide website in existence. Reviewing the marketing activities for 2010-2012 illustrates how rapidly the marketing of energy efficiency programs has expanded in a short time and provides a basis for comparison and possible improvement by understanding what marketing efforts have worked well.

The ultimate goal of these educational, community outreach, and marketing efforts is to develop a broad system of communication with Massachusetts citizens and businesses and deliver comprehensive energy efficiency programs. Through an array of effective messages and valuable information resources, the Program Administrators commit to engaging with a large portion of the population to assist in delivering value to residential and business customers and to assist in obtaining the aggressive energy efficiency goals set forth in this Plan.

### Mass Save®

In 2010, the PAs joined together to bring energy efficiency programs to the Commonwealth through a statewide PA brand. As sponsors of the Mass Save<sup>®</sup> service mark, the intent of the PAs was to complement their individual PA brands when communicating with residential and C&I customers about energy efficiency programs.

The Program Administrators are the owners of the Mass Save<sup>®</sup> word service mark. The purpose of a trademark or service mark is to identify goods and services as originating from a single source. Trademarks, in effect, represent the goodwill that a business has built up through its history of offering quality goods and services. A word mark is the most common form of trademark and simply consists of a word or group of words. The Program Administrators have rights to the word mark Mass Save, having obtained federal registration of it on August 29, 2006.

In addition, the PAs developed and registered a design mark. A design mark consists of a pictorial or geometric representation that is used to identify goods or services. It can also be combined with words or phrases. In the PAs' design mark, the words "Mass Save" appear under an image of buildings with the sun in the background. The PAs obtained two separate federal trademark registrations for the new design in 2011. One registration was obtained for the design mark with a tagline "Savings though Energy Efficiency." The other registration was for the design mark without this tagline. For examples of these marks, please refer to the cover page of this Plan.

Under trademark law, the PAs must monitor and control the use of their marks in order to maintain them and to prevent inferior energy efficiency services from diminishing them. Throughout the three-year period of the initial plan, the PAs' have overseen significant monitoring efforts with respect to the Mass Save mark to identify unauthorized uses of the service mark. Legal measures have been successful to stop such unauthorized uses and thus the integrity of the mark has been protected.

### Highlights from 2010-2012

During the initial three-year plan, the PAs made great strides forward in statewide marketing and consistency. In 2010, the PAs joined together to market energy efficiency services on a statewide basis through use of the Mass Save service and design marks. Since 2010, the PAs have been educating and communicating with their customers as to: (1) who and what Mass Save is; and (2) what it means for the customer.

In addition, a single website was created as a central repository to educate customers and provide access to energy efficiency program information and participation. The launch of this statewide website devoted to the PAs' energy efficiency efforts is almost easily taken for granted now, but it was a major and unprecedented undertaking and satisfied a core Council priority. The existence and operation of this website demonstrates the commitment of the PAs to working together for the benefit of customers throughout the Commonwealth. A marketing contractor was also hired to prepare communications through creative material development, media planning and buying as well as execution, to educate customers about energy efficiency and to help the PAs successfully convey who and what Mass Save is.

- The Statewide Marketing Working Group, which is discussed in Section III.A.4.b above, leveraged the information learned from independent research to create effective communications for the launch of the first Mass Save campaign.
- The communications plan included Red Sox Radio-WEEI and HGTV Green Home in Plymouth in addition to various statewide media outlets. The WEEI Mass Savers contest was launched with winners selected based on how they implemented energy saving measures in their home. A separate web portal was also developed in support of the Mass Savers contest through WEEI.
- The Mass Savers contest was also extended to the business community with each PA selecting customers who achieved energy savings. These businesses were honored at an awards event at Fenway Park. These case studies were later showcases of PA efforts.
- Public Relations included: Mass Saver stories, which were circulated through various local papers, and community outreach at a number of local events throughout Massachusetts.
- The 2010 Campaign was a 2011 AESP Winner for Outstanding Marketing and Communications.
- C&I Sector Sheets were created and posted on MassSave.com following the identification of some key target markets.
- C&I Case Studies were created and posted on MassSave.com showing true collaboration among the PAs, in that no matter which PA generated the case study, all PAs brands were included in the piece.
- C&I advertising was added to the marketing mix featuring selected customer testimonials from the 2011 Mass Savers Awards.
- E-Source Award Winner for C&I advertising.
- Multi-language communications were in the market for the first time under this initiative in Portuguese.

- Social Media efforts were implemented for both sectors including: a dedicated LinkedIn page targeted at businesses and a Facebook page.
- Google paid search to refine key words in communications.
- Online campaign activities included paid search and online banner advertising.
- Creative for Residential and C&I had a consistent look, feel and messaging to optimize the PAs' exposure and media dollars in the market.
- Through the EM&V team, and with councilors, the PAs executed a Pre-Campaign Awareness study in January/February/March with a post campaign study scheduled for August when the campaign concludes so the PAs can benchmark and evaluate the effectiveness of their messaging and media planning. Initial findings show that the PAs are beginning to have an impact and it suggests that consistent use of the PA and Mass Save marks add clarity to the customers' understanding of the Mass Save mark. In the Statewide Marketing Campaign, the PAs and Mass Save marks consistently appear together throughout the Commonwealth regardless of service territory. This EM&V effort demonstrates the PAs' commitment to using EM&V as a tool at appropriate intervals and with independent expert assistance to hone and enhance marketing efforts.
- MassSave.com has been refreshed to include elements from the advertising campaign to provide consistent messaging for the customer and to increase the positive experience customers will have when entering the website. The Appreciative Inquiry Summit content is posted and will be updated periodically and new case studies will continue to be added. The PAs plan to re-energize the C&I portion of the website this year and will address other enhancements after a Request For Proposal (" RFP") is completed.
- Mass Save Style Guidelines were created and executed in an effort to create consistency and control of the marks' uses in the market, to support our objective to educate customers about who and what Mass Save is and to protect against unauthorized/deceptive use of the PAs' intellectual property and brands.

For additional marketing information, see Appendix I, including a Campaign Calendar and creative material.

### EM&V Results from Massachusetts Umbrella Marketing Evaluation Report (June 19, 2012)

In developing their marketing campaign for the 2013-2105 energy efficiency investment plan, the PAs will take into consideration the results of Massachusetts Umbrella Marketing Evaluation Report conducted by Opinion Dynamics Corporation. In this report, Opinion Dynamics Corporation presents findings from its evaluation team's 2011 evaluation activities, which were designed to establish baseline Mass Save campaign awareness in advance of the 2012 marketing campaign. <u>Umbrella Marketing Report</u> at 8. Opinion Dynamics reports that "[t]he ultimate goal of the Massachusetts Umbrella Marketing Campaign is to raise customer awareness of energy efficiency programs and energy saving opportunities so that they install energy efficient equipment through PA programs and/or change behaviors." <u>Id.</u> Opinion Dynamics explains that "the specific goals of this program are (1) to educate audiences about the need for and benefits of energy efficiency, (2) to increase awareness of Mass Save, and (3) to drive Massachusetts residents to participate in sponsored energy efficiency programs." <u>Id.</u>

Opinion Dynamics observes that "[t]his program does not have explicit energy saving goals." <u>Id.</u> Opinion Dynamics reports that the "campaign is designed and implemented by a team of stakeholders including representatives from each of the PAs," and that DOER has served in an advisory role since 2010, with the PAs keeping DOER informed of Mass Save statewide marketing activities. <u>Id.</u>

Based on its research, Opinion Dynamics established several baselines, including:

- Over one-third (39%) of residential customers have seen or heard the term Mass Save.
- Awareness of general utility and energy efficiency service provider programs was significantly higher than awareness of Mass Save among the residential population (74% vs. 39%).
- Both residential and commercial customers aware of Mass Save overwhelmingly think of it as a utility or energy efficiency service provider effort (52% among residential and 53% among commercial).
- More than half of residential customers who are aware of Mass Save think of it as a PA effort.
- Residential customers primarily think of Mass Save as a resource for energy efficiency information (46%), or associate it with rebates for equipment (20%).
- Overall, commercial customers had a lower level of Mass Save awareness.
- Those commercial customers who were aware of Mass Save were also more likely to know about the MassSave.com website. A similar percentage of commercial and residential customers are aware of the website (17%).

See <u>Umbrella Marketing Report</u> at 5-7, 16, Appendix D.

### Marketing for 2013-2015

The key themes for the Statewide Marketing efforts for the 2013-2015 planning cycle are as follows:

- Statewide Marketing's role is to define who and what Mass Save is and what it means to the customer.
- Statewide Marketing will take a strategic approach to message and graphically tie in the PA Brand Logos with the Mass Save mark to create a strong association and clarity of message.
- Statewide Marketing will utilize the segmentation work identified by the RMC and C&IMC so we can better an more consistently target customers from a program and statewide awareness level.

#### 2013-2015 Planning:

After selecting an advertising agency for the next two years, the PAs will undergo a complete review of how they intend to meet their objectives, which include:

- Educate customers as to who/what Mass Save is and what it means for them.
- Create awareness and understanding of Mass Save as a trusted statewide resource for all customers' energy efficiency needs.
- Educate customers about the opportunities to save energy and motivate them to take action.

For 2013-2015, the PAs expect the following:

- An RFP was issued in July for 2013-2015, which was driven by the Statewide Sub-Committee and executed by one PA on behalf of the team. A document outlining the PAs' needs/requirements, agency list and schedule was developed and approved by the team, with the evaluation kick-off slated for August. Interviews of RFP finalists are scheduled for October 2012. The goal is to hire an advertising agency that can manage all aspects of the communications plans.
- Key deliverable date: lead agency hired in Q4 2012.
- The Statewide Marketing Committee will continue to meet monthly and will continue to keep DOER informed of developments and continue informal discussions concerning the PAs' statewide marketing efforts.
- The PAs' communications strategy by sector will be more diverse and targeted and yield an improvement in awareness.
- From a market research perspective, the PAs will work with the EM&V team to do a pre/post campaign study. Through the PAs' advertising agency, they will implement copy testing for all advertising materials before going into market to ensure that their messaging is meaningful to the target and that the channels the PAs elect to use are appropriate. There are applicable EM&V studies underway. The Phase II Umbrella Marketing study, which was conducted in 2012, will be included in the 2011 Annual Report. A follow-up study, which will include post-campaign analysis, is planned for 2012. For additional discussion see Section I.G.3.
- Mass Save Style Guidelines will be re-evaluated by the PAs with the agency to determine their effectiveness and usability and will be re-issued following this refinement.
- MassSave.com will be evaluated for content and usability and improvements made and a team established to maintain its integrity.
- The PAs will continue to feature all the PAs' brands in conjunction with the Mass Save marks per the findings from the Umbrella study and consistent with their goal to convey who and what Mass Save is.
- The PAs will continue to track their campaign effectiveness in terms of driving customers to the website and refreshing content.

#### Maintenance of Complementary Individual Efforts

While working diligently on the statewide public education efforts, the Program Administrators will also continue to maintain customer awareness, satisfaction, and participation goals and accordingly the Program Administrators will also continue outreach efforts utilizing customer representatives and account executives (who enjoy one-on-one/person-to –person relationships that are especially important in the C&I sector) and company-specific efforts that complement and are consistent with statewide efforts and the findings of the 2012 Umbrella Marketing Report.

#### 2. <u>Community Engagement</u>

Over the course of the 2010-2012 Three-Year Plan, the Program Administrators worked on a variety of community-based outreach and marketing initiatives throughout the Commonwealth. These efforts were primarily driven by local community advocates and leaders from various communities, in collaboration with PAs, who provided project management and technical support. While the overall results and successes of these outreach activities varied, it became evident that community engagement is an important component to enhancing the PAs' ability to achieve greater program participation and energy savings. Additionally, community engagement may help the PAs reach hard-to-reach and hard-to-serve customers, as well as additional multi-family customers. The PAs express their appreciation of the efforts of their dedicated colleagues in community engagement initiatives and of their commitment to working together to find the best ways to serve harder to serve constituencies.

The PAs also recognized over the last three years there is no "one size fits all" outreach model, but rather there is a need to employ a variety of creative engagement mechanisms. Some examples of these include:

- development of customized engagement plans with consideration of actual demographic and sector mixes unique to that particular community/municipality
- inclusion of performance based savings goals
- more holistic approaches that include city or town governing officials being the voice and driver for municipal buildings, local business, and residential participation
- engaging community-based organizations committed to aiding in the delivery of energy efficiency services in what might be considered traditionally harder to serve and/or ethnically diverse neighborhoods
- continued focus on addressing barriers to participation that have been identified by community-based organizations
- multi-lingual outreach strategies

While there are still many details and challenges that lie ahead in rolling out specific engagement plans over the course of the next three years, the PAs are committed to the evolution of community-based engagement activities as an integrated component of our overall marketing and outreach strategies.

Successful community-based engagement is based on development of key strategies to address the specific needs and goals of a particular community and/or community outreach group. Ideally, these strategies should include an outreach model whereby all sectors of the community are included and a holistic "A to Z" approach is taken. An "A to Z" approach encompasses the entire city or town whereby partnerships are established with various governing officials and community groups to promote broad-based participation including local businesses, municipal buildings, and residential consumers. Examples of this approach include:

- Establishing energy saving goals and priorities specifically tailored for an individual community that includes measurable and achievable results.
- Partnering with community-based organizations to develop effective outreach and program delivery strategies that incorporate a performance-based incentive mechanism.
- Using existing PA educational and schools programs to support community messaging to parents, local businesses, and city/town officials.
- Partnering with local officials to identify/target high-use municipal buildings and schools for energy efficiency upgrades as well as to showcase completed projects.
- Partnering with local businesses, equipment suppliers, and industry related contractors to promote program participation and energy savings opportunities including use of local workforce when and where appropriate.
- Partnering with local city/town media outlets as a vehicle for messaging and maintaining community relations.

However, the PAs recognize that while engaging the entire community would be ideal, there are other opportunities to engage at a smaller scale based on the particular needs of a local municipality. This may involve working with local community outreach advocates to target specific areas of opportunity. Examples of this include demographically based efforts related to the following characteristics: known hard to serve customers, ethnically diverse neighborhoods that may be at a disadvantage for participation due to housing stock, predisposition to having pre-weatherization barriers, income constrained customers, and renter status. Recent partnerships with organizations such as the Green Justice Coalition, the City of Boston aka Renew Boston, Chelsea Collaborative, Chinese Progressive Association, and the Marion Institute & P.O.W.E.R of New Bedford proved to be an effective means of engaging ethnically diverse populations.

Community-based pilots developed during the last three-year plan provided valuable lessons and were instrumental in profiling outreach challenges and barriers to participation that exist in certain communities. Over the course of the next three years, the PAs plan to continue working closely with community organizations and advocates to enhance outreach experiences as a means to increase program participation levels. These efforts will include developing creative solutions to aid in minimizing known barriers. Some examples of these may include but are not limited to pre-weatherization incentives, equity based incentive structures, non-owner occupied multi-unit building incentives, and measure packaging incentives to promote deeper savings.

While the PAs acknowledge there are varying sizes and scopes for community-based engagement efforts, there is also acknowledgement that there are basic core components necessary to be effective and successful for any community outreach endeavor. The following is an outline of these core components.

- Partnerships establishing partnerships with key community-based organizations, advocates, and municipal officials is one of the most important components to any community engagement effort. Though there were many lessons learned with previous community pilots, one thing that did stand out was without strong partnerships there cannot be successful community-based campaigns. The "boots on the ground" approach by community advocates is essential to building the necessary relationships within a community to encourage and support program participation.
- Market Segmentation although not widely used for marketing and outreach efforts during the last three-year plan, market segmentation will be a critical component for future marketing and outreach efforts. Identifying and defining customer segments provides significant opportunities to target consumers/communities based on key analytical and demographic data. Once defined, market segmentation can be used as both a marketing and outreach tool to help identify and target based on certain criteria, such as traditionally hard-to-serve/diverse neighborhoods, housing type, property/ownership type, and energy use.
- Participation Barriers one of the key lessons from previous community-based pilots was that, while there are common barriers across all sectors and market segments, there tends to be a greater concentration of barriers in urban areas. Some examples of these barriers include:
  - housing stock pre-weatherization based barriers
  - o income based
  - o language
  - o renter/landlord

Over the course of the next three years, the PAs plan to develop and implement key strategies to help minimize these barriers with a common goal of increasing program participation and achieving greater energy savings for our consumers.

• Performance-Based Goal Setting - is also an important component of future organized community-based outreach efforts. It is common practice to gauge the success of any marketing or outreach campaign based on actual participation rates and attributed energy savings. Therefore, setting priorities and savings/measure goals for these community-based efforts is one of the best ways to achieve and measure overall success. The PAs plan to develop and implement a performance-based goal structure as a driver for successful community-based outreach efforts.

In summary, the PAs consider community engagement an integral component of our various program delivery models over the course of the next three years. The PAs recognize the value that community-based outreach plays in driving program participation and helping our consumers achieve deeper savings. The PAs also recognize, as noted, there is no "one size that fits all" community engagement model. However, despite differences in size and scope the PAs are committed to working with various community organizations and partners over the course of the next three years to further these marketing and outreach endeavors. Ultimately, the success of these community-based activities will be measured on delivered energy savings. Thus the PAs believe incorporating a performance-based incentive mechanism is one of the best ways to achieve and measure success.

#### 3. <u>Schools/Education Program</u>

Although residential education efforts have varied by Program Administrators over the years, the PAs believe that a more collaborative approach on education would enhance all of our efforts in increasing consumer awareness of the importance of energy efficiency as the next Three-Year Plan is implemented. The key objective of the Residential Education initiative will be to offer an array of school-aged education programs and enhanced consumer education.

Efforts for consumer education will focus on educating customers on the benefits of investing in energy efficiency products and services and the multitude of energy efficiency initiatives available to them. The PAs plan to work with DOER, educational institutions, the statewide marketing working group, and PA marketing departments to develop educational and promotional strategies. Efforts for school-aged education will initially focus on expansion of existing PA, and in many cases, award winning school programs. As PAs have the opportunity to review the recommendations from the Appreciative Inquiry Summit, those recommendations will help shape the residential education initiative.

A literature review of K-12 and post-secondary energy efficiency education programs was performed during July 2012 to identify education programs where energy savings impacts have been assessed. The goal of the literature review is to provide an understanding of energy savings that can be realized from education programs. The PAs plan to include any results of the literature review (if applicable) in the October 31<sup>st</sup> filing.

#### Strategies

While some of the PAs have established educational initiatives, the following provides examples where the PAs may collaborate in delivering educational outreach strategies including, but not limited to:

- Sponsor energy efficiency related classroom presentations and activities to schools K-12.
- Direct educators and children to educational resources available online to help educate children about energy safety and conservation.
- Participate in the youth awards programs and sponsor science fairs and other elementary and secondary educational curriculum in collaboration with DOER, Massachusetts

Department of Education, and schools throughout the Commonwealth. These efforts could include teacher and community workshops such as the National Energy Education Development ("NEED") Project.

- Encourage school administrators and parent/teacher organizations to participate in available fundraising activities such as the "Change a Light, Change the World" fundraiser an educational program where students learn the benefits of efficient lighting and other technologies and are encouraged to sell these products as a way to raise funds for their school.
- Explore the development of programs for youth group summer camps promoting energy conservation and behavioral change
- Partner with community-based organizations to educate and promote energy efficiency through energy fairs, sponsorships, and community specific outreach.
- Participate in various external energy efficiency employee awareness events.
- Direct customers to on-line calculators and web tools to learn more about home energy usage and to offer energy saving recommendations including information on available initiative incentive offers.

### **Targeted Marketing**

The Program Administrators will work to develop energy efficiency marketing messages aimed at residential customers, educators, students, parent/teacher organizations and community groups. Proposed collateral will highlight the many benefits of investing in energy efficiency, savings that can be generated by individual efficiency measure upgrades, behavioral changes, and testimonials from past program participants. The PAs will employ a variety of media sources for messaging such as bill inserts, bill messages, customer newsletters, www.masssave.com, direct mail, employee and business partnerships, newspapers, social media outlets and educator workshops.

The Residential Education Initiative will also focus on developing curricula encouraging students to work within their communities on energy conservation issues. The PAs believe educating school-aged children about energy saving benefits is paramount in making today's students the responsible citizens of tomorrow.

### I. Evaluation, Monitoring & Verification

### 1. <u>Introduction</u>

This section proposes a framework for evaluation and monitoring for the three-year plan period, 2013-2015. The section begins by outlining the enhancements from the initial three-year plan and then discusses the EM&V regulatory framework and research areas, the PAs' valuation and monitoring strategies, and high-level evaluation budget levels. Finally, there is a discussion of the Program Administrators' specific evaluation and monitoring priorities and activities planned for each research area.

#### 2. <u>EM&V Enhancements</u>

For the 2013-2015 Plans, the Program Administrators and the Council's Consultants have identified several enhancements to the current EM&V framework. These enhancements are intended to improve the framework and make evaluation efforts more streamlined and transparent with the goal of improving the precision and usefulness of the studies.

The Program Administrators and the Council's Consultants agree that these enhancements to the evaluation framework will help streamline the EM&V process and increase administrative efficiencies, while also creating added flexibility to better address stakeholder research priorities and resource constraints in a timely manner. The specific enhancements proposed include:

- Evaluation Management Committee: In 2012, the Program Administrators and the Council's Consultants created an Evaluation Management Committee ("EMC") similar to the C&I and Residential Management Committees. The EMC serves as a steering committee for statewide evaluation issues, providing guidance and direction to each of the evaluation research areas. The EMC will also help plan, prioritize and delineate the research studies to be undertaken over the three-year plan period. For additional information on the EMC, see Section III.A.4.b.
- **Research Areas**: The PAs, Council Consultants and the EMC worked collaboratively to determine that the range of evaluation activities for 2013-2105 should be divided into three statewide research areas as follows: (1) Residential; (2) Commercial & Industrial ("C&I"); and (3) Special and Cross Cutting. This change collapses the current six research areas into three broader categories. The research areas will continue to be organized primarily by target markets, which will help to maximize the statewide effectiveness of EM&V while at the same time presenting minimal overlap among research areas.
- **Contracting**: The Program Administrators propose that the contracts in any research area may be awarded to one or more evaluation contractor, depending on the needs of the Program Administrators and the expertise and qualifications of the evaluation contractors available. This structure will maintain both a continuity of evaluation contractor presence in each research area, where appropriate, while still fostering creativity and competition among evaluation contractors.
  - 3. <u>EM&V Resolution</u>

On September 8, 2009, the Council approved its EM&V Resolution, which is quoted in full below:

The Energy Efficiency Advisory Council recognizes that the deployment of the energy efficiency programs by the electric and gas Program Administrators ("PAs"), in support of the mandates of the Green Communities Act, is expected to produce energy savings and related benefits to the Commonwealth that involve the expenditures of unprecedented levels of customer and public monies. It is therefore critical that the programs be evaluated, measured, and verified in a way

that provides confidence to the public at large that the savings are real and in a way that enables the Program Administrators to report those savings to the Department of Public Utilities with full confidence. There is a need to ensure both the reality and the perception of the independence and objectivity of EM&V activities, as well as the need to help ensure consistency, timeliness, and credibility of the results.

The Council also recognizes that the evolution of more uniform statewide programs necessarily leads to greater use of statewide evaluation studies as well as other organizing principles.

Accordingly, the Council adopts the following principles and policies -- divided into the topics of policy /authority and implementation -- regarding the evaluation, measurement, and verification of energy efficiency programs:

# POLICY/AUTHORITY

## **Decision Making:**

- The EEAC will assume an oversight role over the EM&V activities of the Program Administrators to ensure the objectivity and independence of those activities, and the perception of such, and to help ensure consistency, timeliness, and credibility. While PAs and EEAC Consultants (acting on behalf of the EEAC) will continue to work diligently to reach a consensus on evaluation issues, where there are areas of difference that may arise that cannot be resolved through consensus during the on-going interactive process between the EEAC Consultant and the PA evaluation staff, authority for decision-making will reside with the EEAC or its Designee.
- Appeals: To enable the Program Administrators to fulfill their responsibility to report program savings to the DPU with full confidence, an appeals process shall be established, through which the PAs may bring decisions made by the Council or its Designee for review and resolution. This process will be implemented through the formation of a standing evaluation committee ("Standing Committee") of the Council, whose responsibility in this area will be to hear the matter under dispute and rule so that the study may proceed in a timely way. In general, it is expected that this review process will be completed within 72 hours once an issue is elevated to the Standing Committee.<sup>26</sup>
- **Resolution of Disputes:** This Standing Committee will consist of three voting members of the Council, including DOER. Consistent with general Council proceedings, the Standing Committee will include and consult with, in both deliberations and decision-making, a representative of both the PAs and the

<sup>&</sup>lt;sup>26</sup> The establishment of this process is still an open action item. A proposal for a Standing Committee was an agenda item discussed at the Council's March 13, 2012 meeting. To date, however, there has been no need for an appeals process as any disputes have been amicably resolved.

EEAC consultant team, neither of whom shall have a vote in the standing committee. The Committee will review the issues related to the disputed matter, hear from the PA evaluation staff and EEAC Evaluation Consultant (the "principals"), and make a determination on the outcome of the matter. The decision will be recorded, along with a description of the applicable issues. The participants in the appeal will sign the record of the decision, indicating their acceptance of, the representation of the issues and of the decision. In exceptional cases, where the PAs perceive there to be significant risk to their ability to manage the energy efficiency programs in the near term, the PAs will note their disagreement with the decision of the Standing Committee on the record of the decision and reserve the right to immediately petition the DPU on the Standing Committee's decision. The PAs shall be able to submit any such documents to the DPU in conjunction with the filing of the Energy Efficiency Plans and Annual Reports. The DPU will be able to review the record of this decision in its review of Plans and Annual Reports.

### **IMPLEMENTATION**

- A. Statewide Focus: Impact evaluations, and other studies, should be performed at a statewide rather than an individual Program Administrator level to the maximum extent possible, while enabling to the extent necessary results at the Program Administrator level. It is recognized that circumstances could occur where a service territory specific or non-statewide evaluation or study would be appropriate. Such EM&V activities should only be undertaken following an assessment of the need and value of a non-statewide study and agreement between the PA evaluation staff and EEAC Evaluation Consultant.
- **B. Research Areas:** The range of evaluation activities should be divided into 5 to 7 semi-permanent statewide research areas, each oriented primarily to specific target markets (e.g., residential retrofit, large C&I), each with a long-term research and contract manager from the PAs, an independent evaluation contractor to conduct the studies under a long-term contract, and the EEAC Evaluation Consultant. The PAs and the EEAC Evaluation Consultant shall jointly prepare a statewide research management plan to carry this out. The EEAC Evaluation Consultant shall have the opportunity to comment on the proposed assignments of the PA research area managers. The EEAC will have the authority to remove assigned research area managers if they do not perform effectively in accordance with pre-established objective standards for research area managers. Those standards will be developed jointly by the EEAC Consultant and the PAs.
- **C. Evaluation Planning:** The research area managers and EEAC Evaluation Consultant will jointly prepare a proposed statewide evaluation plan and illustrative budget and submit it to the EEAC for approval.<sup>27</sup> We expect that

<sup>&</sup>lt;sup>27</sup> The DPU has the ultimate authority to review and approve each PA's energy efficiency plan, including its evaluation plan and budget.

this plan will be reviewed and updated annually. Consideration will be given to regional EM&V activities and FCM requirements, and will be responsive to DPU directives about EM&V in the development of the evaluation plan.

- **D.** Coordination of Studies: All studies<sup>28</sup> in which Massachusetts PAs participate should be included in the statewide evaluation plan for the purposes of coordination of evaluation and promotion of consistent methods, and conducted by the research area independent evaluation contractors. Some studies, however, may be excluded from the statewide research area contracts. The EEAC Consultant and PAs will develop guidelines for assessing which studies may be excluded from the statewide research contracts and will apply them as necessary to identify mutually agreed upon studies that will be conducted outside of the statewide evaluation contracts. Research area managers, the PAs, and the EEAC Consultant should make every effort over time to determine if these studies may be included in research area contracts. Under the circumstances where a study is not included in a research area contract, the appropriate research area manager shall manage the study and represent Massachusetts statewide evaluation interests in the execution of the The EEAC Evaluation Consultant may participate in regional study. evaluation projects directly, upon the direction of the EEAC.
- **E. Integration:** Electric and gas evaluation efforts should be fully integrated to the maximum extent possible. Each of the statewide research areas should cover both electric and gas evaluation efforts.
- **F. Contracting:** The Program Administrators will be the main mechanism for contracting with the independent evaluation contractors.
- **G. Implementation:** As is current practice, statewide evaluation studies will be coordinated by staff from Program Administrators, with a lead from one of them (the "Study Manager"), and an EEAC Evaluation Consultant. This will enable Program Administrators and the EEAC to collaboratively provide their expertise in the planning, scoping, management, review of methods and draft protocols, and review, acceptance, and application of results of the individual studies. In many cases the Study Manager and the statewide research area manager will be the same individual. The Study Manager shall manage study efforts so that the approved evaluation study budgets are not exceeded.<sup>29</sup> The EEAC Evaluation Consultant should have the authority to recommend to the EEAC removal of the assigned Study Manager if they do not perform effectively in accordance with pre-established objective standards for Study

<sup>&</sup>lt;sup>28</sup> Some Massachusetts PAs are multi-jurisdiction utilities and may propose expanding some Massachusetts studies to include those other jurisdictions, where appropriate. If mutually agreed-to by the research area manager and the Council Consultant, these cross-jurisdictional efforts will proceed.

<sup>&</sup>lt;sup>29</sup> At times, the scope of an evaluation study is modified for good reasons. The Study Manager and the EEAC Consultant agree to review proposed changes in scope with the Standing Committee when the change in scope is likely to lead to an increase in study cost of more than 10% or to adversely affect the study timeline.

Managers. Those standards will be developed jointly by the EEAC Consultant and the PAs.

• **H. Communication and Documentation**: The Study Manager will communicate regularly with the EEAC Evaluation Consultant about issues related to study execution. The Study Manager will document decisions made in the course of a study, for potential review by the EEAC, DOER, the DPU, and/or any other party.

We expect and encourage the PAs to perform the evaluation roles assigned to them in this framework in an effective and timely way.

We recognize that there are details that remain to be worked out under this framework and that the framework may evolve over time. We encourage the EEAC Consultant and PAs to continue discussions on these topics to establish an effective process that leads to high quality and useful evaluation results, mindful of the need to maintain public confidence in the overall conduct of these programs. The process, roles and responsibilities should be reviewed and modified, as necessary, after twelve months first, and bi-annually thereafter.

#### 4. Descriptions of Research Areas

Consistent with the EM&V Resolution and experience over the last two plus years implementing the initial three-year plan, the Program Administrators, Council's Consultants and EMC worked collaboratively to develop and refine three market research areas. These research areas are organized primarily by target markets, which design is intended to help maximize the statewide effectiveness of EM&V, while presenting minimal overlap among areas. The research areas identified are as follows:

### a) Residential

Originally, this research area consisted of three separate categories: Residential Retrofit and Low Income, Residential Retail Products, and Residential New Construction Residential Retrofit and Low Income. This category still includes these issues, but as a single overarching residential research area. As currently defined, the residential research area would include residential cooling and heating equipment, residential heating and water heating, residential and low income retrofit 1-4 (Mass Save) including weatherization, and residential and low-income retrofit (and new construction) multi-family programs; residential lighting and appliance programs; and residential and low income new construction and major renovations programs.

### b) **C&I**

This category previously consisted of two separate categories: Non-Residential Large Retrofit and New Construction and Non-Residential Small Retrofit. This category still includes these issues, but as a single overarching C&I research area. As currently defined, the C&I research area would include C&I small retrofit, direct install initiatives, future programs that may

target small non-residential customers, C&I new construction (small and large) and major renovations, as well as large C&I retrofit programs and initiatives.

### c) Special and Cross-Sector Studies

This research area reflects the fact that not all studies will fall into the two market categories above, and some studies may be cross-sector in nature. Some types of studies in this research area could include: cross-sector free ridership and spillover studies, non-energy benefits, behavioral programs, community-based pilots, and marketing, public education, and outreach activities.

#### 5. <u>Transition to Statewide Plan</u>

The Program Administrators overcame many obstacles during the last three-year plan to transition from individual evaluation efforts to the current statewide approach.

Although some research was already being evaluated on a statewide basis, most was not and some had never before been conducted. The PAs successfully implemented an evaluation plan to transition to a statewide framework and build the platform for the robust evaluation framework that exists today in Massachusetts. In making this transition, the PAs overcame challenges related to (a) conducting the necessary studies to evaluate the 2009 calendar year programs; (b) working with individual Program Administrators' procurement departments to adjust to the new framework that required large multi-year umbrella RFPs covering all studies in a given research area on a much larger dollar scale then employed before (e.g., some RFPs may involve \$5M-\$10M of work over a three year period); (c) increased coordination between Program Administrators; (d) coordinating the old and new evaluation efforts; (e) differences in program tracking systems; (f) long-standing differences in evaluation methodologies and approach; and (g) hiring additional staff to manage the increased focus on EM&V. Some challenges still remain, but experience has informed the PAs about how to better coordinate planned studies with those being conducted by Program Administrators in other states, as well as studies being performed regionally under the NEEP EM&V Forum, and thus avoid unnecessarily duplicating studies.

### 6. <u>Evaluation Budgets</u>

By agreement with the Council's Consultants, the Program Administrators will allocate four percent of total program budgets for evaluation and market research in each year of the three-year plan.<sup>30</sup> The evaluation and market research budget was based on several factors, including historical evaluation costs and an expected higher cost of evaluation activities for codes and standards initiatives and the quantification of market effects. Although historical evaluation costs may have been less than evaluation budgets for some programs, the natural lag of evaluation costs needs to be taken into account when developing the evaluation budget for the

<sup>&</sup>lt;sup>30</sup> Four percent is a planning assumption, not a specific budget. Depending upon research needs, actual EM&V costs would be lower or higher than this figure, or than the budget figures shown in the budget tables elsewhere in this plan. The four percent planning assumption applies to both electric and gas.

three-year plan. Since evaluation activities typically occur after program implementation activities, evaluation costs can lag up to a year.

# 7. <u>Types of Evaluation Functions</u>

EM&V refers to the systematic collection and analysis of information to document the impacts of energy efficiency programs and improve the effectiveness of these programs. EM&V includes the following types of studies:

- *Measurement and Verification* refers to the measurement of gross savings achieved in individual buildings.
- *Impact Evaluation* refers to the measurement of net or gross savings achieved within overall program populations.
- *Market Evaluation* refers to the measurement of the effects that programs have on the structure and functioning of their target markets.
- *Process Evaluation* refers to the systematic assessment of programs for the purpose of documenting their operations and developing recommendations to improve their effectiveness.
- *Market Characterization or Assessment* refers to the systematic assessment of energy efficiency markets for the purpose of improving the effectiveness of programs targeting those markets.
- *Evaluation of Pilots* refers to EM&V activities intended to assess the effectiveness of pilot programs, determine their potential for full-scale implementation, and develop recommendations for any changes in program approach. Under the new framework, evaluation of pilots will occur under the research area most closely related to the market being targeted.

### 8. <u>Specific Evaluation and Monitoring Activities for 2013-2015</u>

In consultation with the Consultants and the EMC, the Program Administrators will explore a wide range of topics over the next planning phase to address the EM&V needs of all stakeholders as well as any policy and planning initiatives of the Commonwealth that will require EM&V support. To that end, the Program Administrators have committed to evaluating the following specific projects over the course of the Three-Year Plan:

- Codes and Standards: It is the intent of the Program Administrators to support the proposed Residential and Commercial & Industrial Codes & Standards initiatives with appropriate, timely evaluation. The Program Administrators recently submitted a proposal for a Savings Attribution Methodology to the DOER. Codes & Standards evaluation plans will be developed after program planning is complete.
- **Behavioral & Outreach Initiatives**: The Program Administrators will continue to support behavioral and outreach initiatives, assessing the program effects on both electric and gas customers.

- **Quantification of Market Effects**: Subject to the Department's direction in D.P.U. 11-120, the Program Administrators propose to undertake studies to quantify market effects and naturally occurring energy efficiency,<sup>31</sup> as well as identifying baseline and program-induced market changes.
- The first round of approximately 45 statewide EM&V studies was completed between 2010 and 2011. The second round of approximately 30 statewide EM&V studies has been completed and included in the 2011 Annual Report filed in August 2012. It is expected that the results of the second round of studies will inform the third round of EM&V studies, to take place between 2012 and 2013.

<sup>31</sup> 

As explained in the PAs' comments on net savings, which were filed jointly with other stakeholders, naturally occurring energy efficiency refers to customers who took action, but would have taken the action without an energy efficiency program. In-program naturally occurring energy efficiency corresponds to free ridership. <u>See</u> Joint Savings Comments, Exh. A, D.P.U. 11-120, Phase I (May 7, 2012).

In addition to the above statewide EM&V studies which were included in the 2011 Annual Report, a list of impact evaluation results that were finalized by July 13, 2012 but not included in the 2011 Annual Report follows.

Studies	Docket & Exhibit Approving Planned Evaluation Studies	Status
Residential Studies		
RNC Baseline Study/Code Compliance Assessment	Study is pending approval of the 2011 MTM, D.P.U. 10-140 through D.P.U. 10-150	File with the 2013- 2015 Plans
Home Energy Services: Contractor Charettes in Support of Lost Opportunity Metric	Study is pending approval of the 2012 MTM, D.P.U. 11-106 through D.P.U. 11-116	File with the 2013- 2015 Plans
Home Energy Services: Impact Evaluation	Study is pending approval of the 2011 MTM, D.P.U. 10-140 through D.P.U. 10-150	File with the 2013- 2015 Plans
Residential Lighting Onsite Saturation Study	Study is pending approval of the 2012 MTM, D.P.U. 11-106 through D.P.U. 11-116	File with the 2013- 2015 Plans
Lighting Sensitivity Analysis (EISA Baseline Study) 3YP Version	Study is pending approval of the 2012 MTM, D.P.U. 11-106 through D.P.U. 11-116	File with the 2013- 2015 Plans
Consumer Electronics Saturation Study	Study is planned but not yet submitted for approval	File with the 2013- 2015 Plans
Residential Pilot Studies		
Process and Impact Evaluation of the WI FI Thermostat Pilot	Study is pending approval of the 2012 MTM, D.P.U. 11-106 through D.P.U. 11-116	File with the 2013- 2015 Plans
Electronically Commutated Motor (ECM) Circulator Pump Pilot Program	Study is pending approval of the 2012 MTM, D.P.U. 11-106 through	File with the 2013- 2015 Plans

Studies	Docket & Exhibit Approving Planned	Status
	<b>Evaluation Studies</b>	
	D.P.U. 11-116	
Impact Evaluation of the 2011-2012 Boiler Reset Control Pilot Program	Study is planned but not yet submitted for approval	File with the 2013- 2015 Plans
Commercial & Industrial Studies	ioi appiovai	
Small C&I Lighting Controls Impact Study	Study is pending approval of the 2010 AR, D.P.U. 11-63 through D.P.U. 11-73 and D.P.U. 11-126	File with the 2013- 2015 Plans
Large C&I - New Construction Baseline Code Compliance Study	Study is pending approval of the 2011 MTM, D.P.U. 10-140 through D.P.U. 10-150	File with the 2013- 2015 Plans
Special & Cross-Cutting Studies		
Non-Energy Impacts 2011 - C&I	Study is pending approval of the 2011 MTM, D.P.U. 10-140 through D.P.U. 10-150	File with the 2013- 2015 Plans
Education Program Process (Literature Review)	Study is planned but not yet submitted for approval	File with the 2013- 2015 Plans
Residential Smart Energy Monitoring Pilot Impact Evaluation (CLC)	Study is pending approval of the 2011 MTM, D.P.U. 10-140 through D.P.U. 10-150	File with the 2013- 2015 Plans
Job Creation Study	Study is pending approval of the 2012 MTM, D.P.U. 11-106 through D.P.U. 11-116	File with the 2013- 2015 Plans

The Program Administrators are continuing to determine the proposed studies for the next three years. The below table includes only those studies that have already been planned, in addition these studies and schedules are tentative and subject to change based, among other things, on the results of in-progress evaluation studies. The current list of proposed studies is as follows:

Studies	Docket & Exhibit Approving Planned Evaluation Studies	Status
Residential Studies	· · · · · ·	
RNC Net Impact Study	Study is planned but not yet submitted for approval	Planned
RNC Incremental Cost Study	Study is planned but not yet submitted for approval	Planned
Net-to-Gross Study on Residential Cooling & Heating Equipment (Cool Smart)*	Study is pending approval of the 2010 AR, D.P.U. 11-63 through D.P.U. 11- 73 and D.P.U. 11-126	In Progress
NTG Study of the High Efficiency Heating Equipment (HEHE) program*	Study is pending approval of the 2012 MTM, D.P.U. 11-106 through D.P.U. 11-116	In Progress
Residential Lighting Consumer Survey Phase II	Study is pending approval of the 2010 AR, D.P.U. 11-63 through D.P.U. 11- 73 and D.P.U. 11-126	Planned
Residential Lighting Shelf Stocking Survey	Study is pending approval of the 2010 AR, D.P.U. 11-63 through D.P.U. 11- 73 and D.P.U. 11-126	Planned
Residential Lighting Supplier Interviews	Study is planned but not yet submitted for approval	In Progress
Consumer Electronics Potential Study	Study is pending approval of the 2012 MTM, D.P.U. 11-106 through D.P.U. 11-116	In Progress
Preweatherization Barrier Initiative Pilot	Study is planned but not yet submitted for approval	In Progress
Single Family Focused Potential Study	Study is planned but not yet submitted for approval	Planned
Programmable Thermostat Behavior Study	Study is planned but not yet submitted for	Planned

Studies	Docket & Exhibit Approving Planned Evaluation Studies	Status
	approval	
HES Realization Rate Calibration	Study is planned but not yet submitted for approval	Planned
Residential Lighting Operating Hours Study	Study is planned but not yet submitted for approval	Planned
Residential Pilot Studies		
2012 Lighting Controls Pilot	Study is planned but not yet submitted for approval	In Progress
Commercial & Industrial Studies		
Small C&I Billing Analysis	Study is pending approval of the 2011 MTM, D.P.U. 10-140 through D.P.U. 10-150	In Progress
Large C&I - Prescriptive Measure Impact Evaluation (VSDs)	Study is pending approval of the 2011 MTM, D.P.U. 10-140 through D.P.U. 10-150	In Progress
Large C&I - Potential Study to assess the mid-sized C&I customers	Study is pending approval of the 2012 MTM, D.P.U. 11-106 through D.P.U. 11-116	Detailed Planning Phase
Large C&I - 2011 CHP Impact Evaluation	Study is planned but not yet submitted for approval	In Progress
Large C&I - Custom Electric Impact Evaluation (Refrigeration, Motor, Other)	Study is planned but not yet submitted for approval	In Progress
Large C&I - 2011 Custom Gas Impact Evaluation	Study is planned but not yet submitted for approval	Detailed Planning Phase
Large C&I - 2011 Prescriptive Gas Impact Evaluation	Study is planned but not yet submitted for approval	Detailed Planning Phase
Large C&I - Upstream Lighting Impact & Process Evaluation	Study is planned but not yet submitted for approval	In Progress
Large C&I - C&I Customer Profile	Study is planned but not yet submitted for approval	Detailed Planning Phase
Large C&I - Existing Building Market Characterization	Study is planned but not yet submitted for approval	Planned

Studies	Docket & Exhibit	Status
	Approving Planned Evaluation Studies	
Large C&I - Lighting Controls Study	Study is planned but not yet submitted for approval	Detailed Planning Phase
Large C&I - Whole System Approach Assessment	Study is planned but not yet submitted for approval	Detailed Planning Phase
Large C&I - New Construction Market Characterization	Study is planned but not yet submitted for approval	Planned
Large C&I - Prescriptive Measure Impact Evaluation (Lighting)*	Study is pending approval of the 2011 MTM, D.P.U. 10-140 through D.P.U. 10-150	In Progress
Boiler Baseline Study	Study is planned but not yet submitted for approval	Detailed Planning Phase
Special & Cross-Cutting Studies		
Community-Based Initiative: Northampton/Pittsfield	Study is planned but not yet submitted for approval	In Progress
Umbrella Marketing Post-Campaign Study	Study is planned but not yet submitted for approval	In Progress
C&I Net to Gross (Gas)	Study is planned but not yet submitted for approval	Planned

### J. <u>Technical Reference Manual</u>

The Massachusetts Technical Reference Manual for Estimating Savings from Energy Efficiency Measures ("TRM") documents how the energy efficiency Program Administrators consistently, reliably, and transparently calculate savings resulting from the installation of prescriptive energy efficiency measures. The TRM provides methods, formulas, and default assumptions for estimating energy, peak demand, and other resource impacts from energy efficiency measures. The TRM, which did not exist until the PAs developed the initial three-year plan, is an excellent example of how the PAs work together, share data and best practices and work to develop common assumptions that reflect state-of the-art EM&V results.

Building on the important new practices developed in the 2010-2012 plans, the Program Administrators have developed a statewide Plan TRM, which contains planning assumptions for each program year. The Plan TRM will be submitted along with each Program Administrator's three-year plan. This Plan Version TRM incorporates updates from all of the most recent evaluation study results, as well as updates to baseline standards and new measures. The Plan TRM is the basis for savings in the September 19, 2012 draft that will be presented to the Council. The development and use of the TRM reflects an important success of the Program

Administrators' ongoing 2010-2012 effort. A draft 2013 Plan Version TRM was provided to the Consultants on August 8, 2012, and was also shared with LEAN.

### K. <u>Performance Incentives</u>

On January 28, 2010, the Department issued the Orders on the three-year energy efficiency plans, which included the Electric Order in dockets D.P.U. 09-116 - D.P.U. 09-120 and the Gas Order in D.P.U. 09-121 – D.P.U. 09-128. The Orders approved most aspects of the performance incentive mechanism proposed by the Program Administrators in their 2010-2012 Plans.<sup>32</sup> However, for certain aspects of the proposal regarding the allocation method of the statewide pool and performance metrics, the Department ordered the Program Administrators to work further with the Council and re-file these components with the Department for its review and approval. For 2011, the Program Administrators worked closely with the Council in order to update the allocation method in compliance with the Orders, as well as to propose updated performance metrics. As a result of this effort, a comprehensive settlement was achieved on this and other matters, which was filed on April 15, 2011, and is currently pending before the Department (See D.P.U. 10-141 – 10-150). Similarly, for 2012, the Program Administrators used the extensively reviewed 2011 method and performance incentive model as a basis for 2012 performance incentive allocations and updated performance metrics. Performance incentive proposals applicable to 2012 efforts were filed with the Department on October 28, 2011 and are also pending (See D.P.U. 11-106 through D.P.U. 11-116). For 2013-2015, the Program Administrators have retained the performance incentive model that has been effective and fully reviewed related to efforts in the initial three-year plan. In this discussion, the Program Administrators also summarize the 2013-2015 performance incentive amounts in the following manners: statewide; by component; and by Program Administrator.

### I. Summary of the Orders on Performance Incentives in the Initial Three-Year Plan.

In the <u>Electric Order</u> and the <u>Gas Order</u>, the Department noted its support of the following elements of the proposed incentive design:

- 1. The proposed statewide incentive pool.
  - a. The electric statewide incentive pool goals equal \$22 million in 2011 and \$25.5 million in 2012, assuming that goals on a statewide basis are equal to the goals established by the Council. <u>Electric Order</u> at 93. The actual incentive pool can be adjusted up or down according to actual goals. <u>Id.</u> at 111. The Department approved the statewide goals. <u>Id.</u> at 112.
  - b. The gas statewide incentive pool goals equal \$4.5 million in 2011 and \$5.5 million in 2012, assuming that goals on a statewide basis are equal to the goals established by the Council. The actual incentive pool can be adjusted up or down according to actual goals. <u>Gas Order</u> at 100. The Department approved the statewide goals. <u>Id.</u> at 101.

<sup>&</sup>lt;sup>32</sup>See <u>Electric Order</u>, at 93-125, 165, and 168-169; <u>Gas Order</u> at 79-115, 168-169, and 172-173.

- 2. The structure of the proposed incentive mechanism including three components: the Savings Mechanism (focusing on the dollar value of benefits); the Value Mechanism (focusing on the dollar value of net benefits); and Other Performance Metrics.
  - a. The three-pronged structure of the incentive mechanism was approved in the <u>Electric Order</u> at 113, 124 and the <u>Gas Order</u> at 101-102, 114. The Department noted that similar mechanisms have been approved in the past.
- 3. Common payout amounts under both the Savings and Value Mechanisms.
  - a. The approval for common payout rates in the <u>Electric Order</u> is found on pages 113-114 with reference to Table D at 96.
  - b. The approval for common payout rates in the <u>Gas Order</u> is found on pages 102-103 with reference to Table C at 83.
- 4. The proposed allocation of the statewide incentive pool to each Program Administrator (excluding Cape Light Compact ("CLC")) for 2010 but not for 2011 or 2012.
  - a. The allocation of the statewide electric incentive pool to each Program Administrator was based on that Program Administrator's contribution to the statewide savings goals as expressed in MWh. However, the allocation for each of the three components was not consistent among the Program Administrators; the savings component amount was allocated on the basis of the dollar value of savings, the value component amount was allocated on the basis of the dollar value of net benefits, and the performance metrics component was derived to total the overall allocation method based on savings goals. Although the Department approved the allocation of the components for 2010, the Program Administrators were directed to revise the allocation method for 2011 and 2012 so that, to the extent possible, the revised allocation method would result in (1) uniform statewide payout rates for the savings and value components, and (2) an allocation of incentive dollars across the three components for each Program Administrator that, on a percentage basis, approximates the statewide allocation across the three components, as endorsed by the Council and approved by the Department. See Electric Order at 114-116.
  - b. The allocation of the statewide gas incentive pool to each Program Administrator was based on a similar methodology. This methodology produced some anomalous results for certain Program Administrators that required special adjustments. Similar to the electric side, the Department approved the gas Program Administrators' component allocation for 2010 and the Program Administrators were ordered to revise the allocation methodology in 2011 and 2012. See Gas Order at 103-105.
  - c. A revised allocation methodology was proposed in the 2011 mid-term modification filings settlement proposal. The revised methodology was created following extensive discussions with the Council, and addresses the concerns of the Department, as noted in the Orders.
- 5. Specific limitations on how EM&V results would be used to determine performance for both the electric and gas Program Administrators. <u>Electric Order</u> at 124; <u>Gas Order</u> at 114.

However, the Department did not accept: (1) the proposed allocation method for 2011 and 2012 as mentioned above; or (2) the proposed performance metrics for 2010, stating that it did not accept an EM&V "Omnibus Metric", and directed the Program Administrators to include a financing and funding metric.<sup>33</sup> The Department further ordered that a cap on the earned incentive mechanism apply both in total and by component. The cap by component and overall has been set at 125% of Design level performance.<sup>34</sup>

#### **II.** Allocation Proposal for 2013 – 2015

The Program Administrators propose the following allocation method for 2013-2015, based directly on the method set forth in each Program Administrator's 2011 and 2012 mid-term modification. Similar to the 2011 and 2012 allocation methodology, in 2013-2015, the statewide incentives for the savings component of the incentive pool are allocated on the basis of the dollar value of benefits using common payout rates as approved by the Department. The statewide incentives for the value component of the incentive pool are allocated on the basis of the dollar value of net benefits using common payout rates as approved by the Department. The statewide incentives for the performance metric component of the incentive pool are allocated on the basis of the dollar value of net benefits using common payout rates as approved by the Department. The statewide incentives for the performance metric component of the incentive pool are allocated on the basis of the dollar value of net benefits. The total incentive is the sum of the three components. This methodology was followed for allocating the incentive dollars among Program Administrators, as well as to each sector and to each program.

Notwithstanding the forgoing and subsequent text, the inclusion of performance metrics in this Plan is still under review. The PAs will determine whether to retain performance metrics in 2013-2015 after reviewing data, consulting with various stakeholders, and considering the positions of such stakeholders, including the Department and the Council. If performance metrics were eliminated, the incentive pool would be re-allocated between the remaining components. Performance metrics have been included in this Section pending any further decisions, but the PAs emphasize that the elimination of performance metrics is still under consideration.

This proposed allocation model results in a similar distribution of each Program Administrator's incentives among the three components. The proposed payout rates for 2013-2015 remain constant for all Program Administrators<sup>36</sup> and for each year in the Plan.

<sup>&</sup>lt;sup>33</sup> In response to the <u>Electric Order</u> and the <u>Gas Order</u>, the Program Administrators filed a revised performance metric proposal on March 12, 2010. The Department subsequently approved the revised performance metrics on August 10, 2010 with the exception of the Deeper Savings metric. On September 14, 2010 the Program Administrators filed a compliance filing in regard to changing the baseline year of that metric.

<sup>&</sup>lt;sup>34</sup> The Program Administrator proposals had thresholds for the savings and value incentive mechanisms of 75% of design or target level performance.

<sup>&</sup>lt;sup>35</sup> Once approved, these target amounts are to remain constant regardless of the actual net benefits achieved. In other words the performance metric target doesn't change once the program year has started. This allows for certainty in planning and forecasting for the Program Administrators as they are aware of the value of the metrics and the work involved.

<sup>&</sup>lt;sup>36</sup> Except CLC, who does not participate in performance incentives.

Distribution of Performance Incentive for Electric PAs in 2013 – 2015:

Percent of Total	Incentive			
State	Residential	Low Income	C&I	Total
Savings	12.7%	2.4%	36.9%	52.0%
Value	7.8%	1.1%	26.1%	35.0%
Metrics	4.7%	<u>3.6%</u>	<u>4.7%</u>	<u>13.0%</u>
Total	25.2%	7.2%	67.6%	100.0%
National Grid	Residential	Low Income	C&I	Total
Savings	12.2%	2.5%	37.3%	52.0%
Value	7.1%	1.2%	26.7%	35.0%
Metrics	4.7%	<u>3.6%</u>	<u>4.7%</u>	<u>13.0%</u>
Total	24.0%	7.3%	68.7%	100.0%
NU	Residential	Low Income	C&I	Total
Savings	13.1%	2.4%	36.5%	52.0%
Value	8.4%	1.1%	25.5%	35.0%
Metrics	4.7%	3.6%	4.7%	<u>13.0%</u>
Total	26.2%	7.1%	66.7%	100.0%
Unitil	Residential	Low Income	C&I	Total
Savings	13.4%	4.0%	34.4%	51.8%
Value	8.8%	2.0%	24.3%	35.1%
Metrics	4.7%	<u>3.7%</u>	4.7%	<u>13.1%</u>
Total	26.9%	9.7%	63.4%	100.0%

# Distribution of Performance Incentive for Gas PAs in 2013 – 2015:

Percent of Total	Incentive			
State	Residential	Low Income	C&I	Total
Savings	24.1%	8.0%	22.99	
Value	10.3%			
Metrics	5.4%			
Total	39.8%			
National Grid	Residential	Low Income	C&I	Total
Savings	24.2%	9.0%	21.79	% 54.9%
Value	8.0%	4.4%	17.69	% 30.1%
Metrics	5.4%	4.2%	5.49	<u>// 15.0%</u>
Total	37.7%	17.6%	44.79	% 100.0%
NSTAR	Residential	Low Income	C&I	Total
Savings	20.7%	6.8%	29.3%	% 56.9%
Value	10.4%	2.7%	15.79	% 28.7%
Metrics	5.2%	4.0%	5.29	<u>// 14.4%</u>
Total	36.3%	13.5%	50.29	% 100.0%
Columbia	Residential	Low Income	C&I	Total
Savings	28.7%	6.4%	19.0%	6 54.2%
Value	16.7%	2.1%	11.89	% 30.6%
Metrics	<u>5.5%</u>	4.3%	<u>5.5</u> %	<u>6 15.3%</u>
Total	50.9%	12.8%	36.39	% 100.0%
Unitil	Residential	Low Income	C&I	Total
Savings	11.4%	11.5%	23.5%	% 46.4%
Value	7.7%	6.7%	21.39	% 35.8%
Metrics	<u>6.4%</u>	5.0%	<u>6.49</u>	<u>// 17.9%</u>
Total	25.6%	23.2%	51.29	% 100.0%
Berkshire	Residential	Low Income	C&I	Total
Savings	23.7%	7.4%	20.49	6 51.5%
Value	10.3%	4.4%	17.79	% 32.3%
Metrics	<u>5.8%</u>	4.5%	<u>5.89</u>	<u>// 16.2%</u>
Total	39.8%	16.3%	43.9%	% 100.0%
NEG NA &FR	Residential	Low Income	C&I	Total
Savings	26.0%	8.5%	19.0%	
Value	14.4%			
Metrics	5.6%	4.3%	5.6%	<u>4 15.5%</u>
Total	46.0%	16.5%	37.6%	% 100.0%

#### III. 2013 - 2015 Performance Metrics

The Program Administrators continue to include performance metrics as a component of the incentive mechanism based on a desire by at least some members of the EEAC to retain metrics. The Program Administrators plan to work collaboratively with the Council to seek to reach an agreement about performance metrics, including whether to include any metrics component, and, if so, what metrics are appropriate. The Program Administrators anticipate arriving at a final position regarding performance metrics in advance of filing the next three-year plan with the Department in October 2012.

If the Department does not approve performance metrics as a component of the incentive mechanism, then the Program Administrators will reallocate the incentive dollars for performance metrics to the Savings and Value mechanisms. Disapproval of a specific performance metric by the Department will not result in a reduction in the statewide incentive pool.

#### IV. Statewide Incentive Pool for 2013-2015

Statewide, the design level incentive is proportional to the statewide incentive pool supported by the Council in Council resolutions that were approved on October 6, 2009 for electric and on October 13, 2009 for gas. In this case, the incentive pool at the Design level of performance is equal to the sum of the annual statewide savings goal in 2013 - 2015 divided by the sum of the annual statewide savings targets supported by the Council for 2010 - 2012 which is then multiplied by the Design level performance incentive pool supported by the Council in the referenced resolutions. The derivation of the Design level incentive pool follows:

	Electric	Gas
1. Proposed statewide annual savings goal in 2013 -		
2015 excluding CLC (GWh or Therms)	3,540	69,694,769
2. Council recommended statewide savings goal in		
2010 - 2012 (GWh or Therms)	2,649	56,010,000
3. Goals in 2013 - 2015 as a percent of Council		
recommended in 2010 - 2012 (Line 1 divided by		
Line 2)	134%	124%
4. Council endorsed incentive pool in 2010 - 2012	\$65,000,000	\$14,000,000
5. Derived Design level statewide incentive pool in		
2013 - 2015 (Line 3 x Line 4)	\$86,865,896	\$17,420,581

#### IV. Summary of 2013-2015 Incentives

The models set forth as Appendix J provide calculations of the 2013-2015 incentives based on the three-year Plan proposals of each of the Program Administrators for electric and gas, respectively. For the electric Program Administrators this is a 17 page exhibit and for the gas Program Administrators this is an 18 page exhibit. The calculations are described briefly below. Additionally, a summary of the 2013-2015 incentives is provided below.

#### A. Calculation Exhibits

Appendix J.1 provides the derivation of the 2013-2015 electric incentives at the Design level of performance. Similarly, Appendix J.2 provides the derivation of the 2013-2015 gas incentives at the Design level of performance.

Pages 1 and 2 of both Appendices J.1 and J.2 are input pages that summarize each Program Administrator's 2013-2015 goals, benefits and costs (excluding performance incentives). The common payout rates used to derive projected Design level incentives under the savings and value components are also noted on this page. The Program Administrators note that if avoided costs change compared to what has been used here, either as a result of orders issued by the Department in D.P.U. 11-120 or due to a study where avoided costs are updated, the common payout rates applicable under the savings and value components will need to be updated.

Page 3 derives the value of the performance metric pool. As described above in section IV of this Section III.K, the 2013-2015 statewide performance incentives are adjusted by the percentage of the actual targets to the 2010-2012 statewide targets. To determine the portion of the statewide performance incentives allocated to the savings component, the expected dollar value of benefits is multiplied by the savings payout rate. Similarly, to determine the proportion of the statewide performance incentives allocated to the value component, the expected dollar value of net benefits (excluding performance incentives as a cost) is multiplied by the value component payout rate. Statewide funding for performance metrics at the Design level of performance is derived by subtracting these two amounts from the total statewide incentive pool. The derivation of the payout rates for both the savings and value components is also shown on the third page of this attachment.

Similar to 2011 and 2012, the Program Administrators are proposing to allocate the statewide funding for performance metrics to each Program Administrator on the basis of forecasted net benefits. Through negotiations in 2011, the Program Administrators further allocated the performance metrics to each sector as follows: 36% to residential, 28% to low-income and 36% to Commercial & Industrial. These sector allocations were maintained in 2012 and in this Plan.

Pages 4 to 13 of the electric appendix and Pages 4 to 17 of the gas appendix provide the calculation of potential Design level incentives under the savings mechanism, the value mechanism, and performance metrics on a statewide basis (excluding CLC) and for each individual Program Administrator. Lines 1 through 3 determine the savings amount by multiplying the dollar value of benefits by the savings mechanism payout rate. Lines 4 through 6 determine potential Design level incentives under the value mechanism by multiplying the dollar value of net benefits by the value mechanism payout rate. Lines 7 through 9 provide the derivation of potential Design level incentives for the performance metrics by using the forecasted amount of net benefits multiplied by the factor derived on page 2. Line 10 provides the total performance incentive.

Pages 14-17 of the electric appendix and Page 18 of the gas appendix provide summary information about performance incentives by sector and by component of the incentive mechanism.

Appendices J.1 and J.2 do not show how the performance incentives are further allocated to specific programs for benefit/cost screening purposes. The program allocation assumptions are summarized below:

- The savings component amount is allocated to programs on the basis of program dollar of benefits.
- The value component amount is allocated to programs on the basis of program dollar of net benefits.
- On a preliminary basis, the sector level performance metric funds have been allocated to all programs in the sector based on net benefits. Once specific performance metrics proposals are developed, the allocation will be updated to take into account the focus of the specific metrics.
- Any programs with negative allocations (efforts with projected costs without identified projected savings) are reallocated to other programs within the sector.

#### **B.** Summary

A summary of the threshold, design, and exemplary performance incentive amounts by component of the proposed incentive mechanism for 2013-2015 is provided for each electric and gas Program Administrator, below.

#### **Electric:**

Summary of 2013 - 2015 Performance Incentives by Program Administrator

National	Grid	Threshold	Design	Exemplary
	Savings	16,127,802	21,503,735	26,879,669
	Value	10,853,011	14,470,682	18,088,352
	Metrics	4,040,911	<u>5,387,882</u>	6,734,852
	Total	31,021,724	41,362,299	51,702,874
NU		Threshold	Design	Exemplary
	Savings	17,467,148	23,289,531	29,111,913
	Value	11,757,549	15,676,732	19,595,915
	Metrics	4,356,920	<u>5,809,227</u>	7,261,534
	Total	33,581,617	44,775,490	55,969,362
			<b>_</b> .	
Unitil		Threshold	Design	Exemplary
	Savings	282,750	377,000	,
	Value	191,738	255,650	319,563
	Metrics	<u>71,593</u>	<u>95,458</u>	<u>119,322</u>
	Total	546,081	728,108	910,135

Note: Threshold = 75% of design value and exemplary = 125% of design value

Gas:

Summary of 2013 - 2	2015 Performance	Incentives by l	Program Administrator

National Grid Savings Value Metrics Total	ThresholdDesignExemplary3,838,2275,117,6366,397,0452,102,4232,803,2313,504,0391,051,2121,401,6151,752,0196,991,8629,322,48311,653,103
NSTAR Savings Value Metrics Total	ThresholdDesignExemplary1,693,4522,257,9362,822,420855,7461,140,9951,426,244427,873570,498713,1222,977,0713,969,4284,961,785
Columbia Savings Value Metrics Total	ThresholdDesignExemplary1,270,3171,693,7562,117,195716,671955,5621,194,452358,336477,781597,2262,345,3243,127,0993,908,874
Unitil Savings Value 60% Metrics 40% Total	ThresholdDesignExemplary68,83591,780114,72553,07270,76288,453 <u>26,536</u> <u>35,381</u> <u>44,226</u> 148,443197,923247,404
Berkshire Savings Value Metrics Total	ThresholdDesignExemplary182,610243,480304,350114,714152,952191,19057,35776,47695,595354,681472,908591,135
NEG NA &FR Savings Value Metrics Total	ThresholdDesignExemplary132,548176,731220,91477,004102,672128,34138,50251,33664,170248,055330,740413,425

Note: Threshold = 75% of design value and exemplary = 125% of design value

#### L. Cost Recovery

#### 1. <u>Overview</u>

The Program Administrators emphasize that cost recovery, including the recovery of a performance incentive, and, for those PAs without a Department-approved decoupling mechanism, LBR, is a critical element of this Plan. In order for the Program Administrators to pursue the aggressive goals set forth in this Plan, it is essential that the cost-recovery process provide a full and fair opportunity for the Program Administrators to be made economically whole for aggressively pursuing sales-reducing energy efficiency efforts and to earn a reasonable return on this investment based upon their performance and achievement. While Department approval of the proposed Plan should ensure cost-recovery of Plan related costs, LBR, and performance incentives, the details related to cost-recovery mechanisms will be addressed in separate proceedings and may be affected by orders to be issued by the Department in D.P.U. 11-120.

Pursuant to the GCA, the Department must approve a fully reconciling funding mechanism if, after reviewing a Program Administrator's proposed Plan, it determines that the Plan ensures that the PA has identified and shall capture all energy efficiency and demand reduction resources that are cost effective or less expensive than supply. G.L. c. 25, § 21(d)(2). As part of this determination, the Department must approve recovery of all expenditures for the Program Administrator's energy efficiency measures that are screened through the cost-effectiveness test described herein in Section III.A.3. G.L. c. 25, § 21(d)(2). In the event that program costs exceed available revenue sources, the Department must approve a fully reconciling funding mechanism to ensure that the costs for all cost-effective energy efficiency measures are recovered from customers. G.L. c. 25, § 21(b)(3). The funding sources available for electric energy efficiency programming are discussed in Section III.C. See G.L. c. 25, § 19; G.L. c. 25, § 21(b)(2)(vii) and 21(d)(2); D.P.U. 08-50-B Guidelines §§ 3.2.1 and 3.2.2.

Therefore, in reviewing a Program Administrator's proposed Plan, the Department must assure that the Program Administrator is able to implement all Plan offerings that are found to be cost-effective, even if the costs associated with providing those offerings are in excess of the established funding sources provided for in the statutorily-authorized energy efficiency charge (equal to 0.250¢ per kilowatt hour for electric Program Administrators) and through other sources. G.L. c. 25, § 19.

#### a. Mechanisms Specific to Electric Program Administrators

In this context, the electric distribution companies have each filed with the Department proposed tariffs or modifications to their respective energy efficiency charge tariffs that include an EERF factor to recover and reconcile their respective energy efficiency costs in a particular program year with the revenue it receives through: (1) the statutorily-authorized energy efficiency charge; (2) participation in the FCM; (3) proceeds from participation in cap-and-trade programs such as the RGGI; (4) for electric PAs without a Department-approved decoupling mechanism, LBR; and (5) proceeds available from other private or public funds that may be available for energy efficiency or demand resources, as appropriate. This is consistent with the Legislature's mandates established in G.L. c. 25, §§ 19 and 21. In addition to costs associated

with program implementation and performance incentives, and consistent with Department directives, each electric Program Administrator's respective energy efficiency tariffs will also include, for those Program Administrators without an approved decoupling mechanism, recovery of LBR. The factor is calculated as the sum of a Program Administrator's energy efficiency costs, net of that Program Administrator's energy efficiency revenues (from sources outlined above), divided by the forecasted kilowatt-hour sales for the previous calendar year.<sup>37</sup>

The electric Program Administrators will submit new EERFs annually for calendar years 2013, 2014, and 2015 during the course of the implementation of this Three-Year Plan.<sup>38</sup>

#### b. Mechanisms Specific to Gas Program Administrators

In <u>Revenue Decoupling</u>, D.P.U. 07-50-A, at 83-84 (2008), the Department determined that allowance of LBR recovery for gas companies through the term of the initial three-year energy efficiency plans is consistent with the Department's expectation that, with limited exceptions, distribution companies will be operating under decoupling plans by year-end 2012. However, those distribution companies that are subject to Performance-Based Ratemaking or rate plans that extend past 2012, and that do not voluntarily terminate such plans before their expiration, will be allowed to recover LBR through the remainder of their existing rate plans. D.P.U. 07-50-A at 83-84. In this context, and consistent with the standard that governs the calculations for and recovery of LBR, those gas Program Administrators' respective energy efficiency tariffs will also include recovery of LBR.<sup>39</sup> For gas companies, LBR is defined as the non-gas portion of a gas utility's base rates that is lost between rate cases as a result of reduced sales cause by the implementation of demand-side management programs. <u>Boston Gas Company</u>, D.P.U. 90-17/18/55, at 139 (1990).

The costs associated with LBR, for gas Program Administrators for whom an approved revenue decoupling mechanism is not in effect, will continue to be reconciled through the energy efficiency surcharge ("EES") calculation included in each Program Administrator's local distribution adjustment clause ("LDAC"). The EES is applied to therm sales of a particular company to recover from firm ratepayers any demand side management program costs and associated expenditures. Included in that calculation is a determination of the Program Administrator's lost margins, determined by multiplying the rate category therm savings by the respective rate category recovery rate. Where applicable, the gas Program Administrators will include their LBR calculations for calendar year 2013 in their respective PA-specific Plan filings with the Department in October 2012, and will submit new LBR calculations annually for calendar years 2014 and 2015 during the course of the implementation of this three-year statewide Plan.

<sup>&</sup>lt;sup>37</sup> LBR recovery with respect to NSTAR Gas will be consistent with the terms and conditions of the Settlement Agreement among NSTAR Gas, Northeast Utilities, DOER and the Attorney General dated February 15, 2012 and filed in docket D.P.U. 10-170.

<sup>&</sup>lt;sup>38</sup> The DPU is investigating potential changes related to how the EERF is set in DPU 11-120. If changes are enacted, the PAs will comply with those directives.

<sup>&</sup>lt;sup>39</sup> The base year measurement dates for LBR (and related recovery logistics) vary by PA.

# 2. <u>Calculation of EERF<sup>40</sup></u>

The electric Program Administrators calculate their EERF estimates in the following manner; as directed in the Department's orders on the Program Administrators' 2009 energy efficiency programs (*see, e.g.*, <u>Cape Light Compact</u>, D.P.U. 08-113; <u>Fitchburg Gas & Electric Light Company</u>, D.P.U. 08-116; <u>National Grid</u>, D.P.U. 08-129; <u>NSTAR Electric Company</u>, D.P.U. 08-117; <u>Western Massachusetts Electric Company</u>, D.P.U. 08-118).

- Funds collected through the SBC, FCM, and RGGI are allocated to each customer sector in proportion to the sector's kWh consumption. However, consistent with G.L. c. 25 § 19(c), at least 10 percent of the amount expended for electric energy efficiency programs shall be spent on low-income energy efficiency efforts;
- The EERF charged to low-income customers is calculated by dividing (1) the amount of EERF revenue required to fund the low income programs, by (2) total company-wide (*i.e.*, the sum of all customer sectors) kWh sales;
- The EERF charged to residential customers is calculated as the sum of (1) the amount of EERF revenue required to fund residential programs divided by total residential kWh sales and (2) the low-income EERF, as described above; and
- The EERF charged to C&I customers is calculated as the sum of (1) the amount of EERF revenue required to fund C&I programs divided by total C&I kWh sales and (2) the low-income EERF, as described above.
  - 3. Department Proceedings in D.P.U. 11-120 (Phase II)

The Department's review of certain energy efficiency matters, including simplifying cost recovery approaches is ongoing, with the Department having put forward a straw proposal in D.P.U. 11-120 (Phase II). The final results of the Department's ongoing efforts in D.P.U. 11-120 (Phase II) may create enhancements in cost recovery approaches which would be implemented by the Program Administrators on a prospective basis. The Program Administrators note their appreciation of the effective technical sessions that had been convened and led by the Department in D.P.U. 11-120 (Phase II).

## M. <u>Mid-Term Modifications</u>

The Program Administrators continue to view the three-year planning and review process as an opportunity to anticipate and analyze a wide range of possibilities in developing the Plan. The Program Administrators, however, have also recognized that planning flexibility during the three-year term (the "Term") is critical. It is during the Term that Program Administrators monitor and evaluate the effectiveness of various programs and make determinations that certain enhancements, reallocations, or modifications may be appropriate to best achieve the Plan's

<sup>&</sup>lt;sup>40</sup> The Program Administrators note that this Plan is not establishing the details of the EERF or LBR recovery. Details of the EERF formula and amount have been determined in separate Department proceeding(s).

energy efficiency goals. Having planning flexibility allows ongoing revisions and enhancements to the Plan in order to reflect in-the-field conditions, actual achievements, technological advances and state-of-the-art techniques without unduly inhibiting Program Administrators with the need to seek advance regulatory review and approval (with accompanying administration costs and implementation delays).

While the Program Administrators welcome flexibility to make ongoing revisions and refinements, the Program Administrators also appreciate the importance of transparency and oversight. The Department has balanced these interests in formulating the governing guidelines for Plan modifications, as set forth in its Order in D.P.U. 08-50-A. Indeed, the Department expects that Program Administrators will make minor modifications as a matter of course but that significant modifications will require Department review and approval. D.P.U. 08-50-A at 61. More specifically, D.P.U. 08-50-A expressly authorizes the Program Administrators to make modifications, reallocations and enhancements to their individual plans during the term of those plans (including, without limitation, budgetary reallocations and additions or subtractions of program measures). However, any such modification, reallocation or enhancement shall be submitted to the Department (with a copy to the Council) for the Department's review and approval (with the advance opportunity for the Council to comment and work with the Program Administrators) if the contemplated modification, reallocation or enhancement meets any of the following prescribed conditions:

(1) the addition of a new program or the termination of an existing program; (2) a change in a program budget of greater than 20 percent; (3) a program modification that leads to an adjustment in savings goals that is greater than 20 percent; or (4) a program modification that leads to a change in performance incentives of greater than 20 percent.

D.P.U. 08-50-A at 64; D.P.U. 08-50-B Guidelines § 3.8.2.<sup>41</sup>

Subsequent to D.P.U. 08-50-A, the Department provided further guidance regarding the need for Department approval of proposed mid-term program modifications. Specifically, in D.P.U. 10-106, the Department addressed the implementation of the modification thresholds contained in the D.P.U. 08-50-B Guidelines, noting that "the Department implemented Guidelines § 3.8.2 with the intent that Program Administrators are required to seek Department approval for a program budget modification that is 20 percent greater than the program's <u>three-year</u> budget." D.P.U. 10-106, at 6-9, emphasis added.

As the Department expressly recognizes, it was the intent of the Legislature to establish a three-year cycle for budgeting, planning, and regulatory review of energy efficiency programs. *Id.* As such, the Program Administrators propose to apply the D.P.U. 08-50-B Guidelines, as clarified by the Department in D.P.U. 10-106, *supra*, to program modifications that lead to savings adjustments during the three-year term of the Plan. This will allow Program Administrators continued flexibility to make adjustments to programs that are necessary to

<sup>&</sup>lt;sup>41</sup> While D.P.U. 08-50-B Guideline § 3.8.1 contemplates the requests for plan modifications to accompany a Program Administrators' annual report filing, the Program Administrators, during the 2010-2012 Term, have filed modification requests through a separate subsequent filing.

promote innovation and efficiency without being unduly burdened by the administrative process. Indeed, retaining the flexibility to make changes and reallocations within the 20 percent bandwidth over the three-year term of the Plan is critical. Having flexibility with budgets without having the same flexibility for program modifications over the three-years of the Plan is counterproductive. Requiring annual review for program modifications will come at a substantial administrative cost and could have the unfortunate effect of inhibiting valuable innovation. The Program Administrators propose that the interpretation of the D.P.U. 08-50-B Guidelines, as expressed by the Department in D.P.U. 10-106, should be broadly construed to apply to both budget and program modifications that adjust savings goals. Such an application will ensure regulatory oversight but permit the Program Administrators to remain agile and responsive in implementing state-of-the-art energy efficiency programs for the benefit of customers during the three-year term of the Plan.<sup>42</sup>

The Program Administrators are pleased that the Department recently initiated an investigation in D.P.U. 11-120 to consider specific revisions to the D.P.U. 08-50-B Guidelines addressing the mid-term modification process. In D.P.U. 11-120 (Phase II), the Department presents a straw proposal pursuant to which a Program Administrator seeking to make a significant modification to its three-year plan must obtain Council approval and submit an informational only filing to the Department. After Council approval, the Program Administrator may implement the modification. Under the Department's straw proposal, however, two proposed modifications would still require Department approval: the addition of a new program during the three-year term and the increase in a sector budget greater than 2%. It is the goal of the Program Administrators to balance the need for flexibility with respect to program implementation, budgeting and savings over the three-year term of the Plan with the need for regulatory review of modifications. The Program Administrators are encouraged that through this stakeholder process adjustments to the mid-term modification process will result to better accomplish this balance. The Program Administrators anticipate utilizing any enhanced MTM process that is ultimately developed in D.P.U. 11-120 (Phase II) on a prospective basis.

#### N. <u>Database Issues</u>

The Council has identified defining and encouraging better data analytics and access as a priority. <u>See</u> Council Resolution Concerning its Priorities for 2012 (February 14, 2012); Council Resolution Concerning its Priorities for 2012 (July 23, 2012). The Council has identified defining and encouraging better data analytics and access as a priority. One of the Council's action plan items is "Enablement for statewide data management and statewide data reporting in a consistent and timely manner." With respect to statewide data management and analytics priorities, the Program Administrators will continue to collaborate with the Council to explore and develop options that are timely, appropriate and efficient for all users. As discussed below, there are ongoing discussions on database issues with the DOER and other interested parties.

<sup>&</sup>lt;sup>42</sup> The Program Administrators note that, in adopting the appropriate flexibility provided by the Department in D.P.U. 10-106, they are not proposing that such flexibility apply to any of the mandatory low-income program funding levels established in G.L. c. 25, § 19(c). Any modification of such levels would only be undertaken with advance approval from the Department after an opportunity for Council participation and after discussions with LEAN.

The PAs look forward to continuing to work with DOER and other interested parties on these challenging issues.

Moreover, it is important to understand and acknowledge that presently there are several ongoing key data activities. First, the PAs are currently reporting statewide data in a consistent and timely manner (see Appendix K at 2-3). Over the course of the initial three-year plan (2010-2012), the PAs have provided, ten quarterly reports (through the second quarter of 2012) with statewide (or "rolled up") data and data from individual PAs,<sup>43</sup> seven monthly "data dashboards" which provide key snapshots of core metrics in a timely basis,<sup>44</sup> and detailed annual reports filed by each PA for 2010 and 2011. In general, each PA's Annual Report contains over 20 tables and is over 600 pages, with detailed EM&V attachments. The PAs have also provided numerous statewide/rolled up D.P.U. 08-50 data tables, which provide information on both an individual PA and statewide basis. The D.P.U. 08-50 tables contain numerous separate tabs, each developed through a public process and designed to provide detailed information on all key aspects of energy efficiency program delivery by the PAs. All information and data as noted above is filed with the Council and Department, is publicly available and benefits customers, regulators, researchers, academics and other entities interested in seeking to understand and emulate Massachusetts' success in energy efficiency.

Further, DOER currently maintains the PARIS statewide database. In addition to the data reporting noted above, each PA provides extensive information for inclusion in the PARIS database. The PAs devoted substantial time and resources working cooperatively with DOER in populating and maintaining the PARIS database throughout the initial three-year plan term and will continue to do so. In particular, the PAs provide program, end use and measure level detail, annual and lifetime savings, budgets and benefits for annual plans and annual reports each year. There are nevertheless limitations to DOER's use of the current PARIS system.

Additionally, with this Plan filing, the PAs are also providing additional summary tables in a user-friendly format that provide key data on a statewide and PA-specific basis for 2013-2015, including savings, costs, and BCR information.

With respect to the possibility of establishing a uniform tracking system for energy efficiency data, the Department has encouraged the parties to determine if it is practicable to establish a uniform system that is efficient, reliable, and useful to all parties. <u>Massachusetts Electric Company</u>, D.P.U. 10-98, at 16 (2011); <u>Western Massachusetts Electric Company</u>, D.P.U. 10-90, at 21 (2011); <u>Fitchburg Gas and Electric Light Company</u>, d/b/a Unitil, D.P.U. 10-89 at 17 (2011). The PAs have worked collaboratively and proactively with DOER to address its database concerns, both before and since the Department's Orders. The PAs remain committed

<sup>&</sup>lt;sup>43</sup> The quarterly reports contain a narrative summary of activities undertaken by the Program Administrators in the relevant quarter ("qualitative report"), along with quantitative quarterly report information attached to the report as Attachment A (pertaining to electric Program Administrators) and Attachment B (pertaining to gas Program Administrators). For 2012, the filing of the qualitative and quantitative reports was consolidated. Prior to 2012, these reports were filed in separate months.

<sup>&</sup>lt;sup>44</sup> The data dashboards are filed in months when there is no quarterly report due.

to working with DOER to develop an enhanced database that is efficient, reliable, and useful.<sup>45</sup> Some of the relevant dates and forums include:

DATE	FORUM	ISSUES			
November 8,	Database	PAs attended a database symposium at the request of DOER,			
2011	Symposium	along with many other stakeholders, which focused on the type			
	convened by	of data stakeholders would like to get from PAs. The PAs			
	DOER	discussed the type of information that is available, including			
		PARIS and D.P.U. 08-50 tables, and constraints with regard to			
		providing certain information.			
November 28,	DPU 10-98,	DPU stated that it "encourages the parties to develop a uniform			
2011	DPU 10-90,	energy efficiency program data tracking system that is			
	DPU 10-89	efficient, reliable, and useful to all parties, to the extent			
	(2011)	practicable."			
January 5,	DOER/PA	DOER explained its proposal for a new statewide database			
2012	meeting	("PARIS 2.0"), which was not intended to build off the current			
	_	PARIS database.			
January 31,	PA Feedback	PAs provided a response to DOER's proposal (see Appendix K			
2012		at 8-13). Among other issues, the PAs emphasized the need to			
		clearly identify the data that is sought (and the reasons why			
		that data is sought). The PAs stated that any approach should			
		leverage the deep wealth of data already tracked and available;			
		be mindful of cost, privacy issues, and individual PA tracking			
		systems (in which the PAs have made significant financial			
		investments); and identify a means of funding such a project.			
February 27,	Executive	At an executive committee meeting of the Council, DOER			
2012	Committee	clarified that it is not necessarily committed to PARIS 2.0 and			
	Meeting	is instead looking for the PAs to consider other paths forward.			
April 3, 2012	DOER/PA	Small PA group met with DOER to better understand DOER's			
	meeting	purpose for a database and discuss the best approach to moving			
		forward. The meeting was productive and may lead to a			
		collaborative solution to the Commonwealth's near-and-long-			
		term data requirements.			
April 6, 2012	PA Reply	PAs describe their good faith efforts to address database issues.			
	Comments,				
	2010 Annual				
	Reports				
May 1, 2012	Executive	Discussion about database issues in which DOER states its			
	Committee	intention to host a webinar to provide information on available			
	Meeting	database platforms. The AG questioned whether the purpose			
	_	and content of the database had been clarified as those issues			
		would drive the platform that would be needed.			
May 3, 2012	PA Feedback	PAs provide a power point to DOER to clarify the problem to			

<sup>&</sup>lt;sup>45</sup> The PAs have collectively included \$500,000 of funding for a statewide database in their annual budgets for each of the next three years. <u>See</u> Section III.D and Appendix A.

		be solved and identify the next best steps with database issues (see Appendix K at 1-7).		
May 18, 2012	Executive	DOER discusses possible webinar on database issues. AG		
	Committee	offered to bring in folks from Teradata to explain data		
	Meeting	integration, data quality and data granulation but not as a pitch.		
June 22, 2012	Executive	The Council will likely convene a webinar on database matters		
	Committee	(very broad overview of what databases can effectively do) on		
	Meeting	either July 25 or July 26. [to be rescheduled]		

To develop an effective/optimal data system that is efficient, reliable, and useful to a variety of entities, all interested parties need to clearly identify (1) the data to be collected, (2) the purposes for which the data are needed, and (3) by whom the data would be used. Understanding and defining these requirements is critical to considering appropriate solutions. Failure to conduct this critical scoping exercise will unnecessarily increase costs and potentially result in the development of a database incompatible with existing PA database infrastructure and is not useful to interested parties. The PAs have made significant financial investments in their database infrastructure, the costs of which have been borne by their customers. The costs of a new database/tracking system need to be determined, discussed and optimized. The funding, function and purpose for such a database needs to be clearly identified, and all efforts should be taken to minimize costs, while ensuring quality and utility of the new system. This discussion should consider the deep wealth of data already tracked and available and must be mindful of cost, privacy issues, and differences in individual PA tracking systems. If the objectives, funding sources, cost estimates, privacy protections and necessary data have been clarified, the discussion on a uniform database could proceed to identify possible cost-effective solutions.

In sum, the PAs have compiled and shared on a timely and coordinated basis extensive energy efficiency data. The process to address additional data collection will continue to benefit from further thought and discussion. No party should minimize the level of work, resources and costs that will be entailed in this effort. The PAs remain active participants in this ongoing effort.

#### O. Effect of Investigation D.P.U. 11-120 on Three-Year Plans

As discussed in Section II.G, the Department has opened up an investigation to examine issues associated with the Program Administrators' three-year energy efficiency plans. D.P.U. 11-120, Phases I and II. Phase I is examining issues related to reasonably anticipated  $CO_2$  compliance costs and net savings. Phase II is investigating issues related to MTMs, Annual Reports, and energy efficiency surcharges ("EES"). For the reasons discussed below, the outcome of these investigations may affect the PAs' final Plan.

4. <u>Phase I</u>

# a. CO2 Compliance Costs

The Department is considering whether or not reasonably anticipated carbon compliance costs have been incorporated into the avoided costs used to value energy efficiency program savings. On August 10, 2012, the Department declined "to adopt an interim proxy value for

carbon dioxide to be used in the cost-effectiveness determination of energy efficiency programs," but stated that its investigation is ongoing and will not conclude until after Department review of the Plan is complete. <u>Energy Efficiency Guidelines</u>, D.P.U. 11-120-A, Order on Program Net Savings and Environmental Compliance Costs, at 18 (2012). The Department's ultimate assessment of this issue could lead to changes in the avoided costs that are used to assess the value of projected savings from Plan efforts. As a result, changes in the Plan may be needed to comply with the Department's ultimate direction on this issue.

#### b. Savings

The Department is considering changes to the way in which net savings are estimated. The Department recently held that, in determining net savings, the PAs must continue "retroactive" application of updated gross savings impact factors, but that updated net savings impact factors would be applied prospectively. D.P.U. 11-120-A at 15-16. The current Plan incorporates this application of evaluation study results. In addition, the Department supports alternative "approaches to determining net savings that look at effects that occur over multi-year periods and across programs" and intends to convene a working group to explore a market-based approach. D.P.U. 11-120-A at 13. The current Plan incorporates savings estimates that reflect current practice. If an alternative approach is adopted by the Department, then projected savings from Plan efforts may need to be updated.

## 5. <u>Phase II</u>

Phase II contemplates changes to reporting requirements, the criteria for an MTM filing, and the incentive mechanism. The current Plan does not factor in any of the changes currently under consideration. If the Department ultimately adopts changes in any of these areas, elements of the Plan may need to be updated.

## P. <u>All Cost-Effective Energy Efficiency and GHG Emissions Reductions</u>

## 1. <u>Summary</u>

Three year energy efficiency plans in Massachusetts are governed by the statutory framework set out in the Green Communities Act. As discussed more below, the GCA requires the PAs to acquire all cost-effective energy efficiency, with consideration of sustainability, and it is this mandate that frames the Department's regulatory review of energy efficiency plans. G.L. c. 25, §§ 19(a), 21(a), 21(b)(1), 21(b)(2).

Energy efficiency is also a key strategy within the Massachusetts Clean Energy and Climate Plan for 2020 ("CECP"). While the Program Administrators are committed to achieving GHG reductions in a manner consistent with the Commonwealth's climate plan goals, they must do so within the confines of the regulatory requirements of the GCA and other laws governing the Department's protection of electric and gas customers. For example, the Department does not allow the Program Administrators to include environmental externalities as a benefit when determining cost-effectiveness. Only reasonably anticipated compliance costs can be included in the avoided costs used to value energy savings. Even so, while the calculations are preliminary and need to be reviewed with DEP, the PAs believe that they are on track to meet or exceed the GHG reductions that are scheduled to take effect in 2020. See Table in Section III.P.3 below.

In acquiring all available energy efficiency, the PAs must implement both cost-effective and sustained efforts that take into account customer bill impacts and the CECP does not supersede or abrogate the Department's regulatory authority or the Council's role with respect to three year plans under the GCA.

# 2. <u>GCA</u>

The Green Communities Act was signed into law on July 2, 2008, and requires the Program Administrators to develop energy efficiency plans that will "provide for the acquisition of all available energy efficiency and demand reduction resources that are cost effective or less expensive than supply." G.L. c. 25, §§ 19(a), 21(a), 21(b)(1), 21(b)(2). Similarly, the GCA charges the Department with ensuring that electric and natural gas resource needs are first met through all cost-effective energy efficiency resources as a means to reduce costs to all customers. G.L. c. 25, § 21(a);<sup>46</sup> G.L. c. 25, § 21(d)(2).<sup>47</sup> The GCA specifically requires cost-effectiveness screening for energy efficiency programs. G.L. c. 25, §§ 19(c), 21(b)(3).<sup>48</sup> The GCA also specifically requires "a sustained and integrated statewide energy efficiency effort." GL c. 25, § 22(b).

Although the requirement to provide for the acquisition of all available cost-effective energy efficiency resources is not discretionary, the Department has recognized that the Green Communities Act requires sustainability of effort and affords discretion regarding the rate at which Program Administrators must acquire these resources. <u>Gas Order</u>, D.P.U. 09-121 through D.P.U. 09-128, at 71 and <u>Electric Order</u>, D.P.U. 09-116 through D.P.U. 09-120, at 85. According to the Department, the Green Communities Act states that such acquisition should be achieved through a sustained effort. <u>Id. citing</u> G.L. c. 25, § 22(b).

Determining a reasonable pace for a sustained acquisition requires the Program Administrators and the Council (in developing the Three-Year Plans) and the Department (in reviewing the Three-Year Plans) to strike an appropriate balance between several factors, including: (1) identifying the potential level of costeffective resource currently available; (2) exploring ways in which this level can be increased; (3) assessing the capability of the energy efficiency vendor and

<sup>&</sup>lt;sup>46</sup> The GCA states: "To mitigate capacity and energy costs for all customers, the [D]epartment shall ensure that...electric and natural gas resource needs shall first be met through all available energy efficiency and demand reduction resources that are cost effective or less expensive than supply." G.L. c. 25, § 21(a)(emphasis added).

<sup>&</sup>lt;sup>47</sup> Likewise, the GCA also requires the Department, in approving the PAs' three-year energy efficiency plans, to ensure that the PAs "have identified and shall capture all energy efficiency and demand reduction resources *that are cost effective or less expensive than supply.*" G. L. c. 25, § 21(d)(2) (emphasis added).

<sup>&</sup>lt;sup>48</sup> The GCA requires energy efficiency programs included in PAs' three-year plans to "be screened through cost effectiveness testing which compares the [economic] value of program benefits to the program costs to ensure that the program is designed to obtain energy savings and system benefits with value greater than the costs of the program." G.L. c. 25, 21(b)(3) (emphasis added).

contractor industry to support increased program activity; and (4) assessing the capacity of the Program Administrators to administer increases in program activity efficiently and effectively. The Department must take into consideration an additional factor: the rate and bill impacts that result from increased program activity.

Gas Order at 71-72 and Electric Order at 85-86.

## 3. <u>GWSA/CECP</u>

The Global Warming Solutions Act ("GWSA")<sup>49</sup> took effect in August 2008 and mandates certain reductions in GHG emissions in the Commonwealth. G.L. c. 21N, § 4(a).<sup>50</sup> To implement these reductions, the GWSA requires the Secretary of the Executive Office of Energy and Environmental Affairs ("EEA") to establish the CECP. G.L. c. 21N, §§ 3(b), 4(a). Pursuant to the GWSA, the Secretary of EEA established a limit on GHG emissions for the year 2020 at 25 percent below 1990 levels (CECP at ES-7; Secretary of EEA Determination of Greenhouse Gas Emission Limit for 2020 (December 28, 2010)).<sup>51</sup>

The CECP anticipates that an integrated portfolio of existing and proposed policies<sup>52</sup> will reduce carbon dioxide emissions below 1990 levels. <u>See</u> CECP at ES-5 & ES-7, Figure ES-5.<sup>53</sup> For each policy, the CECP projects estimated GHG reductions below 1990 levels (CECP at ES-6). Neither the GWSA nor the CECP imposes on industries or sectors exact numeric targets that they must achieve to contribute to the stated emissions reduction goals.

<sup>&</sup>lt;sup>49</sup> Global Warming Solutions Act of 2008, Acts of 2008, chapter 298, and as codified at G.L. c. 21N.

<sup>&</sup>lt;sup>50</sup> The GWSA requires GHG emissions reductions in the amount of: (1) ten to 25 percent from 1990 levels by 2020; and (2) at least 80 percent of 1990 levels by 2050. G.L. c. 21N, § 4(a).

<sup>&</sup>lt;sup>51</sup> This limit is based on an analysis of: (1) 1990 GHG emissions and projected 2020 business-as-usual emissions; (2) estimated GHG reductions from state and federal policies enacted since 2007; and (3) estimated GHG reductions from the implementation of additional cost-effective policies through 2020 (CECP at 88-92).

<sup>&</sup>lt;sup>52</sup> The policies include five categories: buildings, electricity supply, transportation, non-energy emissions, and cross-cutting (CECP at ES-6).

<sup>&</sup>lt;sup>53</sup> In a mid-range scenario, the CECP expects to reduce carbon dioxide emissions 27% below 1990 levels. See CECP at ES-5 & ES-7, Figure ES-5. The CECP projects that policies enacted during the Patrick Administration, including the Green Communities Act, will alone reduce GHG emissions 18% below 1990 levels. See CECP at ES-5 & ES-7, Figure ES-5.

The CECP projects that energy efficiency policy, existing as of 2010, will reduce GHG emissions approximately 7.1 percent below 1990 levels (<u>i.e.</u>, five percent from electric energy efficiency programs and 2.1 percent from gas and oil energy efficiency programs) (CECP at ES-6, 18). As one tool, the energy efficiency goal is expressed in terms of millions of metric tons of carbon dioxide emissions ("MMTCO2E") avoided for a total anticipated reduction of 6.7 MMTCO2E in 2020 (CECP at ES-6, Table ES-2, 18-19). As reflected in the preliminary table below, the PAs submit that the savings targets embodied in their energy efficiency plans for 2013 - 2015 support CECP goals related to energy efficiency.<sup>54</sup>

	2012 (2012 MTM)	2013 (Sep 19 Plan)	2014 (Sep 19 Plan)	2015 (Sep 19 Plan)	2020 (CECP Goal) <sup>55</sup>
MMTCO2E Electric	5.28	6.07	6.09	6.38	6.7
MMTCO2E Gas	1.52	1.56	1.62	1.67	6.7
MMTCO2E Combined	6.8	7.62	7.71	8.06	6.7

The PAs note that GHG calculations are complex and reflect multiple data points and input assumptions. The PAs have benefitted from discussion of CECP matters with DEP and emphasize that all calculations regarding CECP compliance are preliminary and subject to review with DEP, which has not checked these calculations. Last, and as noted above, while the

<sup>&</sup>lt;sup>54</sup> GHG reductions in this table can be found in the Master PA Summary tab of the related D.P.U. 08-50 tables, measured in short tons. The 08-50 tables are based on <u>net</u> savings. However, the PAs believe that adjusted gross savings, which have not been adjusted for free-ridership or spillover rates, better reflect actual GHG reductions and are more appropriate for CECP purposes. Savings are still being achieved even though PAs cannot claim them for GCA and energy efficiency purposes as being a result of Plan activities. The PAs report adjusted gross savings to ISO-NE for all planning and reliability purposes related to competitive wholesale energy markets.

<sup>&</sup>lt;sup>55</sup> Combined Gas/Electric Goal.

PAs are proud to be material actors in helping the Commonwealth achieve goals under the CECP, and to be proposing higher savings goals and incrementally higher savings trajectories for each of 2013, 2014 and 2015 as requested by the Council, it is important to emphasize that the CECP does not control or usurp the goal setting process under the GCA.

# Q. On The Horizon: Next Steps Between Now and October 31, 2012

The development of this Plan is an evolving and dynamic undertaking. Between today and the ultimate filing of the PAs' Plan with the Department on October 31, 2012, efforts to explore new areas and technologies will continue and the Plan will be refined and revised as additional information and data become available and as comments and suggestions are considered. For example:

- The Program Administrators expect to have greater clarity around a codes and standards initiative after ongoing studies are completed this summer and EM&V results are reviewed. <u>See</u> Sections III.F.6.e, and III.I above. The Program Administrators expect that it is likely that the October 31, 2012 version of the Plan will contain a full codes and standards proposal.
- The current version of the Plan contains an education initiative for which the PAs have budgeted, as discussed in more detail in Section III.H.3 above. However, at this time the PAs have not claimed any projected savings associated with this initiative given the lack of EM&V results for such an effort. PAs, however, are undertaking a study of savings resulting from education efforts and it is possible that the October 31, 2012 filing will contain savings projections for this effort, thereby increasing the overall portfolio savings associated with this Plan, but without accompanying budget increases.
- The efforts and collaboration of the working groups will continue, including quality control checks and comparisons among Program Administrators of the data included in this Plan and ongoing sharing of best practices.
- The PAs will continue to work with the Council, its consultants and other stakeholders, including review and follow up on appropriate recommendations coming out of the Appreciative Inquiry.

Each of these factors can result in worthwhile enhancements to this Plan before a final Plan is submitted to the Department on October 31, 2012. See Appendix L (list of key dates and events).

## R. <u>An Integrated NSTAR Electric /WMECo Three-Year Energy Efficiency Plan</u>

For the 2013-2015 term, NSTAR Electric Company ("NSTAR Electric") and Western Massachusetts Electric Company ("WMECo") (together, the "Companies") intend to submit an integrated Three-Year Plan. Given that each company's Three-Year Plan will be consistent with the Statewide Three-Year Plan currently in development, separate plans would have been substantially similar in any event. However, the Companies are confident that an integrated plan will not only fulfill each company's energy efficiency obligations, but also provide the potential for administrative and regulatory efficiencies over time, while imposing no adverse impacts on the customers of either company.

Below is a brief overview of the proposed NSTAR Electric/WMECo energy efficiency plan integrating key aspects of energy efficiency program implementation including: Savings Goals; Program/Pilot Design and Implementation; Program Budgets/Spending; Cost Effectiveness; Funding; Performance Incentives; EM&V; and MTMs.

#### 1. Savings Goals

The Settlement Agreement between NSTAR Electric, NSTAR Gas Company, WMECo and the Department of Energy Resources ("DOER") approved by the Department in D.P.U. 10-170 requires NSTAR Electric and WMECo to increase their aggregate energy efficiency savings target as of January 1, 2013 to at least 2.5% of retail sales annually through energy efficiency, so long as there is no material change in the framework for assessing the success of the program and associated incentives, or providing for program funding. <u>NSTAR/NU Merger</u>, (NSTAR/WMECo/DOER Settlement Agreement at Article 2.3). This annual commitment will remain in place until the expiration of the Base-Rate Freeze period (<u>i.e.</u>, through January 1, 2016). Accordingly, an integrated plan is consistent with these goals.

## 2. <u>Program/Pilot Design and Implementation</u>

The 2013-2015 Three-Year Plan contemplates uniform electric energy efficiency programs across Massachusetts. The PAs "will continue to explore new efforts during the 2013-2015 Plan to determine if a pilot would be a useful tool for studying a new effort. A key goal of any pilot is that pilots yield data that assist in determining if the approach explored in the pilot should be implemented on a larger, statewide scale, as a full program, or an element of a program." July Draft Statewide 2013-2015 Energy Efficiency Plan at 190. Consequently, pursuit of these goals through separate energy efficiency plans presents unnecessary administrative and regulatory burdens on the Companies that could be eliminated through an integrated plan and streamlined regulatory review.

## 3. Program Budgets/Spending

The NSTAR Electric and WMECo energy efficiency budgets are structurally identical as prior differences have been addressed over the 2010-2012 period. Accordingly, maintaining separate budgets through separate energy efficiency plans presents unnecessary administrative and regulatory burdens on the Companies that could be eliminated through an integrated budget and plan and streamlined regulatory review. Spending for each operating company for the 2013-2015 term will continue to be tracked separately in each operating company's respective accounting systems. The costs for common resources will be allocated according to planned net benefits.

Moreover, implementing common programs through a common budget may create opportunities for cost savings through reduced PP&A, integrated marketing and evaluation, while preserving proportionate spending among the service areas. With respect to low-income energy efficiency programs, the Companies will maintain their spending on such programs at a minimum of 10 percent of the integrated budget, as required by law. Operational differences in the low-income programs will be reconciled in cooperation with LEAN.

## 4. Program Cost-Effectiveness

The Companies' respective energy efficiency programs are designed to be cost-effective, as measured by the Department's Total Resource Cost test. The Companies will demonstrate that the programs will also be cost effective if integrated, and present cost effectiveness analyses under both scenarios to support this conclusion.

## 5. Funding/Cost Recovery

a. Funding

Given that the GCA makes funding sources for energy efficiency programs uniform for electric PAs, an integrated plan should not present any issues with respect to the structure and sources of program funding. First, a statewide formula exists for allocating RGGI proceeds to individual PAs. Second, forward capacity auctions from 2013-2015 have already occurred, and the proceeds from such auctions are based on the individual PA's energy efficiency assets and how they are bid into forward capacity auctions. Finally, although the carryover amounts for NSTAR Electric and WMECo differ, as noted previously, the Companies will track and allocate funds appropriately.

# b. Cost Recovery

Although the Companies' plan will integrate key aspects of energy efficiency goals outlined above, the integrated plan will not consolidate energy efficiency cost recovery tariffs. LBR recovery with respect to NSTAR Electric is governed by the terms and conditions of the Settlement Agreement among NSTAR Electric, NSTAR Gas, NSTAR, WMECo, Northeast Utilities, DOER and the Attorney General dated February 15, 2012 and filed in docket D.P.U. 10-170. Lost revenues associated with WMECo's energy efficiency programs are recovered through WMECo's decoupling mechanism.

## 6. Bill Impacts

In recognition of the fact that the acquisition of all cost-effective energy efficiency could require funding above that provided through existing funding sources (<u>i.e.</u>, the SBC, FCM, and RGGI), the GCA provides that PAs may collect additional revenue from ratepayers through a mechanism such as the EES. G.L. c. 25, § 19(a). Given that the energy efficiency cost recovery tariffs for the Companies will not be integrated, the Companies do not anticipate adverse bill impact issues arising in the context of plan integration. To the extent that plan integration results in cost savings over time, bill impacts collectively could decrease.

# 7. <u>Performance Incentives</u>

The GCA provides that the Statewide Plan shall include a proposed mechanism that provides incentives to PAs based on their success in meeting or exceeding the goals in the plan.

G.L. c. 25, § 21(b)(2). The total dollars available for incentives which would fund the statewide incentive pool will not be affected by an integrated plan, assuming no changes in savings, nor would the percentage allocation of the statewide incentive pool to the savings, value and metrics components, or the statewide payout rates, given that these incentive components are negotiated on a statewide basis. Performance incentives would be calculated based on the performance of the integrated plan, with any performance metric incentive allocated to individual operating companies according to planned net benefits.

#### 8. <u>EM&V</u>

The Department's Guidelines require each Three-Year Plan to include an evaluation plan describing how the PA will evaluate the energy efficiency programs during the course of its plan. Guidelines § 3.5. The Department's Guidelines are intended to create a collaboratively-developed (between the EEAC and the PAs), statewide EM&V strategy. The Companies will use the same EM&V strategy and apply EM&V results similarly during the 2013-2015 period. Accordingly, EM&V strategy and application will not be affected by plan integration.

#### 9. <u>MTMs</u>

In D.P.U. 08-50-A and the D.P.U. 08-50-B Guidelines, the Department directed the PAs to seek Department approval for certain specified MTMs, including adding or terminating a program, and changes in a program budget, savings goals, or performance incentives of greater than 20 percent. D.P.U. 08-50-A at 64; D.P.U. 08-50-B Guidelines at § 3.8.2.Subsequent to D.P.U. 08-50-A and B, the Department provided further guidance regarding the need for Department approval of proposed mid-term program modifications. Specifically, in <u>Cape Light Compact</u>, D.P.U. 10-106 (2011), the Department clarified that PAs are required to seek Department approval only for a program budget modification that is 20 percent greater than the program's three-year budget.

The Department is currently considering modifications to the D.P.U. 08-50 Guidelines with respect to MTM filings. <u>See</u> D.P.U. 11-120 (Phase II). Under an integrated plan, the Companies intend to apply the Department's MTM Guidelines to the integrated budgets, savings and performance incentives of the two Companies, and with respect to the addition or termination of an integrated program.